



History and Key Facts

HO Club founded on 7 July 1992

- DHORC: Derby HO Racing Club ("HO" Is The Scale = 1/64th)
- Section of Derby Leisure & Events Venue, open to all!
- · Home of world famous international Le Mans 24 Hour race.
- · Smaller scale version of Scalextric, once set up works all night!
- · Four and eight lane circuits
- Computerised timing
- Statistics for every meeting and every member since July 1992
- · Over 20 race meetings each year
- 50+ circuit designs, up to 567 feet in length
- · Eight-lane routed DHORCingham oval
- Two car categories Tyco open wheel (F1)
 - Tomy SGP, BSRT, VSR enclosed wheel (GC)

Carrera Digital Club 1st race 18 January 2022

- 1/32nd Carrera Digital DTM & GT Cars
- 12+ Evenings a year, minimum 3x15-minute races per driver per evening.
- 7 circuits, 2 Evenings per circuit
- · Full computerised timing and stats through SmartRace App

The Club Nights and Magazine Coverage

но

- Racing starts between 18:45 and 19:00 hours Finished by 21:30 hours
- · Minimum of four 3-minute qualifying races & one Final (F1 or GC) for each member
- · Championship points for all members
- · Race report, news, photos and stats included in HO Magazine

Carrera Digital

- Racing starts between 18:00 and 18:15 hours Finished by 21:30 hours
- Race report, news, photos and stats included in Carrera Magazine
- Championship points for all members
- Rules & regulations booklet covering all the DHORC rules produced each year
- · Great family atmosphere, a help-all culture

Membership Fees, Car Costs and Prizes

- Adult £30 and junior (under 16) £15 for HO & Carrera, £40/£20 combined
- Only £50 Total expenditure for two cars HO Cars, £65 for one Carrera car
- All cars and spares can be bought at club
- Adult, Masters (over 56), Junior (16 & under) Championships

Championship Trophies presented at 1st Evening of following year













Three different winners in one night! That was just the second time that has happened in the 13 Carrera Digital Evenings run to date. Always good to see Rounds shared between racers. Congratulations to **Simon Goodlp, Angus Smith** and **Steve White** for taking the wins. They share the six wins of 2023 with three, two and one respectively.

It was great to have another full grid with only one absentee and a big thank you to **Macaully Dutson, Jono Johnson** and **John Lamb** for agreeing to run in the early Group E races, otherwise we wouldn't be able to run such a full grid. Luckily the early start for all three is agreeable to them in different ways so it works for us all.

Many will be pleased to see the back of Imola, although several did admit it grew on them. Next week we Test at Paul Ricard, which looks like an interesting circuit.

Thanks to all for another entertaining evening on Tuesday. See you all next week over the border in Southern France. **Nick Sismey**





Front Cover: Tom Gray and Jag Kalyan at the Tosa Hairpin

Home of HO Le Mans	Comr	nittee.	2023
Chairman / Treasurer	Nick Sismey	M 07984 339 192	sismey80@hotmail.co.uk
Vice Chairman	Phil Rees	M 07912 378 652	dhorcman.p.r@ntlworld.com
Secretary	Laura Edwards	M 07501 217 254	laurabubbles07@hotmail.co.uk
Spares	Geoff Peach	M 07443 585 902	geoff@geoffpeach.com
Race Control	Liam Smith	M 07477 698 158	liam-smith-93@hotmail.co.uk
Race Control	Darryn Mutch	M 07954 741 677	darrynmutch@live.co.uk
Scrutineer	Dean Garbett	M 07964 854 084	garbettd@sky.com
Carrera Digital Scrutineer	Angus Smith	M 07591 813 431	angus@angussmith500.plus.com
Carrera Digital	John Lamb	M 07758 917 497	john.lamb22@ntlworld.com
Carrera Digital	Steve White	M 07859 999 480	wslotcarsteve@gmail.com

ROLLS-ROYCE SLOT CAR MAGAZINE IS PUBLISHED AND COPYRIGHT 2023 BY DHORC, AND NO PORTION MAY BE REPRODUCED OR TRANSMITTED WITHOUT WRITTEN PERMISSION, AND MAY CONTAIN ARTICLES AND GRAPHICS REPRINTED WITH THE PERMISSION OF THE ORIGINAL COPYRIGHT HOLDER, WHO RETAINS ALL RIGHTS

2023 – Derby Leisure & Events Venue HO Slot Car Club's 32nd Season - 2023

Cont	ents013
Page	Details
003	Editorial
004	Contents
005	News & Views Including 1. Acknowledgements 2. Paul Ricard Test Day 3. Carrera Catalogue '23 4. New lane change kerbing 5. DISCA/DHORC 3-hours of Sebring - Sat 18Feb23 6. Road Atlanta may bring something new!
006	2023 Calendar
008	DHORC's Official Clothing
009	Razorlite
010	Race Report – Imola GT – 07th February 2023 - Round 04
017	Race Report – Imola GT – 07th February 2023 - Round 05
023	Race Report – Imola GT – 07th February 2023 - Round 06
029	Best Results at Imola
033	Championship Tables
041	Members' Statistics








News & Views.....013

1. Acknowledgements for DHORC-CDs 37,38 & 39

Phil Rees Angus Smith John Yates Darryn Mutch Dean Garbett Lewis Blacker Dave Edwards Chris Cooper Stuart Gray Richard Booth Tom Gray Race Control & Everything Else Setting Up, Scrutineering & PA Setting Up Computer Race Control & Packing Away Race Control & Packing Away Packing Away Packing Away Packing Away Packing Away Packing Away Simon Rankin Packing Away **Steve White** Packing Away Martin Thorpe Packing Away Dan Hughes-Dowd Packing Away Laura Edwards Packing Away JJ Hughes-Dowd Packing Away Jag Kalyan Packing Away **Daniel Kalyan** Packing Away Lee Pateman Packing Away Simon Goodlip Packing Away JT Hughes-Dowd Packing Away

2. Paul Ricard Test Day 3. Carrera Catalogue '23





We are looking forward to setting up our sixth new Carrera Digital track next Tuesday, the Paul Ricard circuit in the South of France. After the lack of straights at Imola, Paul Ricard should be more like a conventional track with at least two good length straights. The new 2023 Carrera Catalogue can be downloaded from the Carrera website here <u>https://carrera-toys.com/en/catalog</u>. As usual there are some great new cars to be found. Please liaise with **Chris Cooper** who, I'm sure, will get you the best deals through Poynton's.

Calendar 2023

Ħ

herc

ŧ

Day	Date	Location	Round Round	Track
Tuesday	10-Jan	Table Tennis Room	1 (F1)	Miami (NEW)
Thu-Sun	12-15-Jan	NEC	Corporate	Autosport International Racing Car Show
Tuesday	31-Jan	Table Tennis Room	2(GC)	Interlagos 📀
Saturday	04-Feb	Lockington Village Hall	Corporate	Charity Event
Tuesday	21-Feb	Table Tennis Room	3 (F1) 4 (GC)	Cadwell Park
Tuesday	14-Mar	Table Tennis Room	5(F1) 6(GC)	Monaco
Tuesday	04-Apr	Table Tennis Room	7(F1) 8(GC)	Long Beach
Sat/Sun	22/23Apr	Donington Park	Corporate	BTCC (Provisional)
Tuesday	02-May	Table Tennis Room	9 (F1) 10 (GC)	Zandvoort
Tuesday	16-May	Table Tennis Room	11 (F1) 12 (GC)	Nashville
Sat/Sun	27/28May	Donington Park	Corporate	British GT
Tuesday	06-Jun	Table Tennis Room	13 (F1) 14 (GC)	Donington Park
Tuesday	27-Jun	Table Tennis Room	15(F1) 16(GC)	Miami
Tuesday	18-Jul	Table Tennis Room	CONTRACTOR OF TAXABLE PARTY OF TAXABLE PARTY.	Interlagos
In the local division of the local divisione			The state of the s	
Tuesday Sat/Sun	08-Aug	Table Tennis Room	19 (F1) 20 (GC) Corporate	
	12/13Aug	Donington Park	Corporate	Convoy in the Park
Sunday	20-Aug	Donington Park		Tunerfest
Sat/Sun	26/27Aug	Donington Park	Corporate	BTCC (Provisional)
Tuesday	12-Sep	Table Tennis Room	21 (F1) 22 (GC)	Monaco
Tuesday	03-Oct	Table Tennis Room	23 (F1) 24 (GC)	Long Beach
Sat/Sun	21/22Oct	Donington Park	Corporate	British GT
Tuesday	24-Oct	Table Tennis Room	25 (F1) 26 (GC)	Zandvoort
Tuesday	14-Nov	Table Tennis Room	27 (F1) 28 (GC)	Nashville
Tuesday	28-Nov	Table Tennis Room	29 (F1) 30 (GC)	Donington Park
		Carrera		Carrera
Home of HO Le Ma		DIGITAL	Home of HO Le Ma	DIGITAL
Home of HO Le Ma	Date		Home of HO Le M	Track
		A REAL PROPERTY AND ADDRESS AND	Rounds Test Night	
Day	Date	Location	Rounds	Track
Day Tuesday	Date 03-Jan	Location Table Tennis Room	Rounds Test Night	Track Imola
Day Tuesday Tuesday	Date 03-Jan 17-Jan	Location Table Tennis Room Table Tennis Room	Rounds* Test Night 1 2 3	Track Imola Imola (New)
Day Tuesday Tuesday Tuesday	Date 03-Jan 17-Jan 07-Feb	Location Table Tennis Room Table Tennis Room Table Tennis Room	Rounds Test Night 1 2 3 4 5 6	Track Imola Imola (Now) Imola
Day Tuesday Tuesday Tuesday Tuesday	Date 03-Jan 17-Jan 07-Feb 14-Feb	Location Table Tennis Room Table Tennis Room Table Tennis Room Table Tennis Room	Rounds Test Night 1 2 3 4 5 6 Test Night	Track Imola Imola (New) Imola Paul Ricard
Day Tuesday Tuesday Tuesday Tuesday Saturday Tuesday	Date 03-Jan 17-Jan 07-Feb 14-Feb 18-Feb	Location Table Tennis Room Table Tennis Room Table Tennis Room Table Tennis Room Table Tennis Room	Rounds Test Night 1 2 3 4 5 6 Test Night DiSCA/DHORC	Track Imola Imola (New) Imola Paul Ricard Sebring 3 Hours - Oxigen/Carrera GT4
Day Tuesday Tuesday Tuesday Saturday Tuesday Tuesday	Date 03-Jan 17-Jan 07-Feb 14-Feb 18-Feb 07-Mar	Location Table Tennis Room Table Tennis Room Table Tennis Room Table Tennis Room Table Tennis Room	Rounds Test Night 1 2 3 4 5 6 Test Night DiSCA/DHORC 7 8 9	Track Imola Imola (New) Imola Paul Ricard Sebring 3 Hours - Oxigen/Carrera GT4 Paul Ricard (New)
Day Tuesday Tuesday Tuesday Saturday Tuesday Tuesday	Date 03-Jan 17-Jan 07-Feb 14-Feb 18-Feb 07-Mar 28-Mar	Location Table Tennis Room Table Tennis Room Table Tennis Room Table Tennis Room Table Tennis Room Table Tennis Room	Rounds Test Night 1 2 3 4 5 6 Test Night DISCA/DHORC 7 8 9 Test Night	Track Imola Imola (New) Imola Paul Ricard Sebring 3 Hours - Oxigen/Carrera GT4 Paul Ricard (New) Road Atlanta
Day Tuesday Tuesday Tuesday Tuesday Saturday Tuesday Tuesday Tuesday Tuesday	Date 03-Jan 17-Jan 07-Feb 14-Feb 18-Feb 07-Mar 28-Mar 18-Apr	Location Table Tennis Room Table Tennis Room Table Tennis Room Table Tennis Room Table Tennis Room Table Tennis Room Table Tennis Room	Rounds* Test Night 1 2 3 4 5 6 Test Night DiSCA/DHORC 7 8 9 Test Night 10 11 12	Track Imola Imola (New) Imola Paul Ricard Sebring 3 Hours - Oxigen/Carrera GT4 Paul Ricard (New) Road Atlanta Paul Ricard
Day Tuesday Tuesday Tuesday Saturday Saturday Tuesday Tuesday Tuesday Friday	Date 03-Jan 17-Jan 07-Feb 14-Feb 18-Feb 07-Mar 28-Mar 18-Apr 09-May	Location Table Tennis Room Table Tennis Room	Rounds Test Night 1 2 3 4 5 6 Test Night DiSCA/DHORC 7 8 9 Test Night 10 11 12 13 14 15 Test Night 10 11 12 13 14 15 Test Night Night Night Night Night Night	Track Imola Imola Imola Imola Paul Ricard Sebring 3 Hours - Oxigen/Carrera GT4 Paul Ricard (New) Road Atlanta Paul Ricard Road Atlanta (New) Le Mans
Day Tuesday Tuesday Tuesday Saturday Saturday Tuesday Tuesday Tuesday Friday Saturday	Date 03-Jan 17-Jan 07-Feb 14-Feb 18-Feb 07-Mar 28-Mar 18-Apr 09-May 02-Jun 03-Jun	Location Table Tennis Room	Rounds Test Night 1 2 3 4 5 6 Test Night DiSCA/DHORC 7 8 9 Test Night 10 11 12 10 11 12 13 14 15	Track Imola Imola Imola Imola Paul Ricard Sebring 3 Hours - Oxigen/Carrera GT4 Paul Ricard (New) Road Atlanta Paul Ricard Road Atlanta (New) Le Mans Le Mans (New)
Day Tuesday Tuesday Tuesday Saturday Tuesday Tuesday Tuesday Tuesday Friday Saturday Tuesday	Date 03-Jan 17-Jan 07-Feb 14-Feb 18-Feb 07-Mar 28-Mar 18-Apr 09-May 02-Jun 03-Jun 13-Jun	Location Table Tennis Room	Rounds Test Night 1 2 3 4 5 6 Test Night DiSCA/DHORC 7 8 7 8 9 Test Night 10 11 12 13 14 15 Test Night 10 11 12 13 14 15 Test Night 16 17 18 19 20 21	Track Imola Imola Imola Imola Paul Ricard Sebring 3 Hours - Oxigen/Carrera GT4 Paul Ricard (New) Road Atlanta Paul Ricard Road Atlanta (New) Le Mans Le Mans (New) Road Atlanta
Day Tuesday Tuesday Tuesday Saturday Tuesday Tuesday Tuesday Tuesday Friday Saturday Tuesday Tuesday	Date 03-Jan 17-Jan 07-Feb 14-Feb 18-Feb 07-Mar 28-Mar 18-Apr 09-May 02-Jun 03-Jun 13-Jun 20-Jun	Location Table Tennis Room	Rounds Test Night 1 2 3 4 5 6 Test Night DiSCA/DHORC 7 8 9 Test Night 10 11 12 13 14 15 Test Night 16 17 18 19 20 21 22 23 24	Track Imola Imola Imola Imola Paul Ricard Sebring 3 Hours - Oxigen/Carrera GT4 Paul Ricard (New) Road Atlanta Paul Ricard Road Atlanta (New) Le Mans Le Mans (New) Road Atlanta Brands Hatch
Day Tuesday Tuesday Tuesday Saturday Tuesday Tuesday Tuesday Friday Saturday Tuesday Tuesday Tuesday Tuesday	Date 03-Jan 17-Jan 07-Feb 14-Feb 18-Feb 07-Mar 28-Mar 18-Apr 09-May 02-Jun 03-Jun 13-Jun 13-Jun 20-Jun 04-Jul	Location Table Tennis Room	Rounds Test Night 1 2 4 5 6 Test Night DiSCA/DHORC 7 8 9 Test Night 10 11 12 13 14 15 Test Night 10 11 12 13 14 13 14 15 Test Night 16 17 18 19 20 21 22 23 24 Test Night	Track Imola Imola Imola Imola Paul Ricard Sebring 3 Hours - Oxigen/Carrera GT4 Paul Ricard (New) Road Atlanta Paul Ricard Road Atlanta (New) Le Mans Le Mans (New) Road Atlanta
Day Tuesday Tuesday Tuesday Saturday Tuesday Tuesday Tuesday Friday Saturday Tuesday Tuesday Tuesday Tuesday Tuesday	Date 03-Jan 17-Jan 07-Feb 14-Feb 18-Feb 07-Mar 28-Mar 18-Apr 09-May 02-Jun 03-Jun 13-Jun 20-Jun 04-Jul 01-Aug	Location Table Tennis Room	Rounds Test Night 1 2 3 4 5 6 Test Night DiSCA/DHORC 7 8 9 Test Night 10 11 12 13 14 15 Test Night 10 11 12 13 14 15 Test Night 16 17 18 19 20 21 22 23 24 Test Night 25 26 27	Track Imola Imola (New) Imola Paul Ricard Sebring 3 Hours - Oxigen/Carrera GT4 Paul Ricard Road Atlanta Paul Ricard Road Atlanta (New) Le Mans Le Mans (New) Road Atlanta Brands Hatch Brands Hatch
Day Tuesday Tuesday Tuesday Saturday Tuesday Tuesday Tuesday Friday Saturday Tuesday Tuesday Tuesday Tuesday Tuesday	Date 03-Jan 17-Jan 07-Feb 14-Feb 18-Feb 07-Mar 28-Mar 18-Apr 09-May 02-Jun 03-Jun 13-Jun 13-Jun 20-Jun 04-Jul 01-Aug 19-Sep	Location Table Tennis Room	Rounds Test Night 1 2 3 4 5 6 Test Night 0 0 DISCA/DHORC 7 8 9 Test Night 10 11 12 13 14 15 13 Test Night 16 17 18 19 20 21 22 23 24 Test Night 25 26 27 28 29 30/31 31 30/31 30/31 30/31	Track Imola Imola Imola Imola Imola Paul Ricard Sebring 3 Hours - Oxigen/Carrera GT4 Paul Ricard (New) Road Atlanta Paul Ricard Road Atlanta (New) Le Mans Le Mans Le Mans (New) Road Atlanta Brands Hatch Brands Hatch Sakhir
Day Tuesday Tuesday Tuesday Saturday Tuesday Tuesday Tuesday Friday Saturday Tuesday Tuesday Tuesday Tuesday Tuesday Tuesday	Date 03-Jan 17-Jan 07-Feb 14-Feb 18-Feb 07-Mar 28-Mar 18-Apr 09-May 02-Jun 03-Jun 13-Jun 13-Jun 20-Jun 04-Jul 01-Aug 19-Sep 10-Oct	Location Table Tennis Room	Rounds Test Night 1 2 3 4 5 6 Test Night DiSCA/DHORC 7 8 9 Test Night DiSCA/DHORC 7 8 9 Test Night 10 11 12 13 14 15 Test Night 16 17 18 19 20 21 22 23 24 Test Night 25 26 27 28 29 30/31 33 34 35	Track Imola Imola (New) Imola Imola Paul Ricard Sebring 3 Hours - Oxigen/Carrera GT4 Paul Ricard (New) Road Atlanta Paul Ricard Road Atlanta (New) Le Mans Le Mans (New) Road Atlanta Brands Hatch Brands Hatch (New) Sakhir
Day Tuesday Tuesday Tuesday Saturday Tuesday Tuesday Tuesday Friday Saturday Tuesday Tuesday Tuesday Tuesday Tuesday Tuesday Tuesday	Date 03-Jan 17-Jan 07-Feb 14-Feb 18-Feb 07-Mar 28-Mar 18-Apr 09-May 02-Jun 03-Jun 13-Jun 13-Jun 20-Jun 04-Jul 01-Aug 19-Sep 10-Oct 07-Nov	Location Table Tennis Room	Rounds Test Night 1 2 3 4 5 6 Test Night DiSCA/DHORC 7 8 9 Test Night DiSCA/DHORC 7 8 9 Test Night 10 11 12 13 14 15 Test Night 16 17 18 19 20 21 22 23 24 Test Night 16 17 18 19 20 21 22 23 24 Test Night 25 26 27 28 29 30/31 33 34 35 35 36 37/38 39 40 41	Track Imola Imola (Now) Imola Imola Paul Ricard Sebring 3 Hours - Oxigen/Carrera GT4 Paul Ricard (Now) Road Atlanta Paul Ricard Road Atlanta (New) Le Mans Le Mans (New) Road Atlanta Brands Hatch Brands Hatch Sakhir Sakhir Daytona Sports Car Course
Day Tuesday Tuesday Tuesday Saturday Tuesday Tuesday Tuesday Tuesday Tuesday Tuesday Tuesday Tuesday Tuesday Tuesday Tuesday Tuesday Tuesday Saturday	Date 03-Jan 17-Jan 07-Feb 14-Feb 18-Feb 07-Mar 28-Mar 18-Apr 09-May 02-Jun 03-Jun 13-Jun 13-Jun 20-Jun 04-Jul 01-Aug 19-Sep 10-Oct 07-Nov 25-Nov	Location Table Tennis Room	Rounds* Test Night 1 2 3 4 5 6 Test Night DiSCA/DHORC 7 8 9 Test Night 10 11 12 13 14 15 Test Night 10 11 12 13 14 15 Test Night 16 17 18 19 20 21 22 23 24 Test Night 16 17 18 19 20 21 25 26 27 28 29 30/31 33 34 35 35 36 37/38 39 40 41 DISCA/DHORC 24 25 26 27 28 29 30/31 33 34 35 35 35 36 37/38 39 40 41 DISCA/DHORC 35 35 36 37/38 39 40 41 36 37	Track Imola Imola (New) Imola Imola Imola Paul Ricard Sebring 3 Hours - Oxigen/Carrera GT4 Paul Ricard (New) Road Atlanta Paul Ricard Road Atlanta (New) Le Mans (New) Road Atlanta Brands Hatch Brands Hatch (New) Brands Hatch Sakhir Sakhir Daytona Sports Car Course Fuji 6 Hours - Oxigen/Carrera WEC
Day Tuesday Tuesday Tuesday Saturday Tuesday Tuesday Tuesday Friday Saturday Tuesday Tuesday Tuesday Tuesday Tuesday Tuesday Tuesday	Date 03-Jan 17-Jan 07-Feb 14-Feb 18-Feb 07-Mar 28-Mar 18-Apr 09-May 02-Jun 03-Jun 13-Jun 13-Jun 20-Jun 04-Jul 01-Aug 19-Sep 10-Oct 07-Nov	Location Table Tennis Room	Rounds Test Night 1 2 3 4 5 6 Test Night DiSCA/DHORC 7 8 9 Test Night DiSCA/DHORC 7 8 9 Test Night 10 11 12 13 14 15 Test Night 16 17 18 19 20 21 22 23 24 Test Night 16 17 18 19 20 21 22 23 24 Test Night 25 26 27 28 29 30/31 33 34 35 35 36 37/38 39 40 41	Track Imola Imola (Now) Imola Imola Paul Ricard Sebring 3 Hours - Oxigen/Carrera GT4 Paul Ricard (Now) Road Atlanta Paul Ricard Road Atlanta (New) Le Mans Le Mans (New) Road Atlanta Brands Hatch Brands Hatch Sakhir Sakhir Daytona Sports Car Course

Note: 75% of HO Rounds count towards DHORC Championship which equals 23

Note: 75% of Digital Rounds count towards Carrera Championship which equals 32

4. New lane change kerbing

Phil Rees has started to produce yellow and black kerbing to distinguish between the lane changers and the normal Carrera track. Looking good Phil, thank you!



5. DiSCA/DHORC 3-hours of Sebring – Sat 18Feb23

If you get chance please pop in to see the DiSCA Oxigen Sebring 3-hour race in the Table Tennis Room on Sat 18Feb23.

The approximate schedule is as follows:

- 09:00 Doors open / Free Practice.
- 10:20 Handout parts are issued
- 10:30 Qualifying Race 1: 5m + 20 m
- 11:00 Qualifying Race 2: 5m + 20m
- 11:30 Track Closed. Technical Inspection / Lunch 12:30 Warmup
- 12:35 Green Flag 15:35 Chequered Flag

Set up is from 15:15 hours on Friday.



We may have something new when we run the Road Atlanta track for the first time at the March Test! The track is renowned for its undulations. Phil has come up with an idea using the bridge sections (right) to possibly introduce some undulations to our track!



1:32 digital slot c

3 hours - DiSCA GT4







HARDEN CREEK

Home of HO Le Mans ⁶

Please contact Nick Sismey





Race Report

Round 04 Imola Contraction 07th February 2023

					Imola (Italy)		
	Accession in the second				Previous Results		
ome of HO Le Mans	NG/724 C				1st	2nd	3rd
HORC-CL	34	17-Jan	2023	117'6"	A Smith	S Goodlip	D Garbett
				A Design of the second s	S Goodlip	D Garbett/A	And Mark
HORC-CL		CHICA COLLEGICATION COLLEGICATION			S Goodlip	D Garbett	M Thorpe
HORC-CL		a school is should be addressed		the second second second second	A Smith	D Garbett	S Goodlip
HORC-CL		Course and the second second		Contraction of the second	S Goodlip	G Peach	A Smith
HORC-CL	D 39 (07-Feb	2023	117'6"	S White	D Garbett	S Goodlip/A Smith
	Circui	t Recor	ds			Lap Length	117' 6"
Quali	fying	/ Fast	est L	ap			
	A Sm	ith	17	Jan23		_	12 00
GT		8.630) secs		=IMBLA=		R1 60° Hairpin
		9.257	7 mph		117'6"		C R1 30" & 60" O
Rac	e Lap	os (15	Mins)	Carrera DIGITAL	00	R2 30*
GT	S Go	odlip	17	Jan23	o ha	Power	
GI		83.6	Laps		0	💍 Split Ti	
Even	ning C	Group	Point	s			ę o
GT	P Ree			Jan23			
		29 P	oints				
		29 P		aı	rera D	IGITAL	
		29 P				IGITAL	



Angus Smith scrutineering and adding Phil Rees' new Group stickers to Thomas and Stuart Gray's cars before going on to win Round 4



Macaully Dutson, Jono and John Lamb ran in Group E, running all three of their 15 minute races between 17:00 and 18:00 hours

Angus begins evening with second win of year

Angus Smith continues to add to his record tally of career wins, taking his 18th in Round 4 on Tuesday night, his second at the tricky Imola track. However to win sometimes you have to be lucky. In this case a misfortune to **Simon Goodlip** enabled Angus to take the win in the dying moments of the race. Simon had pitted for a splash and dash and inadvertently hit the entry barrier too hard catapulting his Audi off the tables and onto the floor. With little room to retrieve the recalcitrant car, both Angus and **Dean Garbett** passed Simon before he could get back on track! Just 1.1 laps covered the three! As a consolation Simon did take his third fastest lap, going second in the all-time charts.

Phil Rees again took the maximum 11 Group points by winning the B from sixth on the Group's grid. He remains the only racer to score maximum points and has now done it twice! He was 0.5 laps off a podium place and 0.2 laps ahead of **Nick Sismey**. **Geoff Peach** started the evening with his second career Pole, adding to his first back on 25Oct22. He finished Round 4 some 0.9 laps behind Nick and 0.5 laps ahead of **Martin Thorpe**, who was second in the B.







Group D takes to the track, with (RtoL) JJ Hughes-Dowd, Stuart Gray, Daniel Kalyan, Simon Rankin, Dan Hughes-Dowd and JT Hughes-Dowd

Steve White made it six Group A drivers in the top eight, 1.1 laps behind friend Martin. **Richard Booth** would dominate Group C on Tuesday, taking his first of three wins in Round 4. Ninth would be his best finish of the Evening, one off his best ever finishing position! He is clearly knocking at the Group B door! To add to that he also recorded sixth on the grid, one better than his previous best at the January Evening.

Just 0.1 laps separated Chris Cooper and John Yates with Lewis Blacker making it three Group B racers within 0.4 laps of each other! The racing is getting closer and closer each week!

Tom Gray was second to his uncle Richard in the C, four places and 1.5 laps separating the two. Lee Pateman set the sixth fastest lap of the race, showing he has the speed, taking 14th, 1.1 laps behind Tom.

111	- <u> </u>	-	HOLA		Imola Carrera Dig						ital	Ra	ce 04 - 07 Feb	ruary 3	2023							
	Qualifyir	19						inal Position		Fastest Lap							Final Points				Group Points	
Pos	Competitor		MPH	Pos	Grp	Ein	Pts	Competitor	Laps	Pts	Pos	Gтр	Connellia	Time	MPH	Pts	Pes	Competitor	Pis	Pos	Competitor	IP
1	G Peach	8.911	8.965	1	A1	A1		A Smith	80.9	40	1	A2	S Goodlip	9.035	8.842	- 5	1	A Smith	- 44	1	P Rees	1
2	D Garbett	8.929	8.947	2	A3	A2	6	D Garbett	80.0	33	2	A1	A Smith	9.038	8.839	- 4	2	D'Garbett	- 34	2	T Gray	
3	S Goodlip	8.982	8.894	3	A2	A3	4	S Goodlip	79.8	29	3	A5	G Peach	9.068	8.810	- 1	2	S Goodlip	34	2	R Booth	
4	A Smith	9.001	8.875	4	B6	B1	11	P Rees	79.3	26	4	A5	S White	9.150	8.731	- 2	4	PRees	26	2	J Johnson	
5	S White	9.102	8.777	5	AG	A4	5	N Sismey	79.1	24	5	A3	D Garbett	9.215	8.669	1	5	G Peach	25	2	S Gray	
6	R Booth	9.514	8.397	6	AS	AS	2	G Peach	78.2	22	6	83	L Pateman	9.567	8.350			N Sismey	24	6	A Smith	
7	J Yates	9.563	8.354	7	82	82	5	M Thorpe	77.7	21	7	AG	N Sismey	9.746	8,197			S White	22	6	D Garbett	
8	J Kalvan	9.601	8.321		-	A6		S White	75.6	20	8	85	J Yates	9.781	8.168			M Thorpe	21	1	N Sismey	
9	P Rees	9.613	8.310	9	C2	C1	7	R Booth	75.2	19	9	81	L Blacker	9.862	8,100			R Booth	19		M Thorpe	
10	L Blacker	9.633	8.293	10	84	83	5	C Cooper	74.8	18	10	82	M Thorpe	9.936	8.040		10	C Cooper	18	8	C Cooper	Ξ,
11	M Thorpe	9.648	8.280	11	85	84	4	J Yates	74.7	17	11	86	P Rees	9.958	8.022		11	J Yates	17	8	J Lamb	
12	N Sismey	9.708	8.229	12	81	85	2	L Blacker	74.4	16	12	D2	S Gray	10.118	7.895		12	LBlacker	16		JT Hughes-Dowd	
13	C Cooper	9.749	8.194	13	C4	C2	7	T Gray	73.7	15	13	C3	J Kalyan	10.141	7.878		13	T Gray	15		JJ Hughes-Dowd	
14	L Pateman	9.762	8.183	14	83	B6		L Pateman	72.6	14	14	D1	JJ Hughes-Dowd	10.227	7.811		14	L Pateman	14	14	J Yates	
15	J Lamb	9.836	8.122	15	C1	C3	4	D Edwards	71.7	13	15	C4	T Gray	10.239	7.802		15	D Edwards	13	14	S Goodlip	
16	S Gray	9.953	8.026	16	D2	D1	7	S Gray	70.5	12	16	CZ	R Booth	10.263	7.784		16	S Gray	12	14	D Kaylan	
17	T Gray	10,103	7.907	17	E2	E1	7	J Johnson	70.2	11	17	E1	J Lamb	10.280	7.771		17	J Johnson	- 11	14	D Edwards	
18	L Edwards	10.284	7.768	18	D1	D2	5	JJ Hughes-Dowd	69.6	10	18	C1	D Edwards	10.323	7.739		18	JJ Hughes-Dowd	10	14	L Edwards	
19	S Rankin	10.286	7.767	19	C5	C4	4	L Edwards	68.8	9.	19	84	C Cooper	10.427	7.662		10	L Edwards	1	14	M Dutson	
20	D Edwards	10.349	7.719	20	E1	E2	5	J Lamb	66.3		20	D4	S Rankin	10.677	7.482		20	J Lamb	- 8	20	G Peach	
21	J Johnson	10.415	7.670	21	C3	C5	2	J Kalyan	64.8	7	21	C5	L Edwards	10.752	7.430		21	J Kalyan	7	20	L Blacker	
22	JJ Hughes-Dowd	10.421	7.666	22	D3	D3	4	D Kaylan	62.1	6	22	E2	J Johnson	10.802	7.396		22	D Kaylan	6	20	S Rankin	
23	D Kaylan	10.884	7.340	23	D6	D4	5	JT Hughes-Dowd	61.1	5.	23	D3	D Kaylan	11.074	7.214		23	JT Hughes-Dowd	5	20	J Kalyan	
24	JT Hughes-Dowd	10.892	7.334	24	D4	D5	2	S Rankin	59.9	4	24	E3	M Dutson	11.158	7.160		24	S Rankin	- 4	24	S White	
25	D Hughes-Dowd	11.717	6.818	25	E3	E3	4	M Dutson	57.6	3.	25	D6	JT Hughes-Dowd	11.369	7.027		25	M Dutson	3	24	L Pateman	
26	M Dutson	12.249	6.522	26	D5	DG	1	D Hughes-Dowd	50.9	2.	26	D5	D Hughes-Dowd	12.095	6.605		26	D Hughes Dowd	2	24	D Hughes-Dowd	

Dave Edwards won the husband/wife battle this time by 2.9 laps and four places over **Laura Edwards**, however this would be the last time he would see her for dust that evening! Between them were two Group winners. Stuart Gray took his first of three Group D wins with Jono Johnson doing the same with the early Group E. They were separated by 0.3 laps with JJ Hughes-Dowd taking 18th overall, 0.6 laps back.

Behind Laura in 20th was fellow Group E racer **John Lamb** who beat two Groups higher racer **Jag Kalyan**, in the C, by 1.5 laps. Jag had qualified in eighth, one place better than his previous best on 25Oct22. His green Audi beat son **Daniel Kalyan's** pink Audi by 2.7 laps.

JT Hughes-Dowd was a lap behind Daniel and 1.2 ahead of **Simon Rankin's** Aston Martin. **Macaully Dutson** running in his first Group E set of races, which suited him down to the ground, took 25th with **Dan Hughes-Dowd** closing out our second largest grid to date, in 26th.







More refuelling, Chris Cooper offers a sugar rush to Sophie Aisthorpe and Lewis Blacker

Race Report

Round 05Imola07th February 2023



Group C, (LtoR), Laura Edwards, Thomas, Jag Kalyan, Richard Booth and Dave Edwards with Phil at Race Control



Group B, (LtoR), Phil, John, Chris, Lee Pateman, Martin Thorpe and Lewis with Dean Garbett at Race Control

Simon makes it three wins from five starts in '23

Simon Goodlip made up for his misdemeanour in Round 4 with an emphatic win in Round 5 by 1.7 laps from back to back Pole sitter **Geoff Peach**! A frantic Group A race saw a little too much bellowing from racers (see Podium below!) to marshals and therefore for the rest of the evening the tables were turned, and other Group racers gave the Group A marshals some of their own medicine. Hopefully that will calm things down in the future! This was Geoff's best ever finish in 35 starts, his previous best being third on 12Apr22. With just one win in '22 this was Simon's third in '23 already.

Round 4 winner **Angus Smith** had to wait a short while to confirm he took third here. As the power was switched off his car coasted past the first tenth marker. It was initially thought that he was 0.6 laps down on **Dean Garbett** as a car couldn't coast that far from the start line. However analysing the SmartRace App it showed that his last recorded lap (his 80th) was nearly ten seconds ago. Clearly ten seconds hadn't passed since he last crossed the finish line, so he was awarded 81.1 laps beating Dean by 0.4 laps, as well as taking a record 29th fastest lap. Dean was also good with this as he believed Angus was ahead of him. This made sure we always check every race if a car stops after the finish line.





Phil, absorbed by data, talking stats with Round 5 winner Simon Goodlip

Steve White jumped three places from Round 5 with fifth here, matching Group B winner Martin Thorpe on 79.6 laps. We were so close to a triple fifth place finish with Lewis Blacker just 0.1 laps further back and Phil Rees another 0.1 laps back. Nick Sismey dropped to ninth and closed out Group A.

Richard Booth took his second of three Group C wins in tenth overall with **John Yates** exactly a lap behind Richard. **Jono Johnson** continued to move up the leader board. His second Group E win of the night saw him in 12th, beating his previous best of 14th a year ago in his first evening at DHORC. **Tom Gray** beat **Laura Edwards** to lucky 13th by 0.2 laps, while Laura enjoyed showing hubby **Dave Edwards**, further down the grid, the way home this time.

dh.	north month							Imola Car	rera C	Digi	tai	Race	e 05 - 07 Febru	uary 2	023							
-	Qualifyir	19						Final Position		-	Fastest Lap					Einal Points				Group Points		
Pos	Competitor	Time	MPH	Pes	Grp	Fin	Pts	Competition	Laps	Pts	Po	C To	Competitive	Time	MPH	Pts	Pc.	Competitor	Pts	Pos	Competitor	Pt
1	G Peach	8.911	8.965	1	A2	A1	7	S Goodlip	83.2	40	1	A1	A Smith	8.822	9.055	5	1	S Goodlip	44	1	G Peach	
2	D Garbett	8.997	8.879	2	A5	A2		G Peach	81.5	33	2	A2	S Goodlip	9.091	8.787	- 4	2	G Peach	- 34	2	S Goodip	7
3	A Smith	9.001	8.875	3	A1	A3		A Smith	81.1	29	3	A4	S White	9.105	8.774	- 1	2	A Smith	34	2	PRees	7
4	S Goodlip	9.035	8.842	4	A3	A4	3	D Garbett	80.7	26	4	A3	D Garbett	9.120	8.759	2	4	D Garbett	28	2	M Thorpe	7
5	S White	9.150	8.731	5	A4	A5	2	S White	79.6	24	5	AS	G Peach	9.264	8.623	1		SWhite	27	2	R Booth	7
6	R Booth	9.514	8.397	5	82	81	7	M Thorpe	79.6	24	6	83	L Pateman	9.286	8.603			M Thorpe	24	2	TGray	7
7	J Yates	9.563	8.354	7	B1	B2	5	L Blacker	79.5	21	7	A6	N Sismey	9.421	8,480		7	L Blacker	21	2	J Johnson	7
8	L Pateman	9.567	8.350		BG	83	7	P Rees	79.4	20		81	L Blacker	9.530	8.383			P Rees	20	2	S Gray	7
9	J Kalyan	9.601	8.321	9	AG	AG	1	N Sismey	78.6	19	9	85	J Yates	9.553	8.362			N Sismey	19		LEdwards	6
10	L Blacker	9.633	8.293	10	C2	C1	7	R Booth	78.2	18	10	82	M Thorpe	9.701	8.235		10	R Booth	18	10	L Blacker	5
11	M Thorpe	9.648	8.280	11	85	84	4	J Yates	77.2	17	11	84	C Cooper	9.733	8.208		11	J Yates	- 17	10	JJ Hughes-Dowd	5
12	P Rees	9.667	8.264	12	E2	E1	7	J Johnson	76.1	10	12	E2	J Johnson	9.771	8.176		12	J Johnson	16	10	JLamb	5
13	N Sismey	9.746	8,197	13	C4	C2	7	T Gray	75.8	15	13	E1	J Lamb	9.879	8.087		13	TGray	15	13	A Smith	- 4
14	C Cooper	9.774	8.173	14	C5	C3		L Edwards	75.6	14	14	D1	JJ Hughes-Dowd	9.925	8.049		14	L'Edwards	- 14	13	J Yates	
15	J Lamb	9.836	8.122	15	83	85	2	L Pateman	74.1	13	15	86	P Rees	10.002	7.987		15	L Pateman	13	13	D Kaylan	- 4
16	S Gray	9.953	8.026	16	B4	86	1	C Cooper	73.6	12	16	C2	R Booth	10.018	7.974		16	C Cooper	- 12	13	M Dutson	
17	T Gray	10.103	7.907	17		C4	3	J Kalyan	72.1	- 11	17		J Kalyan	10.088	7.919		17	J Kalyan	- 11	17	D Garbett	3
18	JJ Hughes-Dowd	10.227	7.811	18	E1	E2	5	J Lamb	71.4	10	17		T Gray	10.088	7.919			J Lamb	10	17	J Kalyan	3
	LEdwards	10.284	7.768	19		C5	2	D Edwards	71.3	9	19		D Edwards	10.183	7.845		19	D Edwards	9	17	S Rankin	3
-	S Rankin	10.286	7.767	20	_	D1	7	S Gray	71.1		20		S Gray	10.225	7.813			S Gray	B_	17	JT Hughes-Dowd	3
_	D Edwards	10.323	7.739	21		D2	5	JJ Hughes-Dowd		7	21	C5	L Edwards	10.337	7.728			JJ Hughes-Dowd	-7	21	S White	2
22	J Johnson	10,416	7.670	22		D3		D Kaylan	64.5	6	22		M Dutson	10.568	7.559			D Keylen	- 6 ,	21	D Edwards	2
23	D Kaylan	10.884	7.340	23	E3	E3		M Dutson	63.9	5	23		D Kaylan	10.600	7.536	-	1000	M Dutson	5	21	L Pateman	- 3
24	JT Hughes-Dowd	10.892	7.334	24	_	D4	1	S Rankin	63.1		24		S Rankin	10.742	7,437			SRankin		24	N Sismey	_1
25	M Dutson	11.158	7.160	25	-		3	JT Hughes-Dowd			25	D6	JT Hughes-Dowd	10.868	7.351	_		JT Hughes-Dowd	_		C Cooper	_1
26	D Hughes-Dowd	12.095	6.605	26	D5	D6	1	D Hughes-Dowd	54.1	2	26	D5	D Hughes-Dowd	11,442	6.982		-26	D Hughes-Dowd	2	24	D Hughes-Dowd	1

Again recording the sixth fastest lap of the Round Lee Pateman was in the midfield with 15th holding off Chris Cooper by half a lap. Jag Kalyan's new Group C placing was in the balance with 17th, four places better than Round 5. He would need to match or better that in Round 6 to stay put. John Lamb was again second in Group E with 18th holding off our Mr Edwards by 0.1 laps. Stuart Gray shared the 71 lap score with these two with 71.1, another 0.2 laps back. This was his fifth Group D win, and probably his most emphatic by 5.3 laps. It was also his first back to back Group win, finishing in 20th.

JJ Hughes-Dowd was 1.3 laps ahead of fellow Group D racer Daniel Kalyan, while Group E racer Macaully Dutson split Group D in half. Simon Rankin lead the second half of Group D in 24th with JT Hughes-Dowd beating dad Dan Hughes-Dowd to 25th.





Geoff Peach recorded his best Carrera Digital result in Round 5 with second



Richard's best result of the night was in Round 4 with 9th, taking 10th in Round 5

Race Report

Round 06Imola07th February 2023



Steve White pulled out all the stops to win Round 6



Martin took 7th, 5th and 7th on Tuesday night

Steve gets it together in Round 6

Steve White gave himself a good talking to between Round 5 and Round 6 pulling out all the stops to take his first race win of 2023 to go with his three in 2022. He also took his second fastest lap to add to the one recorded on 23Aug22, to finish off the second DHORC Carrera Digital Evening of the year in style!

Dean Garbett, still looking for his first win of the year, repeated his Round 4 performance with second, 0.8 laps back from Steve. With him missing the Paul Ricard Test on 14Feb23 and the first Paul Ricard race on 07Mar23 he will be chaffing at the bit to get that first win of the year in April! **Simon Goodlip** maintained his Championship lead with third equal here, sharing the third step of the podium with reigning Champion **Angus Smith**. Angus had taken his record 27th Pole earlier thanks to his fastest lap in Round 5. Simon also closes the gap in the Ranking to Angus. Who will lead that after Evening 3?

Lewis Blacker was on it in for the last Round of the Evening missing out on a podium place by 0.6 laps in fifth. Despite beating Martin Thorpe to the Group B win here he would swap places with him in the Group for the Paul Ricard evening, Martin moving to the top of the Group! He would also remain in second in the Group Challenge, albeit five points behind Phil Rees rather than the one point after Round 3. Nick Sismey would split these two in the final order of play of Round 6.





Don't tell Phil but Jag accidentally pulled out the connectors from their housing on one of the power straights, with his chair! Lewis kindly helps him to repair it.

Chris Cooper made it four Group B racers in the top eight however he would drop two places in the ranking during the Evening, to the back of the Group B grid, but still within shouting distance of another podium finish. **Jono Johnson** was on fire on Tuesday, again beating his best finish, only set at the previous Round, by three places taking ninth with his DTM BMW to take a third straight Group E finish.

After the heady heights of second in Round 5 **Geoff Peach** dropped to an uncharacteristic tenth here. Despite this the whole of Group A maintain their grid positions for the next Evening, all six remaining in Orange on the Ranking chart! The only Group to do so.

dh								rera l	Digital Race 06 - 07 February 2023													
	Qualifyin	9					F	inal Position			Fastest Lap							Final Points			Group Points	
Pos	Competitor	Tinle.	MPH	Pos	C p	1 in	Pts	Concellan	Laps	Pts	Pot	0.0	Companies	Time	MPH	Pts	Pos	Competitor	E B	Pos	Competitor	Pts
1	A Smith	8.822	9.055	1	A4	A1	9	5 White	83.0	40	1	A4	S White	8.819	9.058	5	1	S White	45	1	S White	9
2	S Goodlip	9.035	8.842	2	A3	A2	6	D Garbett	82.2	33	2	A1	A Smith	8.922	8.954	4	2	D Garbett	35	2	R Booth	7
3	G Peach	9.068	8.810	3	A1	A3	4	A Smith	81.3	29	3	A2	S Goodlip	9.088	8.790	1	3	A Smith	33	2	J Johnson	7
4	S White	9.105	8.774	3	A2	A3		S Goodlip	81.3	29	4	A3	D Garbett	9,153	8.728	2	4	S Goodlip	32	2	JT Hughes-Dowd	7
5	D Garbett	9.120	8.759	5	B1	B1	6	L Blacker	80.7	24	5	83	L Pateman	9.224	8.661	1		LBlacker	24	2	S Gray	7
6	L Pateman	9.286	8.603	6	AG	A4		N Sismey	79.8	22	6	AS	G Peach	9.252	8.635		6	N Sismey	22	6	D Garbett	6
7	N Sismey	9,421	8.480	7	82	82		M Thorpe	79.0	21	7	81	L Blacker	9,366	8.529		1	M Thorpe	21		L Blacker	6
8	L Blacker	9.530	8.383		84	83	5	C Cooper	78.4	20	8	85	J Yates	9,464	8.441			C Cooper	20		J Kalyan	
0	J Yates	9.553	8.362		E2	E1	7	J Johnson	77.4	10	9	A6	N Sismey	9,486	8,422		1	J Johnson	10		JJ Hughes-Dowd	- 5
10	M Thorpe	9.701	8.235	10	AS	AS	2	G Peach	76.8	18	10	84	C Cooper	9.503	8,406		10	G Peach	18		M Thorpe	- 5
11	C Cooper	9.733	8.208	11	85	84		J Yates	76.7	17	11	82	M Thorpe	9.575	8.343		11	J Yatos	17	8	N Sismey	- 5
12	J Johnson	9.771	8.176	12	86	85	3	P Rees	75.7	16	12	EŻ	J Johnson	9.694	8.241		12	P Rees	16		C Cooper	- 6
13	J Lamb	9.879	8.087	12	C2	C1	7	R Booth	75.7	16	13	D1	JJ Hughes-Dowd	9.886	8.081		12	R Booth	16	9	JLamb	- 5
14	JJ Hughes-Dowd	9.925	8.049	14	83	86	1	L Pateman	75.0	14	14	D2	S Gray	10.068	7.935		14	LPateman	15	9	T Gray	- 5
15	P Rees	9.958	8.022	15	D2	D1	7	S Gray	72.9	13	15	86	P Rees	10.120	7.894		15	S Gray	13	15	A Smith	4
16	R Booth	10.018	7.974	16	D1	D2	5	JJ Hughes-Dowd	71.7	12	16	C2	R Booth	10.206	7.827		16	JJ Hughes-Down	1 12	15	S Goodlip	4
17	J Kalyan	10.088	7.919	17	E1	E2	5	J Lamb	71.5	11	17	E1	J Lamb	10.229	7.810		17	JLamb	- 11	15	L Edwards	4
17	T Gray	10.088	7.919	18	C3	C2	6	J Kalyan	71.3	10	18	C3	J Kalyan	10.523	7.592		18.	J Kalyan	10	15	J Yates	4
	S Gray	10.118	7.895	19	C4	C3	5	T Gray	71.0	9	19	_	D Edwards	10.528	7.588		.19	TGray	9	15	M Dutson	4
	D Edwards	10.183	7.845	20	CS	C4		L Edwards	70.7		20		T Gray	10.558	7.566		20	LEdwards	8	20	P Rees	3
	L Edwards	10.337	7.728	21	DG	D3	7	JT Hughes-Dowd	69.3	7	21		L Edwards	10.769	7,418		21	JT Hughes-Down	1 7		D Kaylan	- 3
	M Dutson	10.568	7.559	22	C1	C5	2	D Edwards	66.9	- Q.	22	_	JT Hughes-Dowd	10.781	7.410			D Edwards			S Rankin	2
	D Kaylan	10.600	7.536	23	D3	D4	3	D Kaylan	66.8	- 5	23		S Rankin	10.829	7.377			D Kaylan	- 5		G Peach	2
	S Rankin	10.677	7,482	24	E3	E3		M Dutson	65.4	4	24		D Kaylan	10.840	7.370			M Dutson	4		D Edwards	2
25	JT Hughes-Dowd	10.868	7.351	25	D4	D5	2	S Rankin	63.1	- 3	25	_	M Dutson	11.002	7.261			S Rankin	- 3	25	L Pateman	1
26	D Hughes-Dowd	11.442	6.982	26	DS	DG		D Hughes-Dowd	57.9	2	26	D5	D Hughes-Dowd	11.118	7.185		26	D Hughes-Dowd	2	25	D Hughes-Dowd	1


John Yates was the most consistent bar one on Tuesday night, taking 11th in every Round. Just to match that he remains in 11th in the rankings. He was just 0.1 laps behind Geoff. A further lap back was Phil in 12th, sharing it with triple Group C winner **Richard Booth**. Phil's results over the Evening took him from B6 to B4 and helped him to extend his lead in the Group Championship. Richard moves up one grid slot, C2 to C1, for the next Evening.

Lee Pateman went even quicker in Round 6 with the 5th fastest lap, 14th overall leaving him in the same place in Group B for Paul Ricard. Stuart Gray was the only racer to move up a Group after the last Imola Evening. His third straight Group D win of the evening moves him from D2 to C6. JJ Hughes-Dowd again led home his family with 16th ahead of John Lamb, a mere 0.2 laps separating the two. JJ remains in D1 on the grid while Razor drops two places in the ranking but remains in E2.

Jag Kalyan not only maintained his new Group C placing but also improved on his grid slot from C3 to C2 thanks to some good lap times. Even in 18th here he was second in Group C holding off fellow Group C racer **Tom Gray**. Tom's 19 Group points on Tuesday moves him from third to second in the Championship although he moves from C4 to C5 for 07Mar23. **Laura Edwards** did the double over **Dave Edwards** with 20th here to hubby's 22nd however she drops into Group D for the next Evening, C5 becoming D2, matching JJ on Ranking points.

JT Hughes-Dowd was the meat in the Edward's sandwich taking an evening best of 21st, 2.4 laps ahead of Dave. He swaps Group D grid positions with dad **Dan Hughes-Dowd**, moving from D6 to D5, just 0.444 ranking points separating the two.

Daniel Kalyan was just 0.1 laps behind Dave taking fourth in Group D and 23rd overall. Both he and Simon Rankin, who finished in 25th in the last race at Imola, move up a place in the Ranking charts. However they remain in their same grid slots in Group D for the next Evening. Macaully **Dutson** enjoyed running in Group E leading to an early evening, taking 24th with Dan closing out the last race at Imola in 26th.



Everyone's Results Bes **This Circuit**

What are my Best Scores? Who Have I Beaten?



The top five placings in the Best off Chart belong to Group A, only Nick Sismey (far left) lets the Group down. Geoff, Steve, Dean Garbett, Simon and Angus all hold their own!



Laura Edwards almost matches hubby Dave Edwards in the Best off Chart. She also beat Dave twice on Tuesday night, although he leads her in the main Championship stakes.

1 AS 2 SW 3 GP 4 DG 5 SG	Qualifying Competitor	Fastest 8.630 8.819 8.911 8.929	MPH 9.283 9.084 8.990 8.972	Date 17-Jan-23 07-Feb-23 17-Jan-23 17-Jan-23	Pos 1 2	Race Lap Competitor S Goodlip D Garbett	os Laps 83.6 83.5	Date 17-Jan-23
1 AS 2 SW 3 GP 4 DG 5 SG	mith /hite each arbett oodlip	8.819 8.911 8.929	9.283 9.084 8.990 8.972	17-Jan-23 07-Feb-23 17-Jan-23	1 2		83.6	17-Jan-23
2 SW 3 GP 4 DG 5 SG	/hite each arbett oodlip	8.819 8.911 8.929	9.084 8.990 8.972	07-Feb-23 17-Jan-23	2			
3 GP 4 DG 5 SG	each iarbett ioodlip	8.911 8.929	8.990 8.972	17-Jan-23		D Garbett	83.5	47 1
4 D G 5 S G	iarbett oodlip	8.929	8.972	Contraction of the local division of the loc				17-Jan-23
5 S G	oodlip			47 Jan 22	3	A Smith	83.0	17-Jan-23
5 S G	oodlip			1/-Jan-23	3	S White	83.0	07-Feb-23
THE OWNER WATER ADDRESS OF	No. of Concession, Name of Conce		8.919	17-Jan-23	5	G Peach	81.5	07-Feb-23
		9.224	8.685	07-Feb-23	6	L Blacker	80.7	07-Feb-23
	lacker		8.554	07-Feb-23	7	M Thorpe	80.6	17-Jan-23
the second s	ismey		8.504	07-Feb-23	8	P Rees	80.2	17-Jan-23
	ates		8.465	07-Feb-23	9	N Sismey	79.8	07-Feb-23
	20222230		the state of the s		-			
the second se	ooper		8.430	07-Feb-23	10	C Cooper	78.4	07-Feb-23
	ooth		8.421	17-Jan-23	11	R Booth	78.2	07-Feb-23
and the second se	horpe		8.367	07-Feb-23	12	J Kalyan	77.6	17-Jan-23
	alyan		8.344	17-Jan-23	13	J Johnson	77.4	07-Feb-23
	ees	Constant of the Owner of the Ow	8.334	17-Jan-23	14	J Yates	77.2	07-Feb-23
the second se	ohnson		8.264	07-Feb-23	15	T Gray	76.8	17-Jan-23
and the Party of t	amb		8.145	17-Jan-23	16	L Pateman	75.0	07-Feb-23
NAME AND ADDRESS OF TAXABLE PARTY.	Hughes-Dowd	9.886	8.104	07-Feb-23	17	D Edwards	74.2	17-Jan-23
18 S G	iray	9.953	8.049	17-Jan-23	18	L Edwards	74.1	07-Feb-23
19 T G	ray	10.088	7.941	07-Feb-23	19	S Gray	73.5	17-Jan-23
20 L S	mith	10.089	7.941	17-Jan-23	20	L Smith	73.3	17-Jan-23
21 DE	dwards	10.183	7.867	07-Feb-23	21	J Lamb	72.3	17-Jan-23
22 LE	dwards	10.284	7.790	17-Jan-23	22	JJ Hughes-Dowd	71.7	07-Feb-23
23 S R	ankin	10.286	7.789	17-Jan-23	23	JT Hughes-Dowd	69.3	07-Feb-23
24 M D	utson	10.568	7.581	07-Feb-23	24	S Rankin	68.3	17-Jan-23
the second se	aylan	10.600	7.558	07-Feb-23	25	D Kaylan	67.2	17-Jan-23
and the owner wanted to be seen in the	Hughes-Dowd	10.781	7.431	07-Feb-23	26	M Dutson	65.4	07-Feb-23
The state of the s	ughes-Dowd	11.118	7.206	07-Feb-23	STATISTICS.	D Hughes-Dowd	57.9	07-Feb-23





Group D was dominated by Dan Hughes-Dowd and sons JJ Hughes-Dowd and JT Hughes-Dowd (below) with JJ taking home the family prize.



Page 32

Championship Tables

Those All Important Points!



Both Dean and Lewis (with some training) helped Phil with Race Control



Page 34

	DHORC Carre Championshi	p 2023			DHORC Carrera Digital Group Challenge 2023								
Pos	Competitor	Total All Scores	Best 75% 32		Pos	Competitor	Group Wins		esults Turn Up				
1	S Goodlip	233	233					Points	Rate				
2	A Smith	216	216	17	1	P Rees	2	50	100.00%				
3	D Garbett	203	203	13	2	M Thorpe	3	45	100.00%				
4	S White	162	162	41	2	T Gray	1	45	100.00%				
5	G Peach	159	159	3	4	R Booth	3	44	100.00%				
6	M Thorpe	140	140	19	5	S Gray	4	42	100.00%				
7	P Rees	134	134	6	6	JT Hughes-Dowd	_1	35	100.00%				
8	N Sismey	125	125	9	7	S Goodlip	3	34	100.00%				
9	L Blacker	113	113	12	8	J Johnson	3	33	100.00%				
10	J Yates	103	103		9	JJ Hughes-Dowd	2	32	100.00%				
11	R Booth	98	98	5	10	D Garbett	.0	31	100.00%				
12	T Gray	93	93	5	11	J Kalyan	2	29	100.00%				
13	C Cooper	80	80	13	11	A Smith	2	29	100.00%				
14	L Pateman	78	78	2	13	J Yates	2	28	100.00%				
15	J Johnson	76	76	2	14	G Peach	0	25	100.00%				
16	J Kalyan	73	73	3	15	L Blacker	1	24	100.00%				
17	S Gray	70	70	3	16	D Kaylan	0	23	100.00%				
18	D Edwards	68	68	2	17	J Lamb	0	21	100.00%				
19	J Lamb	57	57	11	18	L Edwards	0	19	100.00%				
20	L Edwards	55	55	2	19	D Edwards	0	18	100.00%				
21	JJ Hughes-Dowd	44	44	11	19	S White	1	18	100.00%				
22	D Kaylan	36	36	8	21	C Cooper	0	17	100.00%				
23	JT Hughes-Dowd	28	28	8	21	M Dutson	0	17	100.00%				
24	L Smith	27	27	1	23	S Rankin		16	100.00%				
25	S Rankin	23	23	4	24 24	D Hughes-Dowd N Sismey		15 15	100.00% 100.00%				
25	M Dutson	23	23		24	L Pateman	0	15	100.00%				
27	D Hughes-Dowd	12	12	11	20	L Smith		4	50.00%				
	B Hughes-Dowu	12				Lonnur			50.0078				



Page 35



Darryn Mutch was a great help keeping the results up to date Page 36

	DH	ORC C	arrera	Digital	Cham	pionsh	ip 202	3		
		Imola	Imola	Imola	Imola	Imola	Imola	Total	Best	
Pos	Competitor	1	2	3	4	5	6	All	75%	Diff
		17-Jan	17-Jan	17-Jan	07-Feb	07-Feb	07-Feb	Scores	32	
1	S Goodlip	37	44	42	34	44	32	233	233	
2	A Smith	45	33	27	44	34	33	216	216	17
3	D Garbett	31	38	37	34	28	35	203	203	13
4	S White	23	22	23	22	27	45	162	162	41
5	G Peach	29	28	25	25	34	18	159	159	3
6	M Thorpe	21	24	29	21	24	21	140	140	19
7	P Rees	24	22	26	26	20	16	134	134	6
8	N Sismey	20	22	18	24	19	22	125	125	9
9	L Blacker	14	17	21	16	21	24	113	113	12
10	J Yates	19	15	18	17	17	17	103	103	10
11	R Booth	11	18	16	19	18	16	98	98	5
12	T Gray	18	20	16	15	15	9	93	93	5
13	C Cooper	DNS	16	14	18	12	20	80	80	13
14	L Pateman	17	10	9	14	13	15	78	78	2
15	J Johnson	14	11	5	11	16	19	76	76	2
16	J Kalyan	12	14	19	7	11	10	73	73	3
17	S Gray	16	9	12	12	8	13	70	70	3
18	D Edwards	15	12	13	13	9	6	68	68	2
19	J Lamb	5	13	10	8	10	11	57	57	11
20	L Edwards	10	8	6	9	14	8	55	55	2
21	JJ Hughes-Dowd	6	5	4	10	7	12	44	44	11
22	D Kaylan	8	4	7	6	6	5	36	36	8
23	JT Hughes-Dowd	4	6	3	5	3	7	28	28	8
24	L Smith	9	7	11	DNS	DNS	DNS	27	27	1
25	S Rankin	3	1	8	4	4	3	23	23	4
25	M Dutson	7	2	2	3	5	4	23	23	0
27	D Hughes-Dowd	2	3	1	2	2	2	12	12	11
Ca	rrera Digital Race	34	35	36	37	38	39	Total	32	Diff

I do believe I beat you twice tonight darling!

1

You did darling. Now I know what BMW stands for, "Beaten (by) My Wife!"



Chris Cooper kept us all informed as to when he was going to arrive and when tea time was. It meant he was able to run in all three Rounds on Tuesday night!



Despite an awful cold Phil made sure the Evening ran smoothly – thanks Phil!

DHORC Carrera Digital Group Challenge 2023										
		0	Imola	Imola	Imola	Imola	Imola	Imola	Re	sults
Pos	Competitor	Group	1	2	3	4	5	6	All	Turn Up
		Wins	17-Jan	17-Jan	17-Jan	07-Feb	07-Feb	07-Feb	Points	Rate
1	P Rees	2	11	9	9	11	7	3	50	100.00%
2	M Thorpe	3	8	10	10	5	7	5	45	100.00%
2	T Gray	1	8	10	8	7	7	5	45	100.00%
4	R Booth	3	5	9	9	7	7	7	44	100.00%
5	S Gray	4	9	5	7	7	7	7	42	100.00%
6	JT Hughes-Dowd	1	6	8	6	5	3	7	35	100.00%
7	S Goodlip	3	5	7	7	4	7	4	34	100.00%
8	J Johnson	3	5	5	2	7	7	7	33	100.00%
9	JJ Hughes-Dowd	2	6	5	6	5	5	5	32	100.00%
10	D Garbett		4	6	6	6	3	6	31	100.00%
11	J Kalyan	2	4	7	7	2	3	6	29	100.00%
11	A Smith	2	6	5	4	6	4	4	29	100.00%
13	J Yates	2	6	4	6	4	4	4	28	100.00%
14	G Peach		5	5	3	2	8	2	25	100.00%
15	L Blacker	1	3	4	4	2	5	6	24	100.00%
16	D Kaylan		4	4	4	4	4	3	23	100.00%
17	J Lamb		2	2	2	5	5	5	21	100.00%
18	L Edwards		2	2	1	4	6	4	19	100.00%
19	D Edwards		4	3	3	4	2	2	18	100.00%
19	S White	1	2	1	3	1	2	9	18	100.00%
21	C Cooper		DNS	3	3	5	1	5	17	100.00%
21	M Dutson		2	2	1	4	4	4	17	100.00%
23	S Rankin		1	1	7	2	3	2	16	100.00%
24	D Hughes-Dowd		4	4	4	1	1	1	15	100.00%
24	N Sismey		1	2	1	5	1	5	15	100.00%
26	L Pateman		4	1	1	1	2	1	10	100.00%
27	L Smith		1	1	2	DNS	DNS	DNS	- 4	50.00%
	Turn Up Rates	30	100.00%	100.00%	100.00%	96.30%	96.30%	96.30%	AVE	98.14%

Turn Up Rates

.00% 100.00% 100.00% 96.30% 96.30%



It was flat out before the penultimate corner, but you had to get your braking right



Lee and most of the Paul Ricard grid will move up a place when Dean misses the next round!



I nearly ran out of digital film before Sophie Aisthorpe was happy with her picture

Members' Statistics

C	DHORC Carrera 2022 - 2023 Stats 1 - After CD39											
	Meetings Attended		Driver Ranking					Group Race Wins				
Pos	Competitor	No	Pos	6	Competitor	Score	Pos	Competitor	No	CS		
1	A Smith	39	1	-	A Smith	2.519	1	A Smith	19	(6)		
1	S White	39	2	•	S Goodlip	2.593	2	P Rees	13	(3)		
1	P Rees	39	3		D Garbett	3.296	3	D Garbett	10	(3)		
1	N Sismey	39	4		S White	3.852	4	L Blacker	9	(4)		
5	R Booth	36	5		G Peach	4.926	4	S Goodlip	9	(3)		
5	G Peach	36	6		N Sismey	6.778	6	M Thorpe	8	(2)		
5	D Garbett	36	7	1	M Thorpe	8.222	6	S Gray	8	(3)		
5	D Edwards	36	8	1	L Blacker	8.667	8	J Kalyan	7	(3)		
5	M Thorpe	36	9		L Pateman	9.444	9	D Edwards	6	(5)		
5	S Gray	36	10	2	P Rees	10.000	9	G Peach	6	(2)		
11	S Goodlip	33	11		J Yates	10.037	9	J Yates	6			
11	L Blacker	33	12	2	C Cooper	10.222	9	L Edwards	6	(3)		
11	L Edwards	33	13	1	RHIII	11.852	9	S White	6	(2)		
14	C Cooper	31	14	2	R Booth	12.074	14	R Booth	5	(3)		
15	L Pateman	30	15	2	J Làmb	13.852	15	JJ Hughes-Dowd	4	(2)		
15	M Dutson	30	16	1	J Kalyan	14.519	15	L Pateman	4	(3)		
15	J Lamb	30	17		D Edwards	15.444	15	N Sismey	4			
18	L Smith	29	18	2	L Smith	15.815	18	C Cooper	3			
19	D Kalyan	24	19			15.963	18	L Smith	3			
20	J Kalyan	21	20	1	J Johnson	16.148	18	T Gray	3			
21	J Yates	18	21	2	S Gray	16.889	21	D Kaylan	1	_		
21	T Gray	18	22		JJ Hughes-Dowd	17.074	21	JT Hughes-Dowd	1			
21	S Rankin	18	22			17.074	21	R Hill	1			
24	J Johnson	12	24	1	D Kaylan	20.074						
24	D Hughes-Dowd	12	25	1	S Rankin	21.481						
24	JJ Hughes-Dowd	12	26		M Dutson	22 111						
24	JT Hughes-Dowd	12	27	2	JT Hughes-Dowd	22.556						
28	R Hill	9	28		D Hughes-Dowd	23.000						
29	JD Hughes-Dowd	3	N/A		JD Hughes-Dowd	21.889						
/	Driver Ranking = Aver	ana F	Dositio	and in	Qualifying Final Roy	ition & Ene	test	an Over Last 9 club n	inhte			

er Ranking = Average Position in Qualifying, Final Position & Fastest Lap Over Last 9 club nights) Orange = No Change, Green = Improvement, Rad = Deterioration

DHORC Carrera 2022 - 2023 Stats 2 - After CD 39

	Poles				Wins				Fastest La	ps	
Pos	Competitor	No	CS	Pos	Competitor	No	CS	Pos	Competitor	No	CS
1	A Smith	27	(9)	1	A Smith	18	(4)	1	A Smith	29	(13)
2	J Lamb	3	(3)	2	D Garbett	10	(3)	2	S Goodlip	3	
2	D Garbett	3		3	S White	4	(2)	3	S White	2	
2	G Peach	3	(2)	3	S Goodlip	4	(2)	4	J Lamb	1	
5	L Pateman	1		5	P Rees	2		4	L Pateman	1	
5	S Goodlip	1		6	N Sismey	1		4	N Sismey	1	
5	S White	1						4	D Garbett	1	
								4	G Peach	1	

DHORC Carrera Stats 3 - CD 39							
Poles	Com	oetitor					
Records	Name	Total	2023				
All Time	A Smith	27	3				
A Smith 27	J Lamb	3					
Season	D Garbett	3					
A Smith 24	G Peach	3	2				
	L Pateman	1					
	S Goodlip	1					
	S White	1	1				
Wins	Com	Competitor					
Records	Name	Total	2023				
All Time	A Smith	18	2				
A Smith 18	D Garbett	10					
Season	S White	4	1				
A Smith 16	S Goodlip	4	3				
	P Rees	2					
	N Sismey	1					
Fastest Laps	Com	oetitor					
Records	Name	Total	2023				
All Time	A Smith	29	2				
A Smith 29	S Goodlip	3	1				
Season	S White	2	1				
A Smith 27	J Lamb	1					
	L Pateman	1					
	N Sismey	1					
	D Garbett	1	1				
	G Peach	1	1				

D	Distance Covered in 2023 DHORC Carrera Champ - After Rnd 06							
Pos	Competitor	Laps	Feet	Feet / Race	Miles	Races		
1	S Goodlip	493.8	58,022	9,670	11.0	6		
2	D Garbett	488.6	57,411	9,568	10.9	6		
3	A Smith	486.1	57,117	9,519	10.8	6		
4	G Peach	475.0	55,813	9,302	10.6	6		
5	M Thorpe	473.7	55,660	9,277	10.5	6		
6	P Rees	473.3	55,613	9,269	10.5	6		
7	S White	470.5	55,284	9,214	10.5	6		
8	N Sismey	468.8	55,084	9,181	10.4	6		
9	L Blacker	457.5	53,756	8,959	10.2	6		
10	J Yates	453.0	53,228	8,871	10.1	6		
11	R Booth	447.9	52,628	8,771	10.0	6		
12	T Gray	445.5	52,346	8,724	9.9	6		
13	L Pateman	435.2	51,136	8,523	9.7	6		
14	J Johnson	429.5	50,466	8,411	9.6	6		
15	S Gray	428.1	50,302	8,384	9.5	6		
16	J Kalyan	427.7	50,255	8,376	9.5	6		
17	D Edwards	426.1	50,067	8,344	9.5	6		
18	L Edwards	415.7	48,845	8,141	9.3	6		
19	J Lamb	409.1	48,069	8,012	9.1	6		
20	JJ Hughes-Dowd	392.4	46,107	7,685	8.7	6		
21	D Kalyan	384.1	45,132	7,522	8.5	6		
22	C Cooper	375.9	44,168	8,834	8.4	5		
23	JT Hughes-Dowd	366.6	43,076	7,179	8.2	6		
24	M Dutson	353.4	41,525	6,921	7.9	6		
25	S Rankin	343.5	40,361	6,727	7.6	6		
26	D Hughes-Dowd	314.3	36,930	6,155	7.0	6		
27	L Smith	204.5	24,029	8,010	4.6	3		
Pos	Competitor	11,339.8	1,332,426.5	8,428	252.4	158		



1.4 Race Points Points awarded down to 24th (*possibly 27th*) place for each Race with additional points awarded for the top five fastest laps. 75% of the Club Nights run will count towards the Championship so if a racer competes in all Club Nights their best 75% of points will count.

								Race	Poin	ts					
-		~	Fi	nal P	ositio	n			Fastest Lap			Final Points			
Pos	Grp	Compo	titor	Pts	Pos	Grp	Comp	etitor	Pts	Pos	Comp	titor Pts	Pos	Competitor	Pts
1	A1	Racer 1		40	13	D1	Racer	13	15	1	Racer 4	1 5	1	Racer 1	41
2	A2	Racer 2	2	33	14	D2	Racer	14	- 14	2	Racer 2	2 👍	2	Racer 2	37
3	A3	Racer 3	3	29	15	B4	Racer	15	13	3	Racer 8	3 3	3	Racer 4	31
4	B 1	Racer 4	4	26	16	C4	Racer	16	12	4	Racer *	12 2	4	Racer 3	29
5	A4	Racer 5	5	24	17	C5	Racer	17	11	5	Racer 1	1 1	5	Racer 5	24
6	B 2	Racer 6	5	22	18	C6	Racer	18	10				6	Racer 8	23
7	C1	Racer 1	7	21	19	B 5	Racer	19	9				7	Racer 6	22
8	C2	Racer 8	3	20	20	D3	Racer	20	8				8	Racer 7	21
9	83	Racer 9)	-19	21	D4	Racer	21	7				9	Racer 9	19
10	A5	Racer 1	10	18	22	B 6	Racer	22	6				10	Racer 10	18
11	A6	Racer 1	11	17	23	D5	Racer	23	5				10	Racer 12	18
12	C3	Racer 1	12	16	24	D6	Racer	24	- 4				12	Racer 11 etc.	17

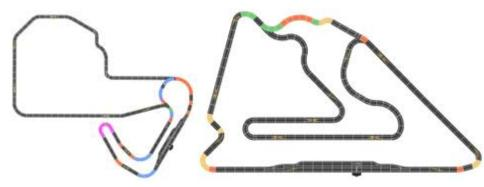


1.5 Group Points Championship based on Group Points with the same points awarded to A, B, C and D Groups. More points awarded for improved finishing position i.e. A6 winning Group A awarded 11 points (five extra points for moving up five places), A1 just 6 points.

		Race	Group	Point	s						
Group	Placings & Points Awarded										
Pos	1st	2nd	3rd	4th	5th	6th					
A1	6	5	4	3	2	1					
A2	7	5	4	3	2	1					
A3	8	6	4	3	2	1					
A4	9	7	5	3	2	1					
A5	10	8	6	4	2	1					
A6	11	9	7	5	3	1					

1.6 Sprint Race Two 5-minutes Sprint Races at two separate Evenings with six cars per Sprint Race Group, with a maximum of two Sprint Races for all competitors on the night. Anyone can win overall from any Group, the winner recording the most laps plus tenths.

These will take place at the second Brands Hatch and Sakhir Evenings in 2023 after two 15-minute Races earlier in the evening. The Sprint Races will be run on a shorter version of the tracks.



1.7 Sprint Points

Half points awarded down to 24^{th} (*possibly 27*th) place for each Sprint Race with additional half points awarded for the top five fastest laps.

						S	print	Poin	ts					
		Fi	nal P	ositio	on			Fastest Lap				Final Points	1.0	
Pos	Grp	Competitor	Pts	Pos	Grp	Compe	titor	Pts	Pos	Competitor	Pts	Pos	Competitor	Pts
1	A1	Racer 1	20.0	13	D1	Racer 1	3	7.5	1	Racer 4	2.5	1	Racer 1	20.5
2	A2	Racer 2	16.5	14	D2	Racer 1	4	7.0	2	Racer 2	2.0	2	Racer 2	18.5
3	A3	Racer 3	14.5	15	B4	Racer 1	5	6.5	3	Racer 8	1.5	3	Racer 4	15.5
4	B1	Racer 4	13.0	16	C4	Racer 1	6	6.0	4	Racer 12	1.0	4	Racer 3	14.5
5	A4	Racer 5	12.0	17	C5	Racer 1	7	5.5	5	Racer 1	0.5	5	Racer 5	12.0
6	B 2	Racer 6	11.0	18	C6	Racer 1	8	5.0				6	Racer 8	11.5
7	C1	Racer 7	10.5	19	B 5	Racer 1	9 (4.5				7	Racer 6	11.0
8	C2	Racer 8	10.0	20	D3	Racer 2	20	4.0				8	Racer 7	10.5
9	B 3	Racer 9	9.5	21	D4	Racer 2	21	3.5				9	Racer 9	9.5
10	A5	Racer 10	9.0	22	B6	Racer 2	22	3.0				10	Racer 10	9.0
11	A6	Racer 11	8.5	23	D5	Racer 2	23	2.5				10	Racer 12	9.0
12	C3	Racer 12	8.0	24	D6	Racer 2	24	2.0				12	Racer 11 etc	8.5

1.8 Sprint Group Points

Half Group points awarded for each Sprint Race.

	Sprint Group Points											
Group Pos		Placings & Points Awarded										
	1st	2nd	3rd	4th	5th	6th						
A1	3.0	2.5	2.0	1.5	1.0	0.5						
A2	3.5	2.5	2.0	1.5	1.0	0.5						
A3	4.0	3.0	2.0	1.5	1.0	0.5						
A4	4.5	3.5	2.5	1.5	1.0	0.5						
A5	5.0	4.0	3.0	2.0	1.0	0.5						
A6	5.5	4.5	3.5	2.5	1.5	0.5						

1.9 Fuel Usage Fuel usage will be reviewed for each circuit with an increased consumption agreed for any lap completed under an agreed lap time. Fuel stops will add 10% of a full tank per second.

1.10 Car Usage Different cars can be used for each Evening but cannot be changed during the Evening unless it has an issue that cannot be rectified.

Key: Race = Round = Club Night. Evening = whole evening of racing



2.0 Cars

Carrera DTM, GT2, GT3 and GTE Racing Cars running the latest chassis.



2.1 Bodies No modification or floating body screws

2.2 Lights Must be working. Older Evolution cars do not contain lights as standard so chipped lights would need to be fitted.

2.3 Aerials/Mirrors Can be removed

2.4 Rear Wings Must be fitted at the beginning of the meeting. If they break off and can't be refitted, then the uprights must be replaced with rubber and fitted for the next meeting.

- 2.5 Chassis No modifications
- 2.6 Axles
 - **2.6.1 Front** Either standard Carrera or complete axle supplied by DHORC (Approx. £4)
 - **2.6.2 Rear** Either standard Carrera or the following Slot.it Rear Axle Kit Pt No KK07C 28t Inline Crown with 17.3x9.75mm hubs. (Approx. £14)



As some cars require different size hubs it was agreed that the following parts, to make up the rear axle, could be bought separately if need be: -

Aluminium Hubs 17.3x9 Crown Gear 28Tooth In Bronze Bearings x2 Axle 54mm x1 Wheel Hub Spacers 1m	line	W1730975A GI28-Bz PA-68 PA01-54 PA-51				
Alternative thinner Hub	s 17.3x8.2x1.5	W17308215A				
2.7 Front Magnet	Must be removed					
2.8 Tyres		d by DHORC. Front, free but must touch the car is running. Both can be reprofiled.				
2.9 Motor	Standard or PSR Mabuc Ready to race motor avail	chi Motor, supplied by Pendle Slot Racing. lable from DHORC.				

- 2.10 Guide Blade Standard Carrera and not an aftermarket product. Original can be helped to stay in place with either a piece of rubber or a grub screw.
- 2.11 Min Height A minimum height between the base of the rear magnet holder and the provided Technical Plate agreed at 1mm. This is because the rear magnet holders on different cars are closer to the track, giving better road holding. We want all cars to have the same level of road holding, so we can make all cars competitive.

2.12 Chassis Weights

A maximum of 5 grammes can to be fitted by doubled sided tape only.



Page 49

3.0 Driving & Racing Standards (Based on The Digital Slot Car Association Rules)

3.1. Any car on the circuit must be compliant with the GT rules.

3.2. Any indiscretion against stated regulations will be punishable by penalty (to be agreed).

3.3. When lapping a slower car, it is the responsibility of the faster car to change lanes and perform an overtake. Lapped cars should remain in their current lane until the faster car has passed.

3.3.1. Intentionally blocking of a faster car when lapping is illegal

3.3.2. Intentionally blocking a car fighting for position on the same lap is allowed

3.4. Contact from cars racing on the same lane, in proximity, is to be expected. Intentional or excessive contact is not allowed. Penalties (to be agreed) will be issued in the following circumstances: -

3.4.1. Intentional or excessive contact with another car

3.4.2. De-slotting another car by driving into the back of it

3.4.3. Intentionally stopping on the circuit

3.4.4. Excessive blocking by changing lanes when being lapped

3.5. Illegal contact may be reported by any participant of the meeting

3.6. Cars may be requested to pit for attention under the following circumstances: -

3.6.1. Any functional or mechanical part of the car has become completely detached from the car

3.6.2. A wing or spoiler becomes broken, completely detached from the body, or it is clear to the official at race control that when viewing the car from their normal position, that it is damaged

3.6.3. The required number of headlights/taillights are not working

3.6.4. A car is otherwise causing a hazard that may damage the circuit or other cars on the circuit

3.7. If any session is paused (red flagged), the following restrictions apply: -

3.7.1. Cars must not be removed from the track, where they have come to stop

3.7.2. Any car in the pit at the time of the red flag must have no further work completed on it until the session is resumed

3.7.3. Drivers may leave their station only under the direction of race control

3.8. During Parc Ferme conditions, cars may only be worked on under the supervision of an official

3.9. Slow or malfunctioning cars should move to the inside lane (or lane nearest to the pit) and pit as soon as possible. Race control should be notified that there is a slow car on circuit so other drivers may be warned

Next Circuit



Where Do We Race Next? What Are The Records? Who Has Been On The Podium?

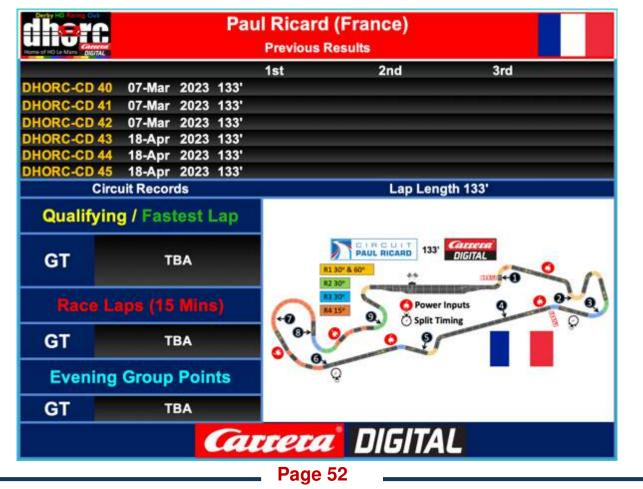
Circuit History

The **Circuit Paul Ricard** is a French motorsport race track built in 1969 at Le Castellet, Var, near Marseille, with finance from pastis magnate Paul Ricard. Ricard wanted to experience the challenge of building a racetrack. The circuit has hosted the FIA Formula One French Grand Prix intermittently from 1971 to 2022.

The track is characterised by its 1.8 km (1.1 mi) long Mistral straight and elongated track design. The track is also unusual in that it is built on a plateau: it is very flat. In 1986 the track was modified to shorten the circuit, by adding shortcut through to the middle of the Mistral Straight. This shorter circuit was also known as the GP short circuit and was 3.812 km (2.369 mi) long. After the modifications in 2000–2005, the track offers 247 possible configurations from 0.828 km (0.514 mi) to the full 5.858 km (3.640 mi). The track's elevation ranges from 408 to 441 m (1,339 to 1,447 ft) above sea level. Its flexibility and mild winter weather mean that it is used for testing by several motorsport teams, including Formula One teams.


The track is known for its distinctive black and blue run-off areas known as the Blue Zone. The runoff surface consists of a mixture of asphalt and tungsten, used instead of gravel traps, as common at other circuits. A second, deeper run-off area is the Red Zone, with a more abrasive surface designed to maximize tyre grip and hence minimize braking distance, although at the cost of extreme tyre wear. The final safeguard consists of Tecpro barriers, a modern improvement on tyre barriers.


In 2019 the pitlane entry was moved following safety concerns. The entry, which was previously accessed via the main straight, is now situated between the final two corners (turns 14 and 15).



2023 – Derby Leisure & Events Venue HO Slot Car Club's 32nd Season - 2023

	Paul Ricard Carrera Digital 07Mar23						
Race Groups - Issue 1							
Grp	Competitor	Rank	Grp	Competitor	Rank		
A		D					
A1	A Smith	2.519	D1	JJ Hughes-Dowd	17.074		
A2	S Goodlip	2.593	D2	L Edwards	17.074		
A3	D Garbett	3.296	D3	D Kaylan	20.074		
A4	S White	3.852	D4	S Rankin	21.481		
A5	G Peach	4.926	D5	JT Hughes-Dowd	22.556		
A6	N Sismey	6.778	D6	D Hughes-Dowd	23.000		
В			E				
B 1	M Thorpe	8.222	E1	J Lamb	13.852		
B 2	L Blacker	8.667	E2	J Johnson	16.148		
B 3	L Pateman	9.444	E3	M Dutson	22.111		
B4	P Rees	10.000	E4				
B5	J Yates	10.037	E5				
B6	C Cooper	10.222	E6				
C			Unavailable				
C1	R Booth	12.074	U1				
C2	J Kalyan	14.519	U2				
C3	D Edwards	15.444	U3				
C4	L Smith	15.815	U4				
C5	T Gray	15.963	U5				
C6	S Gray	16.889	U6				





RLW13225	RLW13226	RLW13227	RLW13228		
RLW13229	RLW13230	RLW13231	RLW13232		
RLW13233	RLW13234	RLW13235	RLW13236		
RLW13237	RLW13238	RLW13239	RLW13240		
RLW13241	RLW13242	RLW13243	RLW13244		
\bigcirc					
RLW13245	Slot it Rear Axle Ki	t Lrg Hubs (KK07c)	RLW-WHEEL		
Wheel	Wheels & Inserts are 3D Printed in Resin				
Wheels & Inserts are available un-painted					
or can be painted to your choice by us.					
Please Be Aware These are Made to Order					

Polyurethane Tyres						
Available in the following sizes						
Outer Diameter	Outer Diameter	Outer Diameter	Outer Diameter			
16mm x 11mm	17mm x 11mm	17.5mm x 11mm	18mm x 11mm			
Inner Gap	Inner Gap	Inner Gap	Inner Gap			
5mm x 1mm	5mm x 1mm	5mm x 1mm	5mm x 1mm			
RLT13201	RLT13202	RLT13203	RLT13204			
Outer Diameter	Outer Diameter	Outer Diameter	Outer Diameter			
19mm x 10mm	19mm x 11mm	19mm x 11mm	19mm x 11mm			
Inner Gap	Inner Gap	Inner Gap	Inner Gap			
5mm x 1mm	5mm x 1mm	6mm x 1mm	6mm x 1.5mm			
RLT13205	RLT13206	RLT13207	RLT13208			
Outer Diameter	Outer Diameter	Outer Diameter	Outer Diameter			
19mm x 12mm	19.5mm x 10mm	19.5mm x 10mm	19.5mm x 11mm			
Inner Gap	Inner Gap	Inner Gap	Inner Gap			
5mm x 1mm	5mm x 1.5mm	6mm x 1.5mm	5mm x 1mm			
RLT13209	RLT13210	RLT13211	RLT13212			
Outer Diameter	Outer Diameter	Outer Diameter	Outer Diameter			
19.5mm x 11mm	19.5mm x 11mm	19.5mm x 11mm	20mm x 11mm			
Inner Gap	Inner Gap	Inner Gap	Inner Gap			
5mm x 1.5mm	6mm x 1mm	6mm x 1.5mm	5mm x 1mm			
RLT13213	RLT13214	RLT13215	RLT13216			
Outer Diameter	Outer Diameter	Outer Diameter	Outer Diameter			
20mm x 11mm	20mm x 11mm	20mm x 11mm	20mm x 12mm			
Inner Gap	Inner Gap	Inner Gap	Inner Gap			
5mm x 1.5mm	6mm x 1mm	6mm x 1.5mm	5mm x 1mm			
RLT13217	RLT13218	RLT13219	RLT13220			
Outer Diameter	TO FIT	TO FIT	TO FIT			
20mm x 12mm	20.5mm x 11mm	21mm x 11mm	21mm x 12mm			
Inner Gap	Inner Gap	Inner Gap	Inner Gap			
6mm x 1mm	5mm x 1mm	5mm x 1mm	5mm x 1mm			
RLT13221	RLT13222	RLT13223	RLT13224			
Outer Diameter	Outer Diameter	Outer Diameter	Outer Diameter			
21.5mm x 11mm	Carrera	Carrera	Policar			
Inner Gap	Formula 1	Porsche 917	Monoposto			
5mm x 1mm	Rear Wheel	Rear Wheel	Rear Wheel			
RLT13225	RLT13226	RLT13227	RLT13228			
1/24TH SCALE	1/24TH SCALE	1/24TH SCALE	1/24TH SCALE			
28mm x 14mm	29mm x 14mm	30mm x 14mm	To fit			
Inner Gap	Inner Gap	Inner Gap	Carrera			
8mm x 2mm	8mm x 2mm	8mm x 2mm	Ferrari 458 GT2			
RLT12401	RLT12402	RLT12403	RLT12404			

Price List

Set of 3D Printed Inserts (x4) (To fit below wheels)	
Pair of 3D Printed Wheels 15.8mm X 8mm (RLW132158)	
Pair of 3D Printed Wheels 16.3mm X 10mm (RLW132163)	£2.50
Pair of 3D Printed Wheels 16.8mm X 10mm (RLW132168)	£2.50
Pair of 3D Printed Wheels 17.3mm X 10mm (RLW132173)	£2.50
Pair of 3D Printed Wheels 17.8mm X 10mm (RLW132178)	£2.50
Pair of 3D Printed Wheels 18.3mm X 10mm (RLW132183)	£2.50
Pair of 1/32nd Urethane Tyres	£3.50
Pair of 1/24nd Urethane Tyres	£4.50
Pair of HO Urethane Tyres Available in 10 or 11mm diameter	

Dhorc Carrera Digital Club Members Discount Price

Set of 3D Printed Inserts (x4) (To fit below wheels)	£1.00
Pair of 3D Printed Wheels 18.3mm X 10mm (RLW132183)	£2.00
Pair of 3D Printed Wheels 17.8mm X 10mm (RLW132178)	£2.00
Pair of 3D Printed Wheels 17.3mm X 10mm (RLW132173)	£2.00
Pair of 3D Printed Wheels 16.8mm X 10mm (RLW132168)	£2.00
Pair of 3D Printed Wheels 16.3mm X 10mm (RLW132163)	£2.00
Pair of 3D Printed Wheels 15.8mm X 8mm (RLW132158)	£2.00
Pair of 1/32nd Urethane Tyres	£3.00
Full set of 3D Printed Wheels, Inserts & Tyres (x4)	£10.00
Slot it Rear axle kit (KK07c) (When Available)	£16.00
Slot it Rear axle kit (KK07c) (When Available)	
+ 3D printed Wheels (x2), Inserts & Tyres (x4)	



Derby Leisure Ltd, Moor Lane, Allenton Derby, DE24 9HY



Nick Sismey sismey80@hotmail.co.uk 07984 339192