

Visit dhorc.co.uk or Find us on **facebook**

Derby HO Racing Club 

www.dhorc.co.uk

dhorc

Home of HO Le Mans

TOMY AFX
TYCO

Club Night

677

Round 19

Monaco F1

12Sep23



ADULTS

- 01 S GOODLIP
- 02 N SISMEY
- 03 L PATEMAN

JUNIORS

- 01 JJ HUGHES-DOWD
- 02 L BOWLES
- 03 J LAWSON

This Week: New Member – Multi Corporate Events – Magnet Testing

History and Key Facts

HO Club founded on 7 July 1992

- DHORC: Derby HO Racing Club ("HO" Is The Scale = 1/64th)
- Section of Derby Leisure Limited, open to all!
- Home of world famous international Le Mans 24 Hour race.
- Smaller scale version of Scalextric, once set up works all night!
- Four and Eight lane circuits
- Computerised timing
- Statistics for every meeting and every member since July 1992
- Over 20 race meetings each year
- 50+ circuit designs, up to 567 feet in length
- Eight-lane routed DHORCingham oval
- Two car categories – Tyco open wheel (F1)
– Tomy SGP, BSRT, VSR enclosed wheel (GC)



Carrera Digital Club 1st race 18 January 2022

- 1/32nd Carrera Digital GT Cars
- 13 Evenings a year, minimum 3x15-minute races per driver per evening.
- 6 circuits, 2 evenings per circuit + Le Mans
- Full computerised timing and stats through SmartRace App



The Club Nights and Magazine Coverage

HO

- Racing starts between 18:45 and 19:00 hours – Finished by 21:30 hours
- Minimum of four 3-minute qualifying races & up to two Finals (F1 & GC) for each member
- Championship points for all members
- Magazine produced for every single meeting and covering every track statistic

Carrera Digital

- Racing starts between 18:00 and 18:15 hours – Finished by 21:30 hours
- Magazine produced after each evening
- Championship points for all members

- Rules & regulations booklet covering all the DHORC rules produced each year
- Great family atmosphere, a help-all culture

Membership Fees, Car Costs and Prizes

- Adult £30 and junior (under 16) £15 for HO & Carrera, £40/£20 combined
- Only £50 Total expenditure for two cars HO Cars, £65 one Carrera
- All cars and spares can be bought at club
- Adult, Masters (over 56), Junior (16 & under) HO championships





Editorial 677



Welcome to new DHORC Member Luke Haymes!

It is always great news when we add a new DHORC Member. As you can see on Page 11 Luke set the most laps on our Donington Park Gazebo track at Tunerfest. He enjoyed it so much he had Phil paint up a Ferrari 512LM (Page 37) body for his Viper chassis and bought a Ferrari Tyco. He was a fully paid up Member before he walked in the room on Tuesday. Thanks Luke and welcome to the pleasure dome!

While we had five weeks off for the summer break we were still busy with Tunerfest following on from Convoy in the Park. We also have two more Corporate events in Sep and Oct. See News & Views for more info.

Welcome to the 60 Club **Phil Rees** (Page 5), many happy returns!

Congratulations to **Simon Goodlip** and **JJ Hughes-Dowd** for taking the Adult/Masters and Junior wins respectively at Monaco.

With us getting towards the end of the year and the Championships being very close we are bringing back the magnet checker for the last four Evenings. As you can see on Page 17 it was



used very successfully before and ensured all cars fell in line with the allowed spec. **Nick Sismey**



Front Cover: Monaco, Monte Carlo

Derby HO Racing Club		Committee...2023		Derby HO Racing Club	
Chairman / Treasurer	Nick Sismey	M 07984 339 192		sismey80@hotmail.co.uk	
Vice Chairman	Phil Rees	M 07912 378 652		dhorcman.p.r@ntlworld.com	
Secretary	Laura Edwards	M 07501 217 254		laurabubbles07@hotmail.co.uk	
Spares	Geoff Peach	M 07443 585 902		geoff@geoffpeach.com	
Race Control	Liam Smith	M 07477 698 158		liam-smith-93@hotmail.co.uk	
Race Control	Darryn Mutch	M 07954 741 677		darrynmutch@live.co.uk	
Scrutineer	Dean Garbett	M 07964 854 084		garbettd@sky.com	
Carrera Digital Scrutineer	Angus Smith	M 07591 813 431		angus@angussmith500.plus.com	
Carrera Digital	John Lamb	M 07758 917 497		john.lamb22@ntlworld.com	
Carrera Digital	Steve White	M 07859 999 480		wslotcarsteve@gmail.com	

ROLLS-ROYCE SLOT CAR MAGAZINE IS PUBLISHED AND COPYRIGHT 2023 BY DHORC, AND NO PORTION MAY BE REPRODUCED OR TRANSMITTED WITHOUT WRITTEN PERMISSION, AND MAY CONTAIN ARTICLES AND GRAPHICS REPRINTED WITH THE PERMISSION OF THE ORIGINAL COPYRIGHT HOLDER, WHO RETAINS ALL RIGHTS,

Contents677

Page	Details
003	Editorial
004	Contents
005	News & Views Including..... 1. Acknowledgements 2. Phil Rees' 60th Birthday Celebrations - 23Aug23 3. Tunerfest Midlands - Donington Park - 20Aug23 4. Vaux Valves - Lauch Pad - Donington - 24Sep23 5. RR Trent 1000/Trent 7000 Team Event - 05Oct23 6. Carats not "Carrots" as magnet testing returns
006	2023 Calendar
008	2023 Winners & Continuous Club Night Attendance Records
010	DHORC Official Clothing
012	Slot Cars & Spares
014	Razorlite Lexans HO
018	Race Report — Monaco F1 — 12 September 2023 - Round 19 of 27 Including..... Page 27 - Race Results Page 35 - Best Results Page 41 - Championship Tables
050	Members' Statistics
063	Next Circuit - Long Beach — 03 October 2023 - Rounds 20 & 21 of 27
068	Razorlite Lexans HO Catalogue



SLOT CARS DIRECT
UK's HO 1/64th Slot Car Specialist
We specialize in Tomy AFX, Viper Scale Racing
and Bulldog Racing Products.



Viper Scale Racing

News & Views.....677

1. Acknowledgements for DHORC 677

Phil Rees	Parc Ferme & Everything Else	Lee Pateman	Marshalling & PA
John Lamb	Tables and Setting Up	Simon Goodlip	Marshalling & PA
Dan Hughes-Dowd	Setting Up & Marshalling	Alan & Timmy Stevenson	Marshalling
Lewis Blacker	Parc Ferme, Marshalling & PA	Ellis & Jenson Woodhouse	Marshalling
Dan Turnbull	Race Control, Marshalling & PA	Andrew Woodhouse	Marshalling
Adam Turnbull	Marshalling	Luke Haymes	Marshalling & PA
JJ Hughes-Dowd	Marshalling	Lewis Bowles	Marshalling
Reuben Litherland	Marshalling & Packing Away	John Litherland	Marshalling & PA
Russell & Jacob Lawson	Biscuits & Marshalling	Macaully Dutson	Marshalling & PA
Liam Smith	Marshalling & Packing Away	Dan Haymes	Marshalling

2. Phil Rees' 60th Birthday Celebrations – 23Aug23

Happy 60th Birthday **Phil Rees** from all at DHORC.

Phil, **Angus Smith** (shown here with Phil) and I were all at DHORC 001 on 07Jul92 and at the previous Club Night DHORC 676 on 08Aug23. In those 31+ years Phil has only missed 15 Club Nights (equal to missing one every two years!) and has been instrumental in the development of DHORC. Without him we surely wouldn't be here today.

The hours he has put in to make Le Mans and Rockingham/DHORCingham work together with all of the Corporate events, on top of the Club Nights, is quite incredible.

It was also his vision that set us on a new road to take on Carrera Digital in 2021. Look where we are with that now! Membership has never been so high across both scales and the enthusiasm continues to soar.

Thank you so much Phil for your continued support, hope you enjoyed your special day.



Derby HO Racing Club		Calendar 2023			Derby HO Racing Club		
Day	Date	Location	Round	Round	Track		
Tuesday	10-Jan	Table Tennis Room	1 (F1)		Miami (NEW)		
Thu-Sun	12-15-Jan	NEC	Corporate		Autosport International Racing Car Show		
Tuesday	31-Jan	Table Tennis Room	2 (GC)		Interlagos		
Saturday	04-Feb	Lockington Village Hall	Corporate		Charity Event		
Tuesday	21-Feb	Table Tennis Room	3 (F1)	4 (GC)	Cadwell Park		
Tuesday	14-Mar	Table Tennis Room	5 (F1)		Monaco		
Tuesday	04-Apr	Table Tennis Room	6 (GC)		Long Beach		
Sat/Sun	29/30Apr	Donington Park (G)	Corporate		Donington Historic Festival		
Tuesday	02-May	Table Tennis Room	7 (F1)	8 (GC)	Zandvoort		
Wednesday	03-May	Table Tennis Room	Corporate		ALTEN		
Tuesday	23-May	Table Tennis Room	9 (F1)		Nashville		
Sat/Sun	27/28May	Donington Park (G)	Corporate		British GT		
Tuesday	06-Jun	Table Tennis Room	Cancelled		Donington Park		
Tuesday	27-Jun	Table Tennis Room	10 (GC)		Miami		
Tuesday	18-Jul	Table Tennis Room	11 (F1)	12 (GC)	Interlagos		
Tuesday	25-Jul	Table Tennis Room	13 (F1)	14 (GC)	DHORC Ingham Oval (NEW)		
			15 (F1)	16 (GC)			
Tuesday	08-Aug	Table Tennis Room	17 (F1)	18 (GC)	Cadwell Park		
Sat/Sun	12/13Aug	Donington Park (LP)	Corporate		Convoy in the Park		
Sunday	20-Aug	Donington Park (G)	Corporate		Tunerfest		
Tuesday	12-Sep	Table Tennis Room	19 (F1)		Monaco		
Sunday	24-Sep	Donington Park (LP)	Corporate		Vaux Valves		
Tuesday	03-Oct	Table Tennis Room	20 (F1)	21 (GC)	Long Beach		
Thursday	05-Oct	Rolls-Royce Training	Corporate		Trent 1000/Trent 7000 Team Event		
Tuesday	17-Oct	Table Tennis Room	22 (F1)	23 (GC)	Zandvoort		
Tuesday	14-Nov	Table Tennis Room	24 (F1)	25 (GC)	Nashville		
Tuesday	21-Nov	Table Tennis Room	4		AGM		
Tuesday	28-Nov	Table Tennis Room	26 (F1)	27 (GC)	Donington Park		
(G) = Gazebo, (LP) = Launch Pad at Donington Park							
Derby HO Racing Club		Carrera DIGITAL		Derby HO Racing Club		Carrera DIGITAL	
Day	Date	Location	Rounds*		Track		
Tuesday	03-Jan	Table Tennis Room	Test Night		Imola		
Tuesday	17-Jan	Table Tennis Room	1	2 3	Imola (New)		
Tuesday	07-Feb	Table Tennis Room	4	5 6	Imola		
Tuesday	14-Feb	Table Tennis Room	Test Night		Paul Ricard		
Saturday	18-Feb	Table Tennis Room	DISCA/DHORC		Sebring 3 Hours - Oxigen/Carrera GT4		
Tuesday	07-Mar	Table Tennis Room	7	8 9	Paul Ricard (New)		
Tuesday	28-Mar	Table Tennis Room	10	11 12	Paul Ricard		
Tuesday	18-Apr	Table Tennis Room	Test Night		Road Atlanta		
Tuesday	09-May	Table Tennis Room	13	14 15	Road Atlanta (New)		
Tuesday	13-Jun	Table Tennis Room	16	17 18	Road Atlanta		
Tuesday	20-Jun	Table Tennis Room	Test Night		Brands Hatch		
Tuesday	04-Jul	Table Tennis Room	19	20 21	Brands Hatch (New)		
Tuesday	01-Aug	Table Tennis Room	22	23 24/25	Brands Hatch		
Tuesday	05-Sep	Table Tennis Room	Test Night		Sakhir Outer Circuit		
Tuesday	19-Sep	Table Tennis Room	26	27 28	Sakhir		
Tuesday	10-Oct	Table Tennis Room	29	30 31/32	Sakhir		
Tuesday	31-Oct	Table Tennis Room	Test Night		Monza		
Tuesday	07-Nov	Table Tennis Room	33	34 35	Daytona Sports Car Course		
Friday	17-Nov	Table Tennis Room	Test Night 36		Le Mans		
Saturday	18-Nov	Table Tennis Room	37	38 39 40 41	Le Mans (New)		
Saturday	25-Nov	Table Tennis Room	DISCA/DHORC		Fuji 6 Hours - Oxigen/Carrera WEC		
Tuesday	12-Dec	Table Tennis Room	42	43 44	Daytona Sports Car Course		

Key: 20 or less HO racers then double finals, 21 and above then single finals

* Could be more than three Digital Rounds on a night, depending on attendance.

Note: 75% of HO Rounds count towards DHORC Championship which equals 20

Note: 75% of Digital Rounds count towards Carrera Championship which equals 32

3. Tunerfest Midlands – Donington Park - 20Aug23

Thank you so much to DHORC Members **Laura Edwards, Dave Edwards, JJ Hughes-Dowd, JT Hughes-Dowd, Phil Rees, Nick Sismey, Liam Smith, Steve Smith** and Non-Members **Liz Marsden** and **Josh Marsden** for helping out with our 8-lane track at Tunerfest at Donington Park on Sunday 20Aug23.

230+ racers took to the track and **Luke Haymes** took home the Adult record with 16.0 laps in 2-minutes. **Oliver Farrall's** 15.0 laps for the Juniors, set at the British GT Round in May, was not beaten. They both take home tickets for a Donington Park meeting in 2024. Congrats both.



Winners 2023

GC Qualifies on Yellow & Red, F1 on Green & Blue Lanes from Round 10

Day	Date	Rnd	Track	Final	Adults	Masters	Juniors	Wooden
Tue	10-Jan	1	Miami	F1	L Pateman	A Smith	L Bowles	A Stevenson
Tue	31-Jan	2	Interlagos	GC	A Smith	A Smith	L Bowles	A Woodhouse
Tue	21-Feb	3	Cadwell Park	F1	A Smith	A Smith	L Bowles	M Dutton
Tue	21-Feb	4	Cadwell Park	GC	S Goodlip	S Goodlip	L Bowles	M Dutton (2)
Tue	14-Mar	5	Monaco	F1	S Goodlip	S Goodlip	JJ Hughes-Dowd	A Stevenson (2)
Tue	04-Apr	6	Long Beach	GC	S Goodlip	S Goodlip	L Bowles	A Thompson
Tue	02-May	7	Zandvoort	F1	P Rees	P Rees	JJ Hughes-Dowd	A Thompson
Tue	02-May	8	Zandvoort	GC	L Pateman	S Goodlip	L Bowles	A Thompson
Tue	23-May	9	Nashville	F1	L Pateman	S Goodlip	JJ Hughes-Dowd	A Woodhouse
Tue	27-Jun	10	Miami	GC	A Smith	A Smith	L Bowles	A Thompson (4)
Tue	18-Jul	11	Interlagos	F1	S Goodlip	S Goodlip	L Bowles	A Woodhouse
Tue	18-Jul	12	Interlagos	GC	A Smith	A Smith	L Bowles	A Woodhouse
Tue	25-Jul	13	DHORCingham	F1	S Smith	S Goodlip	J Woodhouse	R Lawson
Tue	25-Jul	14	DHORCingham	GC	S Goodlip L Pateman	S Goodlip	L Bowles	R Lawson
Tue	25-Jul	15	DHORCingham	F1	N Sismey	N Sismey	L Bowles J Woodhouse (2)	R Lawson
Tue	25-Jul	16	DHORCingham	GC	L Pateman (5)	A Smith	L Bowles	R Lawson (4)
Tue	08-Aug	17	Cadwell Park	F1	A Turnbull	A Smith	JJ Hughes-Dowd	A Woodhouse
Tue	08-Aug	18	Cadwell Park	GC	A Smith (5)	A Smith (8)	L Bowles (13)	A Woodhouse
Tue	12-Sep	19	Monaco	F1	S Goodlip (6)	S Goodlip (9)	JJ Hughes-Dowd (5)	A Woodhouse (7)
Tue	03-Oct	20	Long Beach	F1				
Tue	03-Oct	21	Long Beach	GC				
Tue	17-Oct	22	Zandvoort	F1				
Tue	17-Oct	23	Zandvoort	GC				
Tue	14-Nov	24	Nashville	F1				
Tue	14-Nov	25	Nashville	GC				
Tue	28-Nov	26	Donington Park	F1				
Tue	28-Nov	27	Donington Park	GC				

Race Winners

Derby HO Racing Club
www.dhorc.co.uk
Home of HO Le Mans

Adults

Simon Goodlip
Adults

Masters

Simon Goodlip
Masters

Juniors

JJ Hughes-Dowd
Juniors

Wooden

Andrew Woodhouse
Wooden

Continuous Club Night Attendance Records

Members below have built up ten or more continuous Club Night attendances, including DHORC 677:-

Nick Sismey	226 Club Nights	Phil Rees	64	Lewis Blacker	49
JJ Hughes-Dowd	27	Adam Turnbull	25	Simon Goodlip	19
Andrew Woodhouse	11	Ellis Woodhouse	11.	Jenson Woodhouse	11
Lewis Bowles	10				

Record Continuous Club Night Attendance Nick Sismey 225

Record Continuous Evening Attendance Nick Sismey 199

Record Continuous Club Night Attendance from 1st Race Martin Allsopp 131



Win Tickets to a Donington Park Event. £1 per race!

Race and win tickets to Donington in 2024!

The DHORC (HO refers to 1/64th scale) is a club dedicated to slot car racing. It was founded in July 1992 at Derby Leisure & Events Venue - formerly Rolls-Royce Leisure - by Nick Sismey and Phil Rees after a successful Le Mans 24-hour race on an eight-lane 199 ft. Tomy AFX circuit.

After 30 years and 630 HO club nights, DHORC invested in a Carrera Digital track and built their first Sebring circuit. In January 2022, the club ran its first Carrera Digital evening and since then, there have been 58 races held, adding to the 676 HO races.

The track at Donington today is an eight-lane circuit located in the Paddock next to the Mega Store. The club is offering visitors to Tunerfest Midlands a chance to win a pair of tickets for a Donington Park event of choice in 2024, by recording the most laps around the track in two-minutes for a price of just £1 per race.

There are two classes, Adults and Juniors (16 and under). The winners in both categories will be announced after the show.

Come and race with your family and friends – and win tickets to Donington in 2024!

For further details visit: www.dhorc.co.uk



Simon, who runs Tunerfest, kindly put the above article in the Programme

Derby HO Racing Club f
www.dhorc.co.uk



Home of HO Le Mans

TOMY APK
TYCO

07984 33932 | slamey80@hotmail.co.uk

Official Clothing

Derby HO Racing Club f
www.dhorc.co.uk



Home of HO Le Mans

Carrera DIGITAL

07984 33932 | slamey80@hotmail.co.uk



Derby HO Racing Club f
www.dhorc.co.uk



Home of HO Le Mans

TOMY APK
TYCO

Polo Shirts

Derby HO Racing Club f
www.dhorc.co.uk



Home of HO Le Mans

Carrera DIGITAL

07984 33932 | slamey80@hotmail.co.uk

Polo Shirts



Derby HO Racing Club f
www.dhorc.co.uk



Home of HO Le Mans

TOMY APK
TYCO

Hoodies

Derby HO Racing Club f
www.dhorc.co.uk



Home of HO Le Mans

TOMY APK
TYCO

Caps

Contact
Nick Sismey



Luke Haymes took home the Adult record and hopefully will be at our next HO meeting

Slot Cars & Spares



Open Wheel (F1)



Chassis	£10.00
Car (+ £7.5 if Painted)	£15.00
Resin Shell (+ £7.5 if Painted)	£6.00
Pickup Shoes (Pair)	£1.00
Pickup Springs	£0.25
Pinion Gear	£1.00
Front Tyres (Pair)	£1.50
Front Axle	£2.00
Brush Springs (Pair)	£1.00
Brushes (Pair)	£1.00
Motor Magnets (Pair)	£2.45
Bulkhead	£5.00
Armature	£4.00
Crown Gear	£2.00
Rear Tyres (Pair)	£2.00
Rear Axle	£3.00
Guide Pins	£1.00
Traction Magnets (Pair)	£2.00
Brush Tubes (Pair)	£2.00



Enclosed Wheel (GC)

#250B G3 Pickup Shoes (Pair)	£1.00	#902 G3 or VSR Chassis	£30.00 (1st one £20)
Pickup Springs	£0.25	Wet Weather V-Jet	£31.50
#417 7T Delrin Pinion Gear	£1.00	Painted Lexan Body	£7.50+
SGP Black Pinion	£0.30		
#950 G3 Front Tyres (Pair)	£1.50	#925 G3 Endbell	£6.00
Front Axle, Wheels and Tyres	£4.00	Armature	£4.00
Rear Axle and Washer	£5.50	24T Delrin Crown Gear	£2.00
Rear Double Flanged Hubs (Pair)	£3.50	Spacer washer	£0.25
		22T VSR Crown Gear	£2.00
		Rear Tyres (Pair)	£2.00
		#941 Guide Pins	£1.00
		Front Wheels (Pair)	£2.00
		VSR Pro Blank Chassis	£8.50
		Front Axle, Hubs & 'O' Rings	£3.00



Updated 30Sep18





Visit our
Facebook Page
or the back of
this magazine



Clear plastic bodies to suit a variety of HO
chassis. Many not found elsewhere



4. Vaux Valves – Launch Pad – Donington – 24Sep23

After seeing this on the Donington Park website we spoke to our contact at MSV at Brands Hatch and we are pleased to advise that they agreed to us running our 8-lane Donington Park track in the Launch Pad. We have already had offers to support same but if anyone else is available please let us know. Thanks.



NEW VENUE FOR 2023

VAUX VALVES

DONINGTON PARK SUNDAY 24 SEPTEMBER

CELEBRATING EVERYTHING VAUXHALL MOTORS

FOR TICKETS 0344 225 4422 VAUXVALVES.COM

TICKETS
 ADULTS £22^o TEEN £13^o
 KIDS UNDER 13 GO FREE
 DISCOUNTED ENTRY FOR DISPLAY CARS^o £15

*Online in advance tickets available until 16:00 Thursday 21 September.

FEATURING

- Vauxhall display cars from individuals and owners' clubs
- Vauxhall race and rally car display and demonstration celebrating the marque's on-track and stage success
- Special BTCC Super Touring car display and demonstration on the GP circuit, featuring famous cars from the 1990s and 2000s
- The only appearance on-track this year of the famous Cavalier Mk1 'Mega Bertha'
- Tribute to Gerry Marshall special display
- Official support from the Vauxhall Bedford, Opel Association
- A 750 Motor Club car race meeting on-circuit

DISCOUNTED ENTRY FOR DISPLAY CARS SEE WEB FOR DETAILS

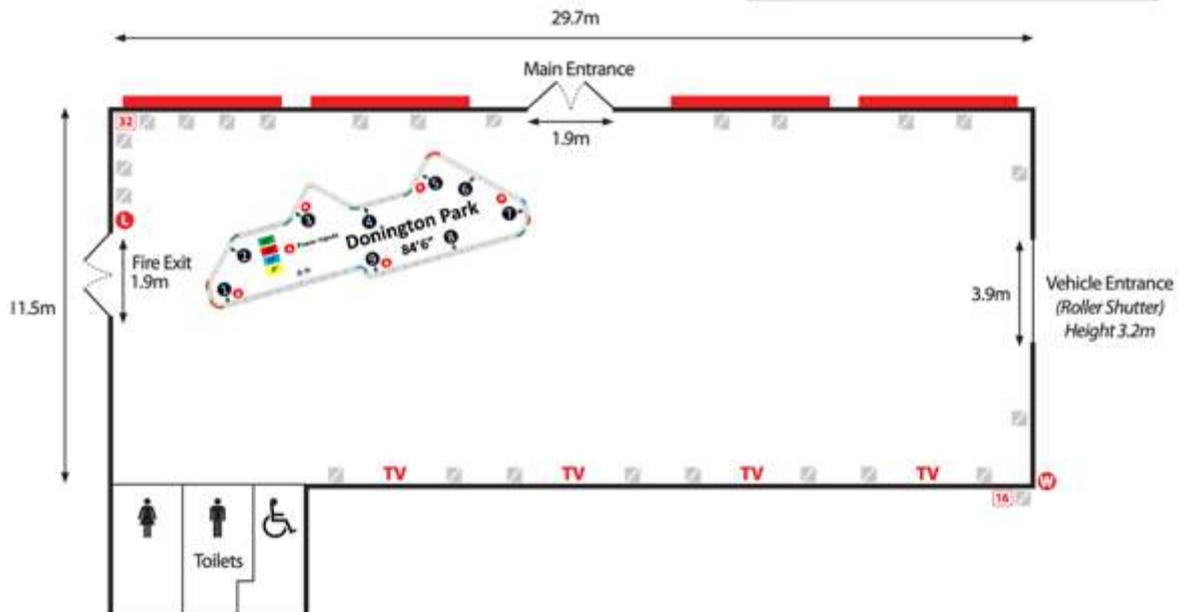
Association

DoningtonPark

THE LAUNCH PAD ROOM SPECIFICATIONS

KEY

	Light Switch		16 Amp Supply (external)
	Twin 13 Amp Socket		Water Supply (external)
	Window		Smart TV Monitor 65in
	32 Amp 3 Phase Supply		



5. RR Trent 1000/Trent 7000 Team Event – 05Oct23

An old friend at Rolls-Royce, who is now the Chief Engineer for the Trent 1000 and Trent 7000, has asked us to run a track at their Team Event in The Street at their Learning and Development Centre during the early evening of Thursday 05Oct23 between 16:00 and 18:00 hours.

<p>Trent 700 Unsurpassed experience and market-leading position on the Airbus A330.</p> 	<p>Trent 1000-TEN Best Entry into Service (EIS) of any widebody engine and unrivalled reliability on the Boeing 787.</p> 	<p>Trent XWB World's most efficient engine flying today.</p> 
--	---	---

Trent 7000

- The Trent 7000 combines the architecture of the Trent 1000-TEN and Trent XWB technology with all the experience that makes the Trent 700 the overwhelming customer choice for the A330.
- The latest addition to the successful large engine family – the Trent family is the customer's choice in the modern, widebody market, is the most reliable large engine family and has more hours/experience than any other large gas turbine family.
- Bypass ratio is doubled compared to the Trent 700, giving 10db less noise – that's less than half the noise of the current Trent 700-powered A330, which is already the quietest A330 flying today.
- The Trent 7000 offers 10% better fuel efficiency, contributing to 14% fuel burn improvement per seat on the A330neo.

Trent 7000



Rolls-Royce

ROLLS ROYCE DERBY



DESCRIPTION

The Rolls-Royce Training Centre was originally built in 2000 and was extended by the tenant in 2012 to incorporate the Apprentice Academy.

The original building extends to 124,539 sq ft across three storeys, comprising workshop / warehouse space and office accommodation. Training facilities and meeting rooms are provided across all floors, accessed via a central staircase, around a central open lightwell with a large conference centre on the ground floor and reception area to the front of the Property.

The workshop area to the north of the unit is formed in four bays, with three 6 metre high bays and one 10 metre high bay constructed of steel portal frame and profiled steel roof. The 6 metre high bays benefit from two overhead electric loading doors and floor loading of 20kN/m² whilst the 10 metre high bay has one overhead electric loading door, two 10 tonne overhead gantry cranes and floor loading of 35kN/m². This area sits behind the exhibition space and can be accessed internally via 'The Street', a double height corridor also utilised as a break out space.

The Apprentice Academy, which was built by the tenant, extended the Property by a further 40,580 sq ft. This provides accommodation across three storeys and includes a double height workshop with 7 metre eaves, constructed of steel portal frame with steel composite cladding panels and flat roof. Internally, the Academy includes a staff canteen, a workshop area, mezzanine offices to the north of the building and plant deck to the south. Access to the Academy is via the main central staircase as well as a link bridge at first floor level and lift facilities.

Generally, the Property is a whole is finished with suspended ceilings, LED lighting, raised flooring with carpet/vinyl finishes to the classroom and circulation areas to upper floors and carpet/ceramic tiles to 'The Street' and workshop areas. Services include refrigerant heating/cooling, ventilation to office training rooms, sprinklers and Category L1 fire alarms.

Externally, a concrete service yard surrounds the south and west sides of the unit with access to the rear and car parking to the north and east sides of the unit providing approximately 220 car and 40 motorcycles spaces.

6. Carats not “Carrots” as magnet testing returns.

Periodically we introduce magnet testing to ensure everyone is running cars to the same spec. As you can see from below, back in 2018, Geoff, Phil and Razor came up with the parameters. As the Championships are so close we will be using below for the last four evenings of the year.

4. Magnet Testing – 13Jan18

Thanks to **Phil Rees** for hosting **John Lamb**, **Geoff Peach** and I on Saturday evening where we assessed what should be the upper limit of magnet strength for both our Tyco and BSRT/Vipers.

Following the testing we did on a Tuesday night's Club Night and a number of new chassis on Saturday we are looking at 130 carats for the Tyco and 200 carats for the BSRT/Viper.

We will carry out a further check of everyone's cars at Round 3 to verify this and then use the agreed value from Round 4.

Going forward all cars will be checked before they are placed in Parc Ferme to ensure they meet the agreed values so it is fair for all.

Geoff has also agreed to produce two datum chassis that meet the agreed values. As the agreed value can change with temperature we can use these on the night to check if the agreed value has gone up or down.



Race Report



Round 19

Monaco — F1

12 September 2023

Round 5

Monaco (Monte Carlo)

Round 19

Previous Results

Adults				1st	2nd	3rd
DHORC 11	30-Mar	1993	111"2"	S Revitt	J Neale	P Foxley
DHORC 12	20-Apr	1993	111"2"	N Sismey	J Neale	S Revitt
DHORC 13	11-May	1993	111"2"	N Sismey	J Neale	A Smith
DHORC 14	01-Jun	1993	111"2"	N Sismey	J Neale	J Tague
DHORC 75	28-Jan	1997	111"2"	S Goodlip	N Sismey	M Chadwick
DHORC 95	27-Jan	1998	111"2"	N Sismey	J Tague	M Chadwick
DHORC 115	26-Jan	1999	111"2"	N Sismey	M Chadwick	S Goodlip
DHORC 135	25-Jan	2000	111"2"	M Chadwick	A McPeake	T Dingley
DHORC 242	11-Jan	2005	111"2"	M Chadwick	L Pateman	N Sismey
DHORC 303	09-Oct	2007	104"10"	W Lander	N Sismey	P Rees
DHORC 338	12-May	2009	104"10"	N Sismey	J Sismey	A McPeake
DHORC 390	10-May	2011	93"4"	M Allsopp	S Anand	P Rees
DHORC 442	07-May	2013	93"4"	N Sismey	J Sismey	L Pateman
DHORC 530	18-Oct	2016	106"3"	P Rees	S Goodlip	A Davies
DHORC 597	30-Apr	2019	106"3"	A Smith	N Sismey	D Garbett
DHORC 663	14-Mar	2023	106"3"	S Goodlip	N Sismey	A Smith
DHORC 677	12-Sep	2023	106"3"	S Goodlip	N Sismey	L Pateman
Juniors				1st	2nd	3rd
DHORC 11	30-Mar	1993	111"2"	M Minnis	AJ McPeake	S Slater
DHORC 12	20-Apr	1993	111"2"	M Minnis	AJ McPeake	K Schofield
DHORC 13	11-May	1993	111"2"	M Minnis	AJ McPeake	K Schofield
DHORC 14	01-Jun	1993	111"2"	M Minnis	AJ McPeake	S Slater
DHORC 75	28-Jan	1997	111"2"	C Bowles	T Pank	C Brentnall
DHORC 95	27-Jan	1998	111"2"	T Pank	T Sharp	C Bowles
DHORC 115	26-Jan	1999	111"2"	C Bowles	C Brentnall	T Pank
DHORC 135	25-Jan	2000	111"2"	E Henry	M McNulty	J Henry
DHORC 242	11-Jan	2005	111"2"	T Chadwick	J Sismey	K Ali
DHORC 303	09-Oct	2007	104"10"	A Hughes	C Bullock	L Smith
DHORC 338	12-May	2009	104"10"	L Smith	K Levers	L Capewell
DHORC 390	10-May	2011	93"4"	J Mellor	K Levers	
DHORC 442	07-May	2013	93"4"	J Pateman	J Lister	A Hall
DHORC 530	18-Oct	2016	106"3"	F Holmes	R Litherland	G Reyes-England
DHORC 597	30-Apr	2019	106"3"	A Turnbull	L Turnbull	J Martinez
DHORC 663	14-Mar	2023	106"3"	JJ Hughes-Dowd	J Lawson	L Bowles
DHORC 677	12-Sep	2023	106"3"	JJ Hughes-Dowd	L Bowles	J Lawson

Circuit Records

Lap Length 106' 3"

Qualifying	S Goodlip	12Sep23
	88.1 Laps	
Fastest Laps		
F1	S Goodlip	12Sep23
	7.53 secs	
GC	S Goodlip	12Sep23
	6.39 secs	
Race Laps		
F1	S Goodlip	12Sep23
	21.3 Laps	
GC	S Goodlip	12Sep23
	24.5 Laps	
Final Points		
5.0 Points	J Levers	10May11



DHORC 677



Top two in the Adult Championship. Simon Goodlip was the first to take six wins on Tuesday night, leading Tommy Cooper impersonator Lee Pateman after Round 19.

F1 Finals ADULT REPORT F1 Finals

Simon blitzes track records on way to 6th win!

'A' Final – **Simon Goodlip** made the Monte Carlo circuit his own on Tuesday night, breaking all five circuit records. He added an incredible 10.1 laps to the absent Angus Smith's 30Apr19 Qualifying record, leaving it at 88.1 laps. With 22 racers on the grid it would be single F1 Finals. In Qualifying he also broke both of Angus' GC records, set on the same evening in 2019, reducing the fastest lap from 6.65 to 6.39 seconds and upping the race laps record from 22.8 to 24.5 laps.

Two new F1 track records also helped him take Pole by no less than 12.8 laps from seven time Monaco winner **Nick Sismey**. He took 1.03 seconds off his own F1 fastest lap, set on 14Mar23, and added 2.5 laps to Angus 2019 record, leaving them at 7.53 seconds and 21.3 laps respectively.

Simon converted his third consecutive Pole into back to back Monaco victories, taking the win from Nick by 1.6 laps (Nick's third straight second place finish at Monaco). He also recorded six consecutive Individual Qualifying Rounds in a row for the first time in his career and now sits on six Poles in 2023 alongside **Lee Pateman**, while Angus has five. His GC fastest lap was his third overall fastest lap on the night in a row, taking him to a career total of 60, only 225 behind Lee! Lee took third just 0.4 laps behind Nick while **Phil Rees** won a re-run 'B' Final to take fourth, another lap back. His 2.5 points enabled him to leapfrog Simon into second in the DHORC Final Challenge.

While Simon's perfect 50 point haul increased his Championship lead over Lee by 16 points to 96, the latter has two scores to come, as does Angus (another 36 points back) so the last four evenings are going to be very exciting.

dharc Round 19 - ADULTS
Monaco F1 - Monte Carlo
 12 September 2023

2nd Nick Sismey	1st Simon Goodlip	3rd Lee Pateman
--------------------	----------------------	--------------------



New Member Luke Haymes (right) with brother Dan Haymes, who ran as a Non Member



Alan Stevenson won the Early Final again!

'B' Final – Despite not being able to get a full view of the circuit, as he had broken his ankle in a hovercraft crash and so had to drive from a tall chair, **Adam Turnbull** was Phil's closest challenger here. He lapped quicker than Phil, which was incredible as he couldn't see some of the track behind the tunnel, so it was guess work most of the time. To take fifth overall, 1.2 laps back, was a fantastic achievement considering. Like Adam, **Reuben Litherland** finished in the same place as his grid slot, trying to chase the former for fifth, but losing out by 0.6 laps.

Lewis Blacker maintained his lead of 2.5 points in the DHORC Final Challenge thanks to victory in the 'C' Final, now ahead of Phil rather than Simon. However he wasn't able to extend it as his guide pin fell out at the Grand Hotel hairpin on his ninth lap leaving him in seventh, two places better than he qualified.

'C' Final – **JJ Hughes-Dowd** recorded the most Final points on the night after winning the 'D' and then finishing just 0.5 laps behind Lewis here. **Dan Turnbull** again stepped down from Race Control duties to take on Lewis, JJ and **Liam Smith** in the third Final of the evening. In an incredibly close fought out contest he would finish a mere 0.1 laps behind Junior winner JJ, while Liam struggled to get his F1 on song, dropping back 2.7 laps to round out the top ten.

'D' Final – **Russell Lawson** was determined to beat 'E' Final winner, son **Jacob Lawson**. Having just seen him score 16.1 laps in his Final win, which was more laps than Russell had scored in Qualifying, he knew he had his work cut out. In the end however Russell had his best run of the night, his 15.7 laps eclipsing Jacob's 15.1 in what was the latter's 400th race start! Russell even lapped quicker than winner JJ!. These three were also joined by the F1 Ferrari of new Member **Luke Haymes** running in his very first Final. He would finish just 0.3 laps behind Jacob in 13th.

'E' Final – **Dan Hughes-Dowd** was in the middle of a group separated by just 0.5 laps in Qualifying. While Luke's 55.6 laps took him straight into the 'D', Dan's 55.3 put him on Pole for the 'E'. He however was unable to stop Jacob (55.1 laps) from taking charge of the Final by two laps. **Macaully Duston** unfortunately had to run a Club Car (we need to find his blue F1 car!) which left him 3.3 laps behind Dan.

'Early F' Final – **Alan Stevenson** was the only one available for the Early Final as Andrew Woodhouse had to take his lads home before the Finals. We therefore placed Alan on a free lane in the next Qualifying race, so he got his five races in. He was the only Member to have a PB on the night. He set the 10th fastest lap, eclipsing his 11th on 29Nov22. Andrew took home his seventh Wooden Spoon of the year. **Dan Haymes**, Luke's brother, ran as a Non-Member getting within an impressive 1.3 laps of one of our Members in his first Qualifying run, but left before the Finals.

MASTERS REPORT

Simon first to 9th victory

Simon went one better than Angus with his ninth win of the year from Nick and Phil, our smallest Masters field of the year.





Our three youngest Members, Timmy Stevenson, Jenson Woodhouse and Ellis Woodhouse below



JUNIOR REPORT

JJ's back to back Monaco wins

'A' Final – **JJ Hughes-Dowd** backed up his Monaco F1 win in March with another here, beating friend and Championship leader **Lewis Bowles** by 1.2 laps. Lewis' car seemed to stall off the line when the lights changed and then had a couple of early offs which meant he was always chasing the very consistent JJ. Despite lapping quicker Lewis couldn't make up the deficit, losing out by 1.2 laps. JJ closed the Championship standings by just four points down to 56 points, but Lewis still has a race to come! JJ is closer in the DHORC Final Challenge though, just 1.5 points separating the two.

While it was JJ's night Lewis had taken his third straight Pole increasing his career tally to 30, placing him in the top ten in the record books for the first time. Talking of records, he beat Reuben's 18Oct16 F1 fastest lap record, taking it down from 9.64 to 9.13 seconds. His 28th Club Night best race laps also takes him to eighth in the all-times.

Jacob Lawson and **Timmy Stevenson** were our only other Junior Finalists with **Jenson & Ellis Woodhouse** having to vacate the Table Tennis Room prior to the Finals, finishing in fifth and sixth respectively. Jacob came to a rest exactly a lap behind Lewis but took home his 10th career fastest lap (with his GC on Red lane in Qualifying), 10 months after his 9th on 29Nov22. Young Timmy was another 3.2 laps back, on what must be our trickiest circuit of them all, with no less than 30 six inch corners! No other circuit comes close to that! Roll on Long Beach in three weeks!



Tommy Tyco



Junior 'A' Final, Timmy (4th), winner JJ Hughes-Dowd, Lewis Bowles (2nd)
& Jacob Lawson (3rd)

Race Results



Who Came Where?

Who Scored What?




Nothing stops Adam Turnbull from slot car racing, even a broken ankle after a competitive hovercraft crash!

DERBY H:O RACING CLUB CHAMPIONSHIP RACE 677											
M = HO Master				MASTER POINTS TABLE				NM = NON MEMBER			
QUALIFYING			FINAL POSITIONS			POINTS TOTAL			FINAL POINTS		
POS	ADULT	LAPS	POS	ADULT	PTS	POS	ADULT	PTS	POS	ADULT	PTS
1	S Goodlip (M)	88.1	1	S Goodlip (M)	45	1	S Goodlip (M)	50	1	JJ Hughes-Dowd	3.5
2	N Sismey (M)	75.3	2	N Sismey (M)	38	2	N Sismey (M)	38	2	J Lawson	3.0
3	L Pateman	74.9	3	L Pateman	34	3	L Pateman	34	3	P Rees (M)	2.5
4	P Rees (M)	72.1	4	P Rees (M)	31	4	P Rees (M)	31	3	L Blacker	2.5
5	A Turnbull	72.0	5	A Turnbull	29	5	A Turnbull	29	5	S Goodlip (M)	2.0
6	R Litherland	68.4	6	R Litherland	28	6	R Litherland	28	6	N Sismey (M)	1.5
7	L Smith	66.2	7	L Blacker	27	7	L Blacker	27	6	A Turnbull	1.5
8	D Turnbull	63.2	8	JJ Hughes-Dowd	26	8	JJ Hughes-Dowd	26	6	R Lawson	1.5
9	L Blacker	62.6	9	D Turnbull	25	9	D Turnbull	25	6	D Hughes-Dowd	1.5
10	JJ Hughes-Dowd	62.2	10	L Smith	24	10	L Smith	24	10	L Pateman	1.0
11	A Stevenson	59.0	11	R Lawson	23	11	R Lawson	23	10	R Litherland	1.0
12	R Lawson	57.5	12	J Lawson	22	12	J Lawson	22	10	D Turnbull	1.0
13	A Woodhouse	57.2	13	L Haymes	21	13	L Haymes	21	10	M Dutson	1.0
14	L Haymes	55.6	14	D Hughes-Dowd	20	14	D Hughes-Dowd	20	14	L Smith	0.5
15	D Hughes-Dowd	55.3	15	M Dutson	19	15	M Dutson	19	14	L Haymes	0.5
16	J Lawson	55.1	16	A Stevenson	18	16	A Stevenson	18	16	A Stevenson	0.0
17	M Dutson	52.0	17	A Woodhouse	17	17	A Woodhouse	17	16	A Woodhouse	0.0
18	D Haymes (NM)	50.7	18	D Haymes	NM	18	D Haymes	NM	16	D Haymes	NM

DERBY H:O RACING CLUB CHAMPIONSHIP RACE 677											
QUALIFYING			FINAL POSITIONS			POINTS TOTAL			FINAL POINTS		
POS	JUNIOR	LAPS	POS	JUNIOR	PTS	POS	JUNIOR	PTS	POS	JUNIOR	PTS
1	L Bowles	63.5	1	JJ Hughes-Dowd	45	1	JJ Hughes-Dowd	45	1	JJ Hughes-Dowd	2.0
2	JJ Hughes-Dowd	62.2	2	L Bowles	38	2	L Bowles	41	2	L Bowles	1.5
3	J Lawson	55.1	3	J Lawson	34	3	J Lawson	37	3	J Lawson	1.0
4	J Woodhouse	51.7	4	T Stevenson	31	4	T Stevenson	31	4	T Stevenson	0.5
5	T Stevenson	41.5	5	J Woodhouse	29	5	J Woodhouse	29	5	J Woodhouse	0.0
6	E Woodhouse	33.3	6	E Woodhouse	28	6	E Woodhouse	28	5	E Woodhouse	0.0





Dan Turnbull did the bulk of the work at Race Control

DERBY H:O RACING CLUB CHAMPIONSHIP RACE 677													
GROUP 'C' CAR LAPS & TIMES							FORMULA 1 CAR LAPS & TIMES						
FASTEST LAPS				BEST RACE LAPS (3 MINS)			FASTEST LAPS				BEST RACE LAPS (3 MINS)		
POS	ADULT	TIME	SPEED	POS	ADULT	LAPS	POS	ADULT	TIME	SPEED	POS	ADULT	LAPS
1	S Goodlip (M)	6.39	11.337	1	S Goodlip (M)	24.5	1	S Goodlip (M)	7.53	9.621	1	S Goodlip (M)	21.3
2	L Pateman	6.70	10.812	2	L Pateman	22.4	2	L Pateman	8.45	8.573	2	N Sismey (M)	18.5
3	R Litherland	7.19	10.076	3	A Turnbull	21.9	3	A Turnbull	8.91	8.131	3	P Rees (M)	18.1
4	A Turnbull	7.33	9.883	4	R Litherland	21.7	4	N Sismey (M)	9.27	7.815	4	L Pateman	17.5
5	N Sismey (M)	7.41	9.776	5	L Smith	20.6	4	P Rees (M)	9.27	7.815	5	A Turnbull	16.9
6	L Smith	7.84	9.240	6	N Sismey (M)	20.3	6	R Litherland	9.32	7.773	6	JJ Hughes-Dowd	16.7
7	P Rees (M)	8.15	8.889	6	P Rees (M)	20.3	7	R Lawson	9.56	7.578	7	R Litherland	16.3
8	L Blacker	8.16	8.878	8	L Blacker	18.7	8	J Lawson	9.60	7.546	8	J Lawson	16.1
9	J Lawson	8.28	8.749	9	D Turnbull	17.9	9	L Smith	9.66	7.499	9	L Blacker	15.8
10	A Stevenson	8.49	8.533	10	JJ Hughes-Dowd	17.8	10	JJ Hughes-Dowd	9.69	7.476	10	R Lawson	15.7
11	R Lawson	8.53	8.493	10	A Stevenson	17.8	11	L Haymes	9.78	7.407	11	D Turnbull	15.6
12	D Turnbull	8.62	8.404	12	L Haymes	16.3	12	D Hughes-Dowd	9.86	7.347	12	A Woodhouse	15.1
13	M Dutson	8.85	8.186	13	D Hughes-Dowd	15.9	13	D Turnbull	9.87	7.340	13	A Stevenson	14.8
14	L Haymes	9.13	7.935	14	A Woodhouse	15.8	14	L Blacker	10.09	7.180	13	L Haymes	14.8
15	JJ Hughes-Dowd	9.16	7.909	15	R Lawson	15.7	15	A Stevenson	10.30	7.033	15	L Smith	14.5
16	D Hughes-Dowd	9.27	7.815	16	J Lawson	15.6	16	A Woodhouse	10.91	6.640	16	D Haymes (NM)	13.6
17	D Haymes (NM)	9.28	7.806	16	M Dutson	15.6	17	D Haymes (NM)	10.99	6.592	17	D Hughes-Dowd	13.1
18	A Woodhouse	10.38	6.979	18	D Haymes (NM)	15.0	18	M Dutson	11.73	6.176	18	M Dutson	11.5
FASTEST LAPS				BEST RACE LAPS (3 MINS)			FASTEST LAPS				BEST RACE LAPS (3 MINS)		
POS	JUNIOR	TIME	SPEED	POS	JUNIOR	LAPS	POS	JUNIOR	TIME	SPEED	POS	JUNIOR	LAPS
1	J Lawson	8.28	8.749	1	L Bowles	18.4	1	L Bowles	9.13	7.935	1	JJ Hughes-Dowd	16.7
2	L Bowles	8.92	8.121	2	JJ Hughes-Dowd	17.8	2	JJ Hughes-Dowd	9.39	7.715	2	L Bowles	15.5
3	JJ Hughes-Dowd	9.16	7.909	3	J Lawson	15.6	3	J Lawson	9.70	7.468	3	J Lawson	14.8
4	J Woodhouse	10.04	7.215	4	J Woodhouse	14.5	4	J Woodhouse	11.31	6.405	4	T Stevenson	12.9
5	T Stevenson	11.01	6.580	5	T Stevenson	13.6	5	T Stevenson	12.35	5.866	5	J Woodhouse	12.7
6	E Woodhouse	14.61	4.958	6	E Woodhouse	9.2	6	E Woodhouse	15.65	4.629	6	E Woodhouse	8.9

Reuben Litherland took 6th on the night





Great to see former Member John Litherland at Monaco. He kindly marshalled the Nouvelle Chicane all night!

DERBY HO RACING CLUB CHAMPIONSHIP RACE 677																					
Monaco F1 - 12 September 2023 - Round 19																					
QUALIFYING AND FINAL RACE RESULTS																					
CL	NAME	ROUND 1 (GC) Y		ROUND 2 (F1) G		ROUND 3 (GC) B		ROUND 4 (F1) B		QUAL	FIN	FIN	FINAL 1		FINAL 2		BEST		TOTAL		
		LAPS	TIME	LAPS	TIME	LAPS	TIME	LAPS	TIME				LAPS	POS	PTS	LAPS	TIME	LAPS		TIME	LAP
A	S Goodlip (M)	22.6	6.80	21.3	7.53	24.8	6.39	19.7	8.60	88.1	A1	2.0	19.4	8.12			24.5	6.39	107.5		
A	N Sismey (M)	19.7	7.71	18.5	9.39	20.3	7.41	16.8	9.70	75.3	A2	1.5	17.9	9.27			20.3	7.41	93.2		
A	L Pateman	19.9	7.21	16.0	8.97	22.4	6.70	16.6	8.74	74.9	A3	1.0	17.5	8.45			22.4	6.70	92.4		
A	P Rees (M)	17.6	8.82	17.4	9.35	20.3	8.15	16.8	9.65	72.1	A4	2.5	18.1	9.27	16.5	9.64	20.3	8.15	106.7		
A	A Turnbull	19.2	7.51	15.7	9.18	21.9	7.33	15.2	9.44	72.0	B2	1.5	16.9	8.91			21.9	7.33	88.9		
A	R Litherland	15.8	8.64	15.4	9.46	21.7	7.19	15.5	9.32	68.4	B3	1.0	16.3	9.47			21.7	7.19	84.7		
A	L Smith	17.6	8.55	13.5	10.38	20.6	7.84	14.5	9.66	66.2	C4	0.5	12.6	10.02			20.6	7.84	78.8		
A	D Turnbull	17.1	9.44	15.6	10.14	17.9	8.62	12.6	12.29	63.2	C3	1.0	15.2	9.87			17.9	8.62	78.4		
A	L Blacker	15.4	9.61	14.3	11.33	18.7	8.16	14.2	11.30	62.6	B4	2.5	15.8	10.28	9.4	10.09	18.7	8.16	87.8		
A	JJ Hughes-Dowd	16.3	9.33	14.5	9.96	17.8	9.16	13.6	11.44	62.2	C2	3.5	16.7	9.69	15.3	9.96	17.8	9.16	32.0		
A	A Stevenson	14.7	10.31	14.7	10.30	17.8	8.49	11.8	10.99	59.0	F1		14.8	10.41			17.8	8.49	73.8		
A	R Lawson	15.7	9.78	14.4	10.31	15.6	8.53	11.8	12.28	57.5	D2	1.5	15.7	9.56			15.7	8.53	73.2		
A	A Woodhouse	13.5	10.45	15.1	10.91	15.8	10.38	12.8	11.42	57.2	F2						15.8	10.38	57.2		
A	L Haymes	11.8	10.82	14.6	10.10	16.3	9.13	12.9	9.78	55.6	D4	0.5	14.8	9.82			16.3	9.13	70.4		
A	D Hughes-Dowd	15.8	9.27	12.8	9.86	15.9	10.00	10.8	12.16	55.3	E2	1.5	13.1	11.80			15.9	9.27	68.4		
A	J Lawson	11.0	10.23	14.8	9.70	15.6	8.28	13.7	10.59	55.1	D3	3.0	16.1	9.60	15.1	10.32	16.1	8.28	31.2		
A	M Dutson	13.8	10.27	11.5	11.73	15.6	8.85	11.1	14.46	52.0	E3	1.0	9.8	14.26			15.6	8.85	61.8		
AS	D Haymes	10.6	15.00	13.6	10.99	15.0	9.28	11.5	13.12	50.7	G1						15.0	9.28	50.7		
J	L Bowles	16.0	9.92	14.8	10.92	18.4	8.92	14.3	10.88	63.5	A2	1.5	15.5	9.13			18.4	8.92	79.0		
J	JJ Hughes-Dowd	16.3	9.33	14.5	9.96	17.8	9.16	13.6	11.44	62.2	A1	2.0	16.7	9.39			17.8	9.16	78.9		
J	J Lawson	11.0	10.23	14.8	9.70	15.6	8.28	13.7	10.59	55.1	A3	1.0	14.5	10.31			15.6	8.28	69.6		
J	J Woodhouse	12.3	11.18	12.7	11.31	14.5	10.04	12.2	12.30	51.7	B1						14.5	10.04	51.7		
J	T Stevenson	10.7	13.92	12.9	12.35	13.6	11.01	4.3	13.88	41.5	A4	0.5	11.3	14.30			13.6	11.01	52.8		
J	E Woodhouse	7.6	14.92	8.9	15.65	9.2	14.61	7.6	16.46	33.3	B2						9.2	14.61	33.3		
TOTAL FEET													180,880.0				TOTAL LAPS			1,702.4	



A job change means we will now see more of Liam Smith, which is great!



With Liam on site best mate Macaully Dutson was also back HO racing – great stuff.

Everyone's
Best Results
At This Circuit



What are my Best Scores?
Who Have I Beaten?



Hope you're not eating all those biscuits Jacob?

No dad, I'm Marshalling

Thanks again to Russell Lawson for the biscuits and Jacob for distributing them!

Monaco Best Off Chart 1 (Adults)

Qualifying					Open Wheel Race Laps					Enclosed Wheel Race Laps							
Pos	Adult	Laps	W/D	MPH	Date	Pos	Adult	Laps	W/D	MPH	Date	Pos	Adult	Laps	W/D	MPH	Date
1	S Goodlip	88.1	D	8.864	12-Sep-23	1	S Goodlip	21.3	D	8.572	12-Sep-23	1	S Goodlip	24.5	D	9.860	12-Sep-23
2	A Smith	78.0	D	7.848	30-Apr-19	2	A Smith	18.8	D	7.566	30-Apr-19	2	A Smith	22.8	D	9.176	30-Apr-19
3	N Sismey	75.3	D	7.576	12-Sep-23	3	N Sismey	18.5	D	7.446	12-Sep-23	3	L Pateman	22.6	D	9.096	30-Apr-19
4	L Pateman	74.9	D	7.536	12-Sep-23	4	P Rees	18.1	D	7.285	12-Sep-23	4	A Turnbull	21.9	D	8.814	12-Sep-23
5	P Rees	72.1	D	7.254	12-Sep-23	5	L Pateman	17.5	D	7.043	12-Sep-23	5	R Litherland	21.7	D	8.733	12-Sep-23
6	A Turnbull	72.0	D	7.244	12-Sep-23	6	A Turnbull	16.9	D	6.802	12-Sep-23	6	C Bowles	21.1	D	8.492	14-Mar-23
7	D Garbett	71.6	D	7.204	30-Apr-19	7	JJ Hughes-Dowd	16.7	D	6.721	12-Sep-23	7	N Sismey	21.0	D	8.452	14-Mar-23
8	C Bowles	71.4	D	7.184	14-Mar-23	8	D Garbett	16.6	D	6.681	30-Apr-19	8	P Rees	20.9	D	8.411	30-Apr-19
9	J Lymer	68.5	D	6.892	30-Apr-19	8	C Bowles	16.6	D	6.681	30-Apr-19	9	D Garbett	20.6	D	8.291	30-Apr-19
10	R Litherland	68.4	D	6.882	12-Sep-23	10	A Davies	16.3	W	6.560	18-Oct-16	9	L Smith	20.6	D	8.291	12-Sep-23
11	L Smith	66.2	D	6.661	12-Sep-23	10	J Lymer	16.3	D	6.560	30-Apr-19	11	J Lymer	19.3	D	7.768	30-Apr-19
12	G Peach	65.6	D	6.600	30-Apr-19	10	R Litherland	16.3	D	6.560	12-Sep-23	11	G Peach	19.3	D	7.768	30-Apr-19
13	D Turnbull	63.2	D	6.359	12-Sep-23	13	J Lawson	16.1	D	6.480	12-Sep-23	13	L Blacker	18.7	D	7.526	12-Sep-23
14	L Blacker	62.6	D	6.299	12-Sep-23	14	D Turnbull	16.0	D	6.439	14-Mar-23	14	D Turnbull	17.9	D	7.204	12-Sep-23
15	JJ Hughes-Dowd	62.2	D	6.258	12-Sep-23	15	G Peach	15.8	D	6.359	30-Apr-19	15	JJ Hughes-Dowd	17.8	D	7.164	12-Sep-23
16	A Davies	60.1	W	6.047	18-Oct-16	15	L Blacker	15.8	D	6.359	12-Sep-23	15	A Stevenson	17.8	D	7.164	12-Sep-23
17	J Sismey	59.5	W	5.987	18-Oct-16	17	R Lawson	15.7	D	6.319	12-Sep-23	17	R Lawson	17.7	D	7.124	14-Mar-23
18	R Lawson	59.4	D	5.977	14-Mar-23	18	L Smith	15.5	D	6.238	14-Mar-23	18	D Edwards	17.1	D	6.882	30-Apr-19
19	A Stevenson	59.0	D	5.936	12-Sep-23	19	J Sismey	15.4	W	6.198	18-Oct-16	18	K Alcock	17.1	D	6.882	30-Apr-19
20	A Woodhouse	57.2	D	5.755	12-Sep-23	20	A Woodhouse	15.1	D	6.077	12-Sep-23	20	J Lamb	16.3	D	6.560	30-Apr-19
21	L Haymes	55.6	D	5.594	12-Sep-23	21	A Stevenson	14.8	D	5.956	12-Sep-23	20	L Haymes	16.3	D	6.560	12-Sep-23
22	J Lawson	53.9	D	5.423	14-Mar-23	21	L Haymes	14.8	D	5.956	12-Sep-23	22	D Hughes-Dowd	15.9	D	6.399	12-Sep-23
23	J Lamb	53.2	D	5.353	30-Apr-19	23	K Alcock	14.7	D	5.916	30-Apr-19	23	J Lawson	15.6	D	6.278	12-Sep-23
24	K Alcock	52.6	D	5.292	30-Apr-19	24	D Hughes-Dowd	14.4	D	5.795	14-Mar-23	23	M Dutson	15.6	D	6.278	12-Sep-23
25	D Edwards	52.5	D	5.282	30-Apr-19	25	D Latham	13.9	D	5.594	14-Mar-23	25	A Davies	14.7	W	5.916	18-Oct-16
25	L Williamson	52.5	D	5.282	30-Apr-19	26	R Masters	13.2	W	5.313	18-Oct-16	25	J Sismey	14.7	W	5.916	18-Oct-16
27	M Dutson	52.0	D	5.232	12-Sep-23	27	J Lamb	12.9	W	5.192	18-Oct-16	27	L Williamson	14.5	D	5.836	30-Apr-19
28	D Hughes-Dowd	50.5	D	5.081	14-Mar-23	28	D Edwards	12.7	W	5.111	18-Oct-16	28	M Martinez	13.8	D	5.554	30-Apr-19
28	D Latham	50.5	D	5.081	14-Mar-23	29	L Williamson	12.4	D	4.991	30-Apr-19	29	A Woodhouse	13.7	D	5.514	14-Mar-23
30	M Martinez	48.9	D	4.920	30-Apr-19	30	M Martinez	11.5	D	4.628	30-Apr-19	30	D Latham	12.4	D	4.991	14-Mar-23
31	R Masters	48.8	W	4.910	18-Oct-16	30	M Dutson	11.5	D	4.628	12-Sep-23	31	R Masters	12.2	W	4.910	18-Oct-16
32	S Smith	38.0	W	3.823	18-Oct-16	32	S Smith	10.1	W	4.065	18-Oct-16	32	S Smith	10.1	W	4.065	18-Oct-16



Luke's splendid new Ferrari 512 LM finished earlier that afternoon by Phil Rees

Monaco Best Off Chart 1 (Juniors)

Qualifying				Open Wheel Race Laps				Enclosed Wheel Race Laps						
Pos	Junior	Laps	MPH	Date	Pos	Junior	Laps	MPH	Date	Pos	Junior	Laps	MPH	Date
1	A Turnbull	70.2	7.063	30-Apr-19	1	A Turnbull	17.2	6.922	30-Apr-19	1	R Litherland	19.4	7.808	18-Oct-16
2	L Bowles	63.5	6.389	12-Sep-23	2	JJ Hughes-Dowd	16.7	6.721	12-Sep-23	1	A Turnbull	19.4	7.808	30-Apr-19
3	JJ Hughes-Dowd	62.2	6.258	12-Sep-23	3	F Holmes	15.7	6.319	18-Oct-16	3	L Bowles	18.4	7.405	12-Sep-23
4	R Litherland	61.8	6.218	18-Oct-16	4	L Bowles	15.5	6.238	12-Sep-23	4	JJ Hughes-Dowd	17.8	7.164	12-Sep-23
5	F Holmes	60.5	6.087	18-Oct-16	5	J Lawson	14.8	5.956	12-Sep-23	5	F Holmes	17.6	7.083	18-Oct-16
6	J Lawson	55.1	5.544	12-Sep-23	6	L Turnbull	14.4	5.795	30-Apr-19	6	J Martinez	16.9	6.802	30-Apr-19
7	L Turnbull	53.9	5.423	30-Apr-19	7	R Litherland	14.3	5.755	18-Oct-16	7	L Turnbull	16.2	6.520	30-Apr-19
8	J Woodhouse	51.7	5.202	12-Sep-23	8	G Reyes-England	13.0	5.232	18-Oct-16	8	J Lawson	15.6	6.278	12-Sep-23
9	G Reyes-England	48.4	4.870	30-Apr-19	9	T Stevenson	12.9	5.192	12-Sep-23	9	G Reyes-England	15.5	6.238	30-Apr-19
10	J Elmore	46.3	4.658	18-Oct-16	10	J Woodhouse	12.8	5.152	14-Mar-23	10	J Elmore	15.1	6.077	18-Oct-16
11	D Paul	44.7	4.498	18-Oct-16	11	J Martinez	11.8	4.749	30-Apr-19	11	J Woodhouse	14.5	5.836	12-Sep-23
12	J Martinez	43.3	4.357	30-Apr-19	12	E Woodhouse	11.6	4.669	14-Mar-23	12	T Stevenson	13.6	5.473	12-Sep-23
13	S Bowman	41.9	4.216	30-Apr-19	13	D Paul	11.5	4.628	18-Oct-16	13	D Paul	13.3	5.353	18-Oct-16
14	T Stevenson	41.5	4.176	12-Sep-23	14	J Elmore	11.2	4.508	18-Oct-16	14	E Woodhouse	11.8	4.749	14-Mar-23
15	E Woodhouse	40.9	4.115	14-Mar-23	15	H Smith	10.8	4.347	18-Oct-16	15	S Bowman	11.5	4.628	30-Apr-19
16	H Smith	38.7	3.894	18-Oct-16	16	S Bowman	10.2	4.105	30-Apr-19	16	H Smith	10.3	4.145	18-Oct-16
17	S Martinez	22.6	2.274	30-Apr-19	17	S Martinez	5.4	2.173	30-Apr-19	17	S Martinez	6.8	2.737	30-Apr-19



Andrew Woodhouse raced alongside son's Jenson and Ellis in Qualifying

Monaco Best Off Chart 2 (Adults)

Open Wheel Fastest Laps						Enclosed Wheel Fastest Laps						Final Points			
Pos	Adult	Sec	W/D	MPH	Date	Pos	Adult	Sec	W/D	MPH	Date	Pos	Adult	PTS	Date
1	S Goodlip	7.53	D	9.621	12-Sep-23	1	S Goodlip	6.39	D	11.337	12-Sep-23	1	P Rees	4.0	18-Oct-16
2	L Pateman	8.45	D	8.573	12-Sep-23	2	A Smith	6.65	D	10.894	30-Apr-19	2	JJ Hughes-Dowd	3.5	12-Sep-23
3	A Smith	8.63	D	8.394	30-Apr-19	3	L Pateman	6.70	D	10.812	12-Sep-23	3	R Lawson	3.0	18-Oct-16
4	A Turnbull	8.91	D	8.131	12-Sep-23	4	R Litherland	7.19	D	10.076	12-Sep-23	3	L Pateman	3.0	30-Apr-19
5	A Davies	9.05	W	8.005	18-Oct-16	5	A Turnbull	7.33	D	9.883	12-Sep-23	3	L Smith	3.0	14-Mar-23
6	C Bowles	9.07	D	7.987	14-Mar-23	6	N Sismey	7.36	D	9.843	14-Mar-23	3	D Hughes-Dowd	3.0	14-Mar-23
7	J Sismey	9.20	W	7.874	18-Oct-16	7	C Bowles	7.68	D	9.433	14-Mar-23	3	J Lawson	3.0	12-Sep-23
8	N Sismey	9.25	D	7.832	30-Apr-19	8	D Garbett	7.71	D	9.396	30-Apr-19	8	D Turnbull	2.5	14-Mar-23
9	D Garbett	9.29	D	7.798	30-Apr-19	9	L Smith	7.84	D	9.240	12-Sep-23	8	L Blacker	2.5	12-Sep-23
10	R Litherland	9.32	D	7.773	12-Sep-23	10	G Peach	7.94	D	9.124	30-Apr-19	10	A Smith	2.0	30-Apr-19
11	P Rees	9.40	D	7.707	30-Apr-19	11	P Rees	7.98	D	9.078	30-Apr-19	10	S Goodlip	2.0	14-Mar-23
12	JJ Hughes-Dowd	9.41	D	7.699	14-Mar-23	12	L Blacker	8.16	D	8.878	12-Sep-23	12	N Sismey	1.5	18-Oct-16
13	L Smith	9.56	D	7.578	14-Mar-23	13	J Lymer	8.19	D	8.845	30-Apr-19	12	J Lamb	1.5	18-Oct-16
13	R Lawson	9.56	D	7.578	12-Sep-23	14	J Lawson	8.28	D	8.749	12-Sep-23	12	A Turnbull	1.5	30-Apr-19
15	J Lawson	9.60	D	7.546	12-Sep-23	15	A Stevenson	8.49	D	8.533	12-Sep-23	12	K Alcock	1.5	30-Apr-19
16	L Haymes	9.78	D	7.407	12-Sep-23	16	R Lawson	8.53	D	8.493	12-Sep-23	12	C Bowles	1.5	14-Mar-23
17	D Hughes-Dowd	9.86	D	7.347	12-Sep-23	17	D Turnbull	8.62	D	8.404	12-Sep-23	12	R Litherland	1.5	14-Mar-23
18	D Turnbull	9.87	D	7.340	12-Sep-23	18	D Edwards	8.69	D	8.336	30-Apr-19	12	D Latham	1.5	14-Mar-23
19	L Blacker	10.09	D	7.180	12-Sep-23	19	M Dutson	8.85	D	8.186	12-Sep-23	19	A Davies	1.0	18-Oct-16
20	G Peach	10.10	D	7.173	30-Apr-19	20	K Alcock	8.88	D	8.158	30-Apr-19	19	D Edwards	1.0	18-Oct-16
21	A Stevenson	10.30	D	7.033	12-Sep-23	21	L Haymes	9.13	D	7.935	12-Sep-23	19	D Garbett	1.0	30-Apr-19
22	J Lymer	10.32	D	7.020	30-Apr-19	22	JJ Hughes-Dowd	9.16	D	7.909	12-Sep-23	19	G Peach	1.0	14-Mar-23
23	K Alcock	10.36	D	6.993	30-Apr-19	23	D Hughes-Dowd	9.27	D	7.815	12-Sep-23	19	M Dutson	1.0	12-Sep-23
24	D Edwards	10.64	D	6.809	30-Apr-19	24	A Davies	10.07	W	7.194	18-Oct-16	24	J Sismey	0.5	18-Oct-16
25	A Woodhouse	10.92	D	6.634	14-Mar-23	25	L Williamson	10.18	D	7.116	30-Apr-19	24	R Masters	0.5	18-Oct-16
26	D Latham	10.94	D	6.622	14-Mar-23	26	M Martinez	10.19	D	7.109	30-Apr-19	24	L Williamson	0.5	18-Oct-16
27	R Masters	11.05	W	6.556	18-Oct-16	27	A Woodhouse	10.38	D	6.979	14-Mar-23	24	J Lymer	0.5	30-Apr-19
28	J Lamb	11.14	W	6.503	18-Oct-16	28	J Sismey	10.70	W	6.770	18-Oct-16	24	L Haymes	0.5	12-Sep-23
29	M Martinez	11.50	D	6.299	30-Apr-19	29	J Lamb	11.35	W	6.383	18-Oct-16	29	M Martinez	0.0	30-Apr-19
30	M Dutson	11.73	D	6.176	12-Sep-23	30	D Latham	12.07	D	6.002	14-Mar-23	29	A Stevenson	0.0	14-Mar-23
31	L Williamson	11.76	D	6.160	30-Apr-19	31	R Masters	12.61	W	5.745	18-Oct-16	29	A Woodhouse	0.0	14-Mar-23
32	S Smith	14.01	D	5.171	18-Oct-16	32	S Smith	14.04	D	5.160	18-Oct-16	29	S Smith	0.0	18-Oct-16



Monaco Best Off Chart 2 (Juniors)

Open Wheel Fastest Laps					Enclosed Wheel Fastest Laps					Final Points			
Pos	Junior	Sec	MPH	Date	Pos	Junior	Sec	MPH	Date	Pos	Junior	PTS	Date
1	L Bowles	9.13	7.935	12-Sep-23	1	A Turnbull	7.76	9.335	30-Apr-19	1	G Reyes-England	3.0	18-Oct-16
2	JJ Hughes-Dowd	9.39	7.715	12-Sep-23	2	J Lawson	8.28	8.749	12-Sep-23	1	A Turnbull	3.0	30-Apr-19
3	R Litherland	9.64	7.515	18-Oct-16	3	L Bowles	8.66	8.365	14-Mar-23	1	J Martinez	3.0	30-Apr-19
4	F Holmes	9.66	7.499	18-Oct-16	4	R Litherland	8.80	8.232	18-Oct-16	4	J Woodhouse	2.5	14-Mar-23
5	J Lawson	9.70	7.468	12-Sep-23	5	F Holmes	9.08	7.978	18-Oct-16	5	F Holmes	2.0	18-Oct-16
6	A Turnbull	9.94	7.288	30-Apr-19	6	JJ Hughes-Dowd	9.16	7.909	12-Sep-23	5	JJ Hughes-Dowd	2.0	14-Mar-23
7	J Woodhouse	10.60	6.834	14-Mar-23	7	J Martinez	9.46	7.658	30-Apr-19	7	R Litherland	1.5	18-Oct-16
8	L Turnbull	10.87	6.665	30-Apr-19	8	J Elmore	9.74	7.438	18-Oct-16	7	D Paul	1.5	18-Oct-16
9	J Martinez	11.15	6.497	30-Apr-19	8	G Reyes-England	9.74	7.438	30-Apr-19	7	L Turnbull	1.5	30-Apr-19
10	D Paul	12.18	5.948	18-Oct-16	10	L Turnbull	9.88	7.332	30-Apr-19	7	J Lawson	1.5	14-Mar-23
11	T Stevenson	12.35	5.866	12-Sep-23	11	J Woodhouse	10.04	7.215	12-Sep-23	7	E Woodhouse	1.5	14-Mar-23
12	H Smith	12.40	5.842	18-Oct-16	12	T Stevenson	11.01	6.580	12-Sep-23	7	L Bowles	1.5	12-Sep-23
13	G Reyes-England	12.60	5.749	18-Oct-16	13	D Paul	11.33	6.394	18-Oct-16	13	H Smith	1.0	18-Oct-16
14	E Woodhouse	13.13	5.517	14-Mar-23	14	S Bowman	12.04	6.017	30-Apr-19	13	S Bowman	1.0	30-Apr-19
15	J Elmore	13.48	5.374	18-Oct-16	15	H Smith	12.07	6.002	18-Oct-16	13	T Stevenson	1.0	14-Mar-23
16	S Bowman	13.53	5.354	30-Apr-19	16	E Woodhouse	12.11	5.982	14-Mar-23	16	S Martinez	0.5	30-Apr-19
17	S Martinez	26.11	2.775	30-Apr-19	17	S Martinez	19.32	3.750	30-Apr-19	16	J Elmore	0.5	18-Oct-16



Adult E Final – Macaully (15th), winner Jacob and Dan Hughes-Dowd (14th)



Championship Tables



Those All Important
Points!



Adult D Final – Luke (13th), Russell (11th), winner JJ and fast starter Jacob (12th)

DHORC Championship 2023				
Pos	Competitor Name	Total	Best (75%)	Diff
	(Adult)	Scores	Scores	
1	S Goodlip (M)	732	732	
2	L Pateman	636	636	96
3	A Smith (M)	600	600	36
4	N Sismey (M)	580	580	20
5	A Turnbull	570	570	10
6	P Rees (M)	536	536	34
7	L Blacker	469	469	67
8	C Bowles	441	441	28
9	D Turnbull	432	432	9
10	JJ Hughes-Dowd	420	420	12
11	D Hughes-Dowd	338	338	82
12	S Gray (M)	337	337	1
13	D Latham	305	305	32
14	L Bowles	284	284	21
15	R Litherland	283	283	1
16	A Woodhouse	268	268	15
17	G Peach (M)	267	267	1
18	S Smith	242	242	25
19	H Smith	230	230	12
20	R Lawson	179	179	51
21	A Stevenson	174	174	5
22	L Smith	154	154	20
23	M Dutson	131	131	23
24	J Lawson	119	119	12
25	A Thompson	93	93	26
26	D Garbett (M)	49	49	44
26	L Haymes	21	21	28
Pos	(Juniors)	Total	75%	Diff
1	L Bowles	814	814	
2	JJ Hughes-Dowd	758	758	56
3	J Woodhouse	487	487	271
4	E Woodhouse	409	409	78
5	H Smith	372	372	37
6	T Stevenson	357	357	15
7	J Lawson	212	212	145
8	J Thomson	191	191	21
9	E Doyle	97	97	94
Pos	(Masters)	Total	75%	Diff
1	S Goodlip (M)	818	818	
2	A Smith (M)	691	691	127
3	N Sismey (M)	663	663	28
4	P Rees (M)	633	633	30
5	S Gray (M)	453	453	180
6	G Peach (M)	304	304	149
7	D Garbett (M)	57	57	247

DHORC Challenge 2023				
Pos	Competitor Name	Wins	Results	
	(Adult)		(27) Points	Turn Up Rate
1	L Blacker	8	42.0	100.00%
2	P Rees (M)	9	39.5	100.00%
3	S Goodlip (M)	10	39.0	100.00%
4	A Turnbull	4	35.0	100.00%
5	D Hughes-Dowd	4	34.5	89.47%
6	N Sismey (M)	6	33.5	100.00%
7	L Pateman	7	31.5	89.47%
8	A Smith (M)	7	30.5	89.47%
8	JJ Hughes-Dowd	4	30.5	100.00%
10	D Turnbull	3	30.0	89.47%
11	C Bowles	1	26.5	84.21%
12	S Gray (M)	3	25.5	78.95%
13	G Peach (M)	7	21.5	52.63%
13	H Smith	4	21.5	57.89%
15	L Bowles	2	21.0	66.67%
15	D Latham	2	21.0	77.78%
17	S Smith	2	18.5	57.89%
17	R Litherland	4	18.5	52.63%
19	L Smith	1	15.5	40.00%
20	J Lawson	3	11.5	35.29%
21	A Woodhouse	2	11.0	77.78%
22	M Dutson	0	9.5	41.18%
23	R Lawson	1	8.0	58.82%
24	D Garbett (M)	0	1.5	10.53%
25	L Haymes	0	0.5	100.00%
26	A Stevenson	0	0.0	52.63%
26	A Thompson	0	0.0	33.33%
Pos	(Junior)	Wins	Points	Rate
1	L Bowles	13	39.5	94.74%
2	JJ Hughes-Dowd	5	38.0	100.00%
3	J Woodhouse	4	26.5	77.78%
4	H Smith	1	20.0	57.89%
5	E Woodhouse	0	19.0	77.78%
6	J Thomson	5	15.0	33.33%
7	T Stevenson	2	13.5	63.16%
8	J Lawson	0	7.5	35.29%
9	E Doyle	0	1.5	16.67%



Adult 'C' Final – JJ (8th), Dan (9th), Liam (10th) and winner Lewis Blacker



DHORC Championship 2023																											
Pos	Competitor Name (Adult)	MIA F1	INT GC	CP F1	CP GC	MON F1	LB GC	ZAN F1	ZAN GC	MAS F1	MIA GC	INT F1	INT GC	DO FIV	DO GCB	DO F1T	DO GCV	CP F1	CP GC	MON F1	Total	Best (75%)	Diff				
		10-Jan	31-Jan	21-Feb	21-Feb	14-Mar	04-Apr	02-May	02-May	23-May	27-May	18-Jun	18-Jul	25-Jul	25-Jul	25-Jul	25-Jul	08-Aug	08-Aug	12-Sep	27	20					
1	S Goodlip (M)	29	38	31	45	49	45	38	38	35	34	48	42	31	47	38	15	36	43	50	732	732	96				
2	L Pateman	49	31	29	41	32	40	39	48	49	40	DNS	DNS	19	47	50	38	38	31	34	636	636	36				
3	A Smith (M)	39	45	48	33	34	34	31	30	DNS	48	46	22	26	18	29	34	45	DNS	DNS	600	600	36				
4	N Slamey (M)	27	29	34	34	38	34	28	31	27	27	34	31	24	24	47	16	28	29	38	580	580	20				
5	A Turnbull	28	34	29	23	28	28	27	26	38	28	28	34	36	27	17	38	45	27	29	570	570	10				
6	P Rees (M)	34	26	38	27	27	27	45	29	26	31	27	19	24	21	18	29	28	31	31	536	536	34				
7	L Blacker	23	21	22	24	18	22	23	25	25	25	25	26	26	21	34	34	22	26	27	469	469	67				
8	C Bowles	26	28	DNS	DNS	29	26	26	34	28	29	29	28	28	20	23	23	25	DNS	DNS	441	441	28				
9	D Turnbull	22	25	25	25	24	25	25	24	26	23	26	28	29	25	29	26	DNS	DNS	25	432	432	9				
10	JJ Hughes-Dowd	19	16	18	22	23	20	24	23	22	22	21	24	24	17	27	25	24	23	26	420	420	12				
11	D Hughes-Dowd	20	17	19	17	19	17	22	19	23	20	23	21	22	17	23	19	DNS	DNS	20	338	338	82				
12	S Gray (M)	21	22	24	19	DNS	19	21	21	20	19	24	23	27	31	29	17	DNS	DNS	DNS	337	337	1				
13	D Latham	DNS	18	23	18	17	DNS	DNS	DNS	21	17	22	22	17	29	25	28	27	21	DNS	305	305	32				
14	L Bowles	DNS	23	21	26	DNS	23	DNS	DNS	DNS	21	25	25	16	23	17	31	26	24	DNS	284	284	21				
15	R Litherland	31	DNS	26	29	26	29	DNS	DNS	24	31	DNS	DNS	DNS	DNS	DNS	DNS	25	34	28	283	283	1				
16	A Woodhouse	DNS	14	DNS	DNS	16	15	DNS	DNS	15	15	19	19	20	34	24	22	19	19	17	268	268	15				
17	G Peach (M)	24	27	28	28	25	24	29	27	31	24	DNS	DNS	DNS	DNS	DNS	DNS	DNS	DNS	267	267	1					
18	S Smith	18	20	DNS	DNS	DNS	DNS	20	20	19	DNS	DNS	DNS	47	19	18	21	20	20	DNS	242	242	25				
19	H Smith	17	19	DNS	DNS	DNS	DNS	19	22	18	DNS	DNS	DNS	26	19	26	21	21	22	DNS	230	230	12				
20	R Lawson	DNS	DNS	20	20	21	18	DNS	DNS	DNS	21	DNS	DNS	14	14	14	14	DNS	DNS	23	179	179	51				
21	A Stevenson	16	DNS	DNS	DNS	15	16	18	18	17	16	20	20	DNS	DNS	DNS	DNS	DNS	DNS	18	174	174	5				
22	L Smith	DNS	DNS	DNS	DNS	22	DNS	DNS	DNS	DNS	DNS	DNS	DNS	28	22	31	27	DNS	DNS	24	154	154	20				
23	M Dutton	DNS	DNS	16	16	DNS	DNS	DNS	DNS	DNS	DNS	DNS	DNS	19	15	22	24	DNS	DNS	19	131	131	23				
24	J Lawson	DNS	DNS	17	21	20	21	DNS	DNS	DNS	18	DNS	DNS	DNS	DNS	DNS	DNS	DNS	DNS	22	119	119	12				
25	A Thompson	DNS	15	DNS	DNS	DNS	14	17	17	16	14	DNS	DNS	DNS	DNS	DNS	DNS	DNS	DNS	DNS	93	93	26				
26	D Garbett (M)	25	24	DNS	DNS	DNS	DNS	DNS	DNS	DNS	DNS	DNS	DNS	DNS	DNS	DNS	DNS	DNS	DNS	DNS	49	49	44				
26	L Haymes (Juniors)	DNS	DNS	DNS	DNS	DNS	DNS	DNS	DNS	DNS	DNS	DNS	DNS	DNS	DNS	DNS	DNS	DNS	DNS	21	21	28					
Pos		659	660	661	662	663	664	665	666	667	668	669	670	671	672	673	674	675	676	677	Total	75%	Diff				
1	L Bowles	49	47	50	50	35	47	35	48	DNS	47	48	50	38	47	50	47	37	48	41	814	814	56				
2	JJ Hughes-Dowd	39	35	38	38	48	35	46	40	49	41	38	40	38	29	34	38	47	40	45	758	758	271				
3	J Woodhouse	DNS	28	DNS	DNS	31	29	DNS	DNS	38	34	36	34	47	40	47	32	31	31	29	487	487	271				
4	E Woodhouse	DNS	27	DNS	DNS	29	27	DNS	DNS	28	27	29	29	34	32	29	32	29	29	28	409	409	78				
5	H Smith	34	32	DNS	DNS	DNS	DNS	38	34	32	DNS	DNS	DNS	31	34	31	34	38	34	DNS	372	372	37				
6	T Stevenson	31	DNS	31	31	28	28	29	29	28	28	31	31	DNS	DNS	DNS	DNS	DNS	DNS	31	357	357	15				
7	J Lawson	DNS	DNS	34	34	39	39	DNS	DNS	DNS	29	DNS	DNS	DNS	DNS	DNS	DNS	DNS	DNS	37	212	212	145				
8	J Thomson	DNS	29	DNS	DNS	DNS	32	34	31	34	31	DNS	DNS	DNS	DNS	DNS	DNS	DNS	DNS	DNS	191	191	21				
9	E Doyle (Masters)	DNS	39	29	29	DNS	DNS	DNS	DNS	DNS	DNS	DNS	DNS	DNS	DNS	DNS	DNS	DNS	DNS	DNS	97	97	94				
Pos		659	660	661	662	663	664	665	666	667	668	669	670	671	672	673	674	675	676	677	Total	75%	Diff				
1	S Goodlip (M)	35	42	31	46	50	47	43	46	48	40	48	42	49	47	38	30	43	43	50	818	818	127				
2	A Smith (M)	48	46	50	38	34	37	35	35	DNS	48	40	46	31	34	32	47	45	45	DNS	691	691	127				
3	N Slamey (M)	31	34	34	38	38	38	29	38	32	34	34	34	34	32	47	33	31	34	38	663	663	28				
4	P Rees (M)	39	29	38	29	31	31	45	34	35	31	31	31	30	31	31	38	34	31	34	633	633	30				
5	S Gray (M)	27	27	28	28	DNS	28	28	28	28	28	29	29	38	38	34	34	DNS	DNS	DNS	453	453	30				
6	G Peach (M)	28	31	29	31	29	29	31	29	38	29	DNS	DNS	DNS	DNS	DNS	DNS	DNS	DNS	DNS	304	304	149				
7	D Garbett (M)	29	28	DNS	DNS	DNS	DNS	DNS	DNS	DNS	DNS	DNS	DNS	DNS	DNS	DNS	DNS	DNS	DNS	DNS	57	57	247				



Adult 'B' Final – Lewis (7th), Adam still took 5th while seated, winner Phil with Reuben in 6th



Competitor		DHORC Final Challenge 2023																				Results	
Pos	Name	Wins	MIA F1	INT GC	CP F1	CP GC	MON F1	LB GC	ZAN F1	ZAN GC	NAS F1	MIA GC	INT F1	INT GC	DO FIV	DO GCB	DO FIT	DO GCV	CP F1	CP GC	MON F1	Points	Rate
	(Adult)		10-Jan	31-Jan	21-Feb	21-Feb	14-Mar	04-Apr	02-May	02-May	23-May	27-Jun	18-Jul	18-Jul	25-Jul	25-Jul	25-Jul	25-Jul	18-Jul	08-Aug	12-Sep	(28)	
1	L Blacker	6	1.5	0.5	3.0	6.5	0.5	1.0	3.5	1.0	3.0	1.0	3.0	1.5	2.0	3.5	3.0	3.0	1.0	1.5	2.5	42.0	100.00%
2	P Rees (M)	9	3.0	3.5	1.5	0.5	2.5	0.5	4.0	1.5	1.5	1.5	2.5	0.5	1.0	2.5	3.0	1.0	1.5	5.0	2.5	39.5	100.00%
3	S Goodlip (M)	10	3.5	1.5	4.5	2.0	2.0	1.0	1.5	1.0	1.0	1.0	2.0	1.5	3.0	4.0	4.0	0.5	0.5	1.5	2.0	39.0	100.00%
4	A Turnbull	4	1.0	3.0	1.5	1.5	1.0	1.0	0.5	3.5	1.5	1.5	3.0	1.0	3.0	3.0	1.5	3.5	2.0	0.5	1.5	35.0	100.00%
5	D Hughes-Dowd	4	3.5	1.5	3.0	1.5	3.0	1.5	1.0	1.0	3.5	1.5	1.5	0.5	2.0	1.5	3.5	3.0	DNS	DNS	1.5	34.5	89.47%
6	N Sismey (M)	6	0.5	1.5	1.0	1.0	1.5	3.0	1.0	2.5	0.5	2.5	1.0	2.5	4.0	2.0	4.0	1.0	1.0	1.5	1.5	33.5	100.00%
7	L Pateman	7	2.0	0.5	0.5	1.5	2.5	1.5	1.5	2.0	2.0	1.5	DNS	DNS	1.0	4.0	2.0	4.0	3.5	0.5	1.0	31.5	89.47%
8	A Smith (M)	7	1.5	2.0	2.0	2.5	1.0	0.5	0.5	3.0	DNS	2.0	1.5	2.0	2.0	3.0	0.5	3.5	1.0	2.0	DNS	30.5	89.47%
8	JJ Hughes-Dowd	4	1.0	1.0	0.5	1.0	1.5	1.5	2.5	1.5	1.0	1.0	1.5	2.5	4.0	1.5	2.0	2.0	0.5	1.5	3.5	30.5	100.00%
10	D Turnbull	3	1.0	1.0	1.0	1.0	2.5	3.0	1.0	0.5	1.5	1.5	3.0	2.5	2.5	3.0	2.5	3.0	2.5	DNS	DNS	30.0	89.47%
11	C Bowles	1	1.5	1.0	DNS	DNS	1.5	1.5	1.5	1.0	1.0	1.5	0.5	1.5	4.0	3.5	2.5	1.5	1.5	1.0	DNS	26.5	84.21%
12	S Gray (M)	3	2.5	1.0	2.5	1.0	DNS	3.0	0.5	0.5	1.5	1.0	0.5	1.5	3.0	3.5	3.0	0.5	DNS	DNS	DNS	25.5	78.95%
13	G Peach (M)	7	2.5	2.5	1.0	3.0	1.0	0.5	3.5	0.5	4.5	2.5	DNS	DNS	DNS	DNS	DNS	DNS	DNS	DNS	DNS	21.5	52.63%
13	H Smith	4	1.5	3.0	DNS	DNS	DNS	DNS	1.0	3.0	0.5	DNS	DNS	DNS	2.5	1.0	1.5	4.0	2.5	1.0	DNS	21.5	57.89%
15	L Bowles	2	DNS	3.5	0.5	1.5	DNS	1.5	DNS	DNS	DNS	1.5	1.0	1.0	1.0	3.0	1.5	4.0	1.5	0.5	DNS	21.0	66.67%
15	D Latham	2	DNS	0.5	1.5	0.5	1.5	DNS	DNS	DNS	0.5	1.5	1.0	1.0	1.0	3.5	1.0	2.5	2.5	2.5	DNS	21.0	77.78%
17	S Smith	2	0.5	1.5	DNS	DNS	DNS	1.5	1.5	1.5	1.0	DNS	DNS	DNS	4.0	1.0	0.5	4.0	1.5	1.5	DNS	19.5	57.89%
17	R Litherland	4	0.5	DNS	1.5	1.5	1.5	3.5	DNS	DNS	0.5	2.5	DNS	DNS	DNS	DNS	DNS	DNS	3.0	3.0	1.0	19.5	52.63%
19	L Smith	1	DNS	DNS	DNS	3.0	DNS	DNS	DNS	DNS	DNS	DNS	DNS	DNS	3.5	2.0	3.5	3.0	DNS	DNS	0.5	15.5	40.00%
20	J Lawson	3	DNS	DNS	1.5	0.5	1.5	2.5	DNS	DNS	DNS	2.5	DNS	DNS	DNS	DNS	DNS	DNS	DNS	DNS	3.0	11.5	35.29%
21	A Woodhouse	2	DNS	0.0	DNS	0.0	DNS	DNS	DNS	DNS	0.0	0.0	0.0	0.0	1.5	4.0	4.0	1.5	0.0	0.0	0.0	11.0	77.78%
22	M Dutton		DNS	DNS	0.0	0.0	DNS	DNS	DNS	DNS	DNS	DNS	DNS	DNS	3.0	0.5	3.0	2.0	DNS	DNS	1.0	9.5	41.18%
23	R Lawson	1	DNS	DNS	1.5	1.5	0.5	0.5	DNS	DNS	DNS	2.5	DNS	DNS	0.0	0.0	0.0	0.0	DNS	DNS	1.5	8.0	58.82%
24	D Garbett (M)		1.0	0.5	DNS	DNS	DNS	DNS	DNS	DNS	DNS	DNS	DNS	DNS	DNS	DNS	DNS	DNS	DNS	DNS	DNS	1.5	10.53%
25	L Haymes		DNS	DNS	DNS	DNS	DNS	DNS	DNS	DNS	DNS	DNS	DNS	DNS	DNS	DNS	DNS	DNS	DNS	DNS	DNS	0.5	100.00%
26	A Stevenson		0.0	DNS	DNS	DNS	0.0	0.0	0.0	0.0	0.0	0.0	0.0	0.0	DNS	DNS	DNS	DNS	DNS	DNS	0.0	0.0	52.63%
26	A Thompson		DNS	0.0	DNS	DNS	DNS	0.0	0.0	0.0	0.0	0.0	DNS	DNS	DNS	DNS	DNS	DNS	DNS	DNS	DNS	0.0	33.33%
Pos	(Junior)	Wins	658	660	661	662	663	664	665	666	667	668	669	670	671	672	673	674	675	676	677	Points	Rate
1	L Bowles	13	2.0	2.0	2.0	2.0	1.0	2.0	0.5	2.0	DNS	2.0	2.0	2.0	3.5	4.0	4.0	4.0	1.0	2.0	1.5	39.5	100.00%
2	JJ Hughes-Dowd	5	1.5	3.0	1.5	1.5	2.0	1.0	2.0	1.5	2.0	1.5	1.5	1.5	3.5	2.0	3.0	3.5	2.0	1.5	2.0	38.0	105.56%
3	J Woodhouse	4	DNS	1.0	DNS	DNS	2.5	1.5	DNS	DNS	1.5	1.0	1.0	1.0	4.0	3.5	4.0	2.5	0.5	2.5	0.0	26.5	82.35%
4	H Smith	1	1.0	0.5	DNS	DNS	DNS	1.5	1.0	0.5	DNS	DNS	DNS	DNS	2.5	3.0	2.5	3.0	3.5	1.0	DNS	20.0	61.11%
5	E Woodhouse		DNS	0.5	DNS	DNS	1.5	0.5	DNS	DNS	1.0	0.5	1.5	1.5	2.5	2.5	2.0	2.0	1.5	1.5	0.0	19.0	82.35%
6	J Thomson	5	DNS	1.5	DNS	DNS	2.5	3.0	2.5	3.0	2.5	DNS	DNS	DNS	DNS	DNS	DNS	DNS	DNS	DNS	DNS	15.0	35.29%
7	T Stevenson	2	0.5	DNS	0.5	0.5	1.0	1.0	1.5	1.5	1.5	1.0	2.5	1.5	DNS	DNS	DNS	DNS	DNS	DNS	0.5	13.5	66.67%
8	J Lawson		DNS	DNS	1.0	1.0	1.5	1.5	DNS	DNS	1.5	DNS	DNS	DNS	DNS	DNS	DNS	DNS	DNS	DNS	1.0	7.5	37.50%
9	E Doyle		DNS	1.5	0.0	0.0	DNS	DNS	DNS	DNS	DNS	DNS	DNS	DNS	DNS	DNS	DNS	DNS	DNS	DNS	DNS	1.5	17.65%
Turn Up Rates			100.00%	90.00%	69.70%	69.70%	71.43%	77.14%	62.86%	62.86%	71.43%	77.14%	57.14%	57.14%	71.43%	71.43%	71.43%	71.43%	57.14%	57.14%	63.89%	AVE	69.25%



Adult 'A' Final – Phil (4th), Nick Sismey (2nd), winner Simon and Lee (3rd)



MONACO

Y D TURNBULL	Y A TURNBULL	Y L BLACHER
G S GOODOP	G L PATEMAN	G D HUGHES-DOWD
R L SMITH	R R LUTHERLAND	R M DUTSON
B P REES	B N SISMEY	B L HAYMES
Y D HAYMES	Y A STEVENSON	Y T STEVENSON
G	G J LAWSON	G L BOWLES
R	R A WOODHOUSE	R J WOODHOUSE
B R LAWSON	B E WOODHOUSE	B JJ HUGHES-DOWD

- A
- 1 SIMON
 - 2 NICK
 - 3 LEE
- J
- 1 JJ
 - 2 LEWIS
 - 3 JACOB

Our 22 racers at Monaco

Members' Statistics

ADULT STATISTICS 1992-2023 - AFTER DHORC 677

Sheet 1 of 5 (Note: Highlighted Names are Current 2023 Members, CS = Best Consecutive Results)

MEETINGS (Junior & Adult)		RACES (Junior & Adult)		DRIVER RANKING		FINALS WON		
ATTENDED		COMPLETED		ADULT		ADULT		
Pos	No	Pos	No	Pos	SCORE	Pos	No	
1	P REES	1	P REES	1	* J SISMEY	2.750	1	L PATEMAN
2	N SISMEY	2	N SISMEY	2	* W LANDER	2.838	2	P REES
3	L PATEMAN	3	L PATEMAN	3	* S GOODLIP	2.925	3	N SISMEY
4	G PEACH	4	G PEACH	4	* L PATEMAN	3.150	3	S GOODLIP
5	S GOODLIP	5	P BARBER	5	* A SMITH	3.400	5	M CHADWICK
6	P BARBER	6	S GOODLIP	6	* M CHADWICK	3.813	6	J SISMEY
7	A McPEAKE	7	A BULLOCK	7	* J TAGUE	4.538	7	G PEACH
8	A BULLOCK	8	A McPEAKE	8	* T MEASHAM	5.113	8	L SMITH
9	M CHADWICK	9	R MASTERS	9	* J NEALE	5.200	9	A SMITH
10	R MASTERS	10	M CHADWICK	10	* N SISMEY	5.625	10	D McPEAKE
11	N LAMBERT	11	C ROYTHORNE	11	* A TURNBULL	5.763	11	A McPEAKE
12	C ROYTHORNE	12	N LAMBERT	12	* R LITHERLAND	6.063	11	A BULLOCK
13	D McPEAKE	13	D McPEAKE	12	* K LYE	6.063	13	J TAGUE
14	R SEAMAN	14	R SEAMAN	14	* C BOWLES	6.088	14	N LAMBERT
15	L SMITH (270)	15	L SMITH (1,656)	15	* C ROYTHORNE	6.350	14	M ALLSOPP
16	J SISMEY (331)	16	J SISMEY (1,957)	16	* D GARBETT	6.450	16	R SEAMAN
17	M ALLSOPP	17	M ALLSOPP	17	* A McPEAKE	6.488	17	W LANDER
17	D TURNBULL	18	D TURNBULL	18	* R SEAMAN	6.550	18	C ROYTHORNE
19	J LAMB	19	J LAMB	19	* R BLAKE	7.125	19	R MASTERS
20	A SMITH	20	S ANAND	20	* T CHADWICK	7.250	20	S ANAND
21	P LEVERS	21	P LEVERS	20	* S ANAND	7.250	21	J LAMB
22	J TAGUE	22	J LYMER	22	* P REES	7.288	22	P LEVERS
23	S ANAND	23	A SMITH	23	* G PEACH	7.425	23	A HOLLIDAY
24	J LYMER	24	J TAGUE	24	* A BULLOCK	7.438	24	I BRENTNALL
25	D EDWARDS	25	K ALCOCK	25	* M ALLSOPP	7.488	24	P BARBER
26	K ALCOCK	26	D EDWARDS	26	* R CROSSLAND	8.175	26	J LYMER
27	A HOLLIDAY	27	G WESTON	27	* D McPEAKE	8.563	27	G WESTON
28	C BOWLES (195)	118	A HOLLIDAY	28	* L SMITH	8.763	28	K ALCOCK
29	L EDWARDS	116	W LANDER	29	* D BRENTNALL	8.838	28	D TURNBULL
30	G WESTON	113	L EDWARDS	30	* K PAYNE	8.850	28	L BLACKER
31	C HENRY	109	J HOLMES	31	* J ROYTHORNE	8.938	31	D EDWARDS
31	D GARBETT	109	C BOWLES (977)	32	* J LEVERS	9.063	31	D GARBETT
33	S SMITH	108	S SMITH	33	* A DAVIES	9.138	31	C BOWLES
34	W LANDER	104	C HENRY	34	* P LEVERS	9.188	31	A TURNBULL
34	R LAWSON	104	R LAWSON	35	* D TURNBULL	9.263	35	B JOHNSON
36	J HOLMES	98	D GARBETT	36	* J LYMER	9.288	36	R BLAKE
37	B JOHNSON	96	I BRENTNALL	37	* L BLACKER	9.513	37	D BRENTNALL
38	I BRENTNALL	94	B JOHNSON	38	* S PANK	9.775	37	M ROGERS
39	S GRAY	93	R CROSSLAND	39	* D PASSELL	9.850	37	J HOLMES
40	T DINGLEY	87	T DINGLEY	40	* J LAMB	10.063	40	J NEALE
41	A TURNBULL (236)	84	J ROYTHORNE	41	* T DINGLEY	10.125	41	J LEVERS
42	R CROSSLAND	81	S GRAY	42	* I BRENTNALL	10.325	41	R CROSSLAND
43	A STAMPER	76	R BLAKE	43	* M KNIGHTON	10.363	43	S MINNIS
44	L BLACKER	75	A TURNBULL (1,281)	44	* G WESTON	10.375	43	S PANK
45	S PANK	69	A STAMPER	45	* D EDWARDS	10.438	43	T DINGLEY
45	J ROYTHORNE	69	S PANK	46	* M ROGERS	10.463	46	J ROYTHORNE
47	S MINNIS	67	J LITHERLAND	47	* S MINNIS	11.400	47	C HENRY
48	R BLAKE	62	S MINNIS	48	* JJ HUGHES-DOWD	11.825	48	A FEARN
49	J LITHERLAND	61	L BLACKER	49	* J HOLMES	12.350	49	R LITHERLAND
50	J NEALE	60	J LEVERS	50	* A HOLLIDAY	12.413	50	S LANDER

(Driver Ranking = Average Position in Qualifying, Final Position, Fastest Lap & Race Laps Over Last 20 club nights)

ADULT STATISTICS 1992-2023 - AFTER DHORC 677

Sheet 2 of 5 (Note: Highlighted Names are Current 2023 Members, CS = Best Consecutive Results)

MEETINGS (Junior & Adult) ATTENDED		RACES (Junior & Adult) COMPLETED		DRIVER RANKING		FINALS WON						
Pos	ADULT	No	Pos	ADULT	No	Pos	ADULT	No	CS			
51	M ROGERS	57	51	A FEARN (380)	319	51	* B JOHNSON	12.500	51	T CHADWICK	13	(2)
52	J LEVERS	53	52	J NEALE	318	52	* K ALCOCK	12.613	52	J HITCHCOCK	12	(2)
53	G SCHULE	52	53	M ROGERS	308	53	* A FEARN	12.625	52	P FOXLEY	12	(2)
54	A FEARN	49	54	M MARTINEZ	289	54	* M STURGESS	12.675	54	T MEASHAM	11	
54	M MARTINEZ	49	55	K LYE	263	55	* N LAMBERT	12.950	54	S GRAY	11	
56	D OLIVER	45	56	G SCHULE	258	56	* P FOXLEY	12.963	54	S SMITH	11	
57	R LITHERLAND (195)	43	57	C BULLOCK (639)	248	56	* S GRAY	12.963	57	D WALKER	10	
58	D WALKER	42	58	D BRENTNALL	225	58	* G SCHULE	13.238	57	D PASSELL	10	(2)
58	K LYE	42	58	T CHADWICK (999)	225	59	* J TETLEY	13.313	57	L EDWARDS	10	
60	D BRENTNALL	41	60	D OLIVER	216	60	* C HENRY	13.763	60	S DUNN	9	(2)
61	A THOMPSON	39	61	D WALKER	212	61	* S SMITH	13.813	60	K LYE	9	
62	M KNIGHTON	36	62	A DAVIES	211	62	* D GREEN	13.850	60	R LAWSON	9	
62	T CHADWICK (183)	36	63	T MEASHAM (758)	208	63	* R LAWSON	14.238	60	H SMITH	9	
62	C BULLOCK (102)	36	64	M KNIGHTON	206	64	* A STAMPER	14.300	64	G LAMBERT	8	(4)
65	S DUNN	35	65	J CHELL	202	65	* R MASTERS	14.325	64	J LITHERLAND	8	
66	D PASSELL	34	66	D PASSELL	191	66	* M HOLLAND	14.375	64	C COOPER	8	
66	A DAVIES	34	67	S DUNN	183	67	* N CHATTLE	14.488	67	R CHADWICK	7	(2)
68	T MEASHAM (126)	33	68	A THOMPSON	179	68	* J LITHERLAND	14.550	67	A DAVIES	7	
69	G LAMBERT	32	69	P FOXLEY	172	69	* B BRUCE	14.563	67	JJ HUGHES-DOWD	7	
69	P FOXLEY	32	70	G LAMBERT	168	70	* M DUTSON	14.600	70	M JUBB	6	
71	J CHELL	30	71	M STURGESS	163	71	* L EDWARDS	14.800	70	A STAMPER	6	
72	M STURGESS	29	72	R LITHERLAND (1,077)	160	72	* C BULLOCK	15.138	70	C BULLOCK	6	
73	R HITCHCOCK	27	73	S SUMNER	157	73	* D HUGHES-DOWD	15.150	70	K PAYNE	6	
73	R CHADWICK	27	74	B BRUCE	148	74	* D OLIVER	15.688	70	J TETLEY	6	(2)
75	S SUMNER	26	75	R CHADWICK	146	75	* S DUNN	15.963	70	T BALDOCK	6	
76	B BRUCE	25	76	J TETLEY	143	76	* A THOMPSON	16.063	76	C SCHOFIELD	5	(2)
76	D HUGHES-DOWD	25	77	K PAYNE	140	77	* G LAMBERT	16.175	76	AJ McPEAKE	5	(2)
76	JJ HUGHES-DOWD (52)	25	78	R HITCHCOCK	138	78	* S SUMNER	16.425	76	I HOLLAND	5	
79	C STANNARD	24	79	M HOLLAND	129	79	* M MARTINEZ	16.763	76	M TANSLEY	5	
80	I HOLLAND	23	80	J HITCHCOCK	127	80	* J CHELL	17.138	76	D OLIVER	5	
80	J HITCHCOCK	23	81	C SCHOFIELD	124	81	* C STANNARD	17.325	76	D GREEN	5	
80	C SCHOFIELD	23	82	I HOLLAND	120	82	* R HITCHCOCK	18.063	76	J CHELL	5	
80	D GREEN	23	82	D GREEN	120	83	* C SCHOFIELD	18.113	76	R JAMES	5	
80	M HOLLAND	23	84	N CHATTLE	119	84	* D WALKER	18.163	84	S REVITT	4	(2)
80	K PAYNE	23	85	S LANDER	118	85	* P BARBER	18.938	84	R HITCHCOCK	4	
80	M DUTSON	23	85	C STANNARD	118	86	* J HITCHCOCK	21.388	84	M KNIGHTON	4	
87	J TETLEY	21	87	T HAGUES	111	87	* R CHADWICK	22.013	84	M STURGESS	4	
88	N CHATTLE	20	88	R JAMES	105	88	* I HOLLAND	22.288	84	M BLOOD	4	
89	M JUBB	19	89	C CARRINGTON	100	N/A	T BALDOCK	2.583	84	D HUGHES-DOWD	4	
90	C CARRINGTON	18	90	M JUBB	99	N/A	S REVITT	3.792	84	J LAWSON	4	
90	T HAGUES	18	91	C BRADFORD	97	N/A	S LANDER	4.485	91	S PATCHING	3	
90	A STEVENSON	18	92	P MELLOR	93	N/A	AJ McPEAKE	6.659	91	C NORRIS	3	
93	N MAFFIN	17	93	D HUGHES-DOWD	89	N/A	A HUGHES	6.792	91	J HENRY	3	
93	S LANDER	17	94	N MAFFIN	82	N/A	S WHITE	8.000	91	C CARRINGTON	3	
93	P MELLOR	17	95	P COCKBILL	81	N/A	C SLATER	9.250	91	A HUGHES	3	
93	C BRADFORD	17	96	D LEVERTON	75	N/A	L BOWLES	10.357	91	M HOLLAND	3	
93	C COOPER	17	97	M TANSLEY	73	N/A	S SIDDANS	10.417	91	C STANNARD	3	
93	H SMITH (125)	17	98	YAN SHEN	68	N/A	J KELLY	10.500	98	H VD HEUVEL	2	(2)
99	P COCKBILL	16	99	J KELLY	67	N/A	J HENRY	11.000	98	J KELLY	2	
99	A WOODHOUSE	16	99	M DUTSON	67	N/A	F HOLMES	11.194	98	C SLATER	2	(2)

ADULT STATISTICS 1992-2023 - AFTER DHORC 677

Sheet 3 of 5 (Note: Highlighted Names are Current 2023 Members, CS = Best Consecutive Results)

MEETINGS (Junior & Adult) ATTENDED		RACES (Junior & Adult) COMPLETED		DRIVER RANKING		FINALS WON					
Pos	ADULT	No	Pos	ADULT	No	Pos	ADULT	No	CS		
101	R JAMES	15	101	A STEVENSON	66	N/A	C COOPER	11.500	98	YAN SHEN	2
102	M TANSLEY	14	102	S REVITT	63	N/A	M BLOOD	11.639	98	I HALL	2
102	L BOWLES (87)	14	103	M WATTS (130)	61	N/A	C ATKINSON	12.125	98	S SUMNER	2
102	D LATHAM	14	103	C COOPER	61	N/A	J MELLOR	12.650	98	B BRUCE	2
102	J LAWSON (87)	14	105	J McDONALD (98)	60	N/A	H SMITH	12.809	98	C BRADFORD	2
106	J KELLY	13	106	M BLOOD	58	N/A	A DOBBINS	12.925	98	M MARTINEZ	2
106	D LEVERTON	13	106	W BLURTON	58	N/A	J LAWSON	13.000	98	L BOWLES	2
108	S REVITT	12	106	F HOLMES (827)	58	N/A	D LATHAM	13.196	98	A WOODHOUSE	2
108	P PURKIS	12	109	I HALL	57	N/A	P WRIGHT	13.250	98	D LATHAM	2
108	M WATTS (25)	12	109	T STACEY	57	N/A	L HAYMES	13.250	110	R GILLARD	1
108	T STACEY	12	111	T CASH	54	N/A	T STACEY	13.271	110	D ROYTHORNE	1
112	AJ McPEAKE (76)	11	111	A WOODHOUSE	54	N/A	P ZIMMERMAN	13.500	110	P COCKBILL	1
112	YAN SHEN	11	113	N WRIGHT	52	N/A	M TANSLEY	13.500	110	J JOHNSON	1
114	R GILLARD	10	114	AJ McPEAKE (376)	50	N/A	L COPLEY	13.500	110	G SCHULE	1
114	A DOBBINS	10	114	T BALDOCK	50	N/A	N WRIGHT	13.556	110	M WATTS	1
114	I HALL	10	116	R GILLARD	49	N/A	C WILKINSON	14.083	110	B GEBAUERS	1
114	J McDONALD (16)	10	116	A DOBBINS	49	N/A	C CARRINGTON	14.111	110	G CLARK	1
118	N WRIGHT	9	116	D KENNING	49	N/A	A WOODHOUSE	14.219	110	L COPLEY	1
118	M BLOOD	9	119	D LATHAM	48	N/A	K JEFFRIES	14.688	110	A DOBBINS	1
118	T BALDOCK	9	120	P PURKIS	47	N/A	A STEVENSON	14.708	110	C WILKINSON	1
118	T CASH	9	121	A LEE	46	N/A	Da BUCKLEY	14.844	110	R HILL	1
118	F HOLMES (139)	9	121	Z MIDDLETON	46	N/A	S ALLDREAD	14.917	110	N CHATTLE	1
123	C NORRIS	8	123	Da BUCKLEY	43	N/A	B COOK	15.000	110	C ATKINSON	1
123	Da BUCKLEY	8	124	A HUGHES (414)	42	N/A	J FLETCHER	15.125	110	A THOMPSON	1
123	W BLURTON	8	125	P WRIGHT	40	N/A	W BLURTON	15.438	110	A LEE	1
123	D KENNING	8	126	G CLARK	39	N/A	R HEATON	15.500	110	D LLOYD	1
127	S PATCHING	7	127	S PATCHING	38	N/A	R GILLARD	15.575	110	Z MIDDLETON	1
127	G CLARK	7	127	C NORRIS	38	N/A	R JAMES	15.617	110	T STACEY	1
127	J HENRY (134)	7	129	J HENRY (895)	37	N/A	G CLARK	15.750	110	F HOLMES	1
127	R HILL	7	130	C WILKINSON	35	N/A	L HENDERSON	15.750	110	J McDONALD	1
127	L ELMORE	7	130	YUAN ZHI	35	N/A	A LEE	15.833			
132	D HARROP	6	130	L ELMORE	35	N/A	D LEVERTON	15.846			
132	D HART	6	133	D BUCKLEY	33	N/A	R SPENCER	15.850			
132	P WRIGHT	6	134	R HILL	32	N/A	YUAN ZHI	15.875			
132	C WILKINSON	6	135	JJ HUGHES-DOWD (124)	31	N/A	R HILL	16.071			
132	A HUGHES (67)	6	136	D HART	30	N/A	S KERR	16.083			
132	Ch HOLLAND	6	136	D HARROP	30	N/A	P COCKBILL	16.156			
132	D BUCKLEY	6	136	Ch HOLLAND	30	N/A	D LLOYD	16.167			
132	YUAN ZHI	6	139	St BOWMAN	29	N/A	S PATCHING	16.179			
132	A LEE	6	139	C BLURTON	29	N/A	Z MIDDLETON	16.250			
132	Z MIDDLETON	6	139	H SMITH (608)	29	N/A	J McDONALD	16.375			
132	S KERR	6	142	R SPENCER	28	N/A	D KENNING	16.469			
143	R SPENCER	5	143	C ATKINSON	27	N/A	M WATTS	16.625			
143	J MELLOR (87)	5	144	K JEFFRIES	26	N/A	C NORRIS	16.714			
143	C BLURTON	5	144	J LAWSON (400)	26	N/A	T CASH	16.889			
146	B GEBAUERS	4	146	L COPLEY	25	N/A	G HADDON	17.000			
146	C ROBINSON	4	146	D LLOYD	25	N/A	D HARROP	17.500			
146	S HENDRY	4	148	S SIDDOONS	23	N/A	St BOWMAN	17.500			
146	C ATKINSON	4	149	S KERR	22	N/A	YAN SHEN	17.636			
146	K JEFFRIES	4	150	B GEBAUERS	21	N/A	I HALL	17.650			

ADULT STATISTICS 1992-2023 - AFTER DHORC 677

Sheet 4 of 5 (Note: Highlighted Names are Current 2023 Members, CS = Best Consecutive Results)

MEETINGS (Junior & Adult) ATTENDED		RACES (Junior & Adult) COMPLETED		DRIVER RANKING		FINALS WON					
Pos	ADULT	No	Pos	ADULT	No	Pos	ADULT	No	CS		
146	W PARKIN	4	151	C ROBINSON	20	N/A	L ZHOU	17.750			
146	St BOWMAN	4	151	S HENDRY	20	N/A	C ROBINSON	18.000			
153	H VD HEUVEL	3	153	L BOWLES (360)	19	N/A	N MAFFIN	18.103			
153	J JOHNSON	3	154	W PARKIN	17	N/A	D HART	18.208			
153	S ALLDREAD	3	155	J JOHNSON	16	N/A	T HAGUES	18.236			
153	L COPLEY	3	155	J MELLOR (497)	16	N/A	C BRADFORD	18.279			
153	S SIDDOONS	3	157	S ALLDREAD	15	N/A	D BUCKLEY	18.333			
153	D LLOYD	3	157	S BENNETT	15	N/A	J ASHCROFT	18.375			
153	S BENNETT	3	159	H VD HEUVEL	14	N/A	B FAHRNER	18.750			
160	D ROYTHORNE	2	159	P ZIMMERMANN	14	N/A	Ch HOLLAND	18.792			
160	J ASHCROFT	2	159	L HENDERSON	14	N/A	C BLURTON	18.800			
160	A CARTER	2	162	D ROYTHORNE	11	N/A	B GEBAUERS	18.875			
160	B FAHRNER	2	163	J ASHCROFT	10	N/A	S HENDRY	19.188			
160	L ZHOU	2	163	A CARTER	10	N/A	D ROYTHORNE	19.375			
160	B COOK	2	163	B FAHRNER	10	N/A	M JUBB	19.408			
160	J FLETCHER	2	163	B COOK	10	N/A	S BENNETT	19.417			
167	S WHITE	1	163	J FLETCHER	10	N/A	J JOHNSON	19.500			
167	P DUNNE	1	168	L ZHOU	9	N/A	A HARTLEY	19.750			
167	A HARTLEY	1	169	C SLATER	7	N/A	W PARKIN	19.813			
167	C SLATER	1	170	T MAKUNI	6	N/A	T MAKUNI	20.000			
167	P ZIMMERMANN	1	171	S WHITE	5	N/A	P DUNNE	20.750			
167	L HENDERSON	1	171	R HEATON	5	N/A	P MELLOR	20.882			
167	G HADDON (26)	1	171	A HARTLEY	5	N/A	A CARTER	21.625			
167	T MAKUNI	1	171	G HADDON (143)	5	N/A	L ELMORE	21.786			
167	L HAYMES	1	171	L HAYMES	5	N/A	P PURKIS	22.667			
167	R HEATON	1	176	P DUNNE	4	N/A	H VD HEUVEL	22.917			

ADULT STATISTICS 1992-2023, AFTER DHORC 677

Sheet 5 of 5 (Note: Highlighted Names are Current 2023 Members, CS = Best Consecutive Results)

POLES			IQR's			WINS			FASTEST LAPS			BEST RACE LAPS			CHAMPIONSHIPS	
Pos	ADULT	No CS	Pos	ADULT	No CS	Pos	ADULT	No CS	Pos	ADULT	No CS	Pos	ADULT	No CS	YEAR	ADULT
1	L PATEMAN	128 (7)	1	L PATEMAN	502 (19)	1	L PATEMAN	121 (4)	1	L PATEMAN	285 (14)	1	L PATEMAN	189 (6)	1992	N SISMEY
2	M CHADWICK	101 (9)	2	N SISMEY	400 (5)	2	S GOODLIP	89 (5)	2	S GOODLIP	60 (5)	2	N SISMEY	91 (5)	1993	J TAGUE
3	S GOODLIP	93 (7)	3	S GOODLIP	348 (6)	3	N SISMEY	86 (4)	3	A SMITH	57 (6)	3	S GOODLIP	73 (3)	1994	J TAGUE
4	N SISMEY	86 (3)	4	M CHADWICK	304 (10)	4	M CHADWICK	83 (7)	4	N SISMEY	51 (4)	4	M CHADWICK	66 (3)	1995	J TAGUE (3)
5	A SMITH	55 (4)	5	J SISMEY	210 (8)	5	J SISMEY	59 (3)	5	J TAGUE	48 (5)	5	A SMITH	61 (3)	1996	M CHADWICK
6	J SISMEY	50 (4)	6	W LANDER	183 (18)	6	A SMITH	49 (3)	6	J SISMEY	38 (4)	6	J SISMEY	39 (3)	1997	M CHADWICK
7	W LANDER	42 (11)	7	A SMITH	157 (4)	7	W LANDER	41 (9)	7	W LANDER	28 (5)	7	W LANDER	37 (11)	1998	N SISMEY
8	J TAGUE	26 (4)	8	J TAGUE	126 (5)	8	J TAGUE	28 (4)	8	M CHADWICK	22 (2)	8	J TAGUE	28 (3)	1999	N SISMEY
9	P REES	19 (2)	9	P REES	104 (3)	9	P REES	29 (2)	9	A McPEAKE	13 (2)	9	P REES	23 (2)	2000	M CHADWICK
10	A McPEAKE	16	10	A McPEAKE	101 (4)	10	A McPEAKE	16 (2)	10	P REES	12 (3)	10	A McPEAKE	13	2001	M CHADWICK
11	J LYMER	14	11	J NEALE	45 (6)	11	J LYMER	13 (2)	11	J NEALE	8 (2)	11	L SMITH	10 (2)	2002	S GOODLIP
12	J NEALE	9 (3)	12	L SMITH	37 (3)	12	J NEALE	9 (2)	12	L SMITH	7	12	D GARBETT	7	2003	L PATEMAN
13	L SMITH	6	13	J LYMER	36 (3)	13	S ANAND	5	13	C ROYTHORNE	6	13	J NEALE	6	2004	L PATEMAN
14	T BALDOCK	5 (2)	14	D GARBETT	30 (3)	13	M ALLSOPP	5	14	D GARBETT	5	13	M ALLSOPP	6	2005	M CHADWICK (5)
15	D GARBETT	5	15	S ANAND	25 (2)	13	T BALDOCK	5	15	T BALDOCK	4	15	J LYMER	5	2006	W LANDER
16	S ANAND	3	16	M ALLSOPP	21 (2)	16	C ROYTHORNE	4	15	T CHADWICK	4	16	T CHADWICK	4	2007	W LANDER
17	S REVITT	3 (2)	17	T BALDOCK	19 (8)	16	L SMITH	4 (2)	15	A BULLOCK	4	16	T BALDOCK	4 (2)	2008	W LANDER (3)
18	P LEVERS	3	18	G PEACH	17 (3)	18	D GARBETT	4	15	C BOWLES	4 (2)	18	S ANAND	3	2009	J SISMEY
19	J LAMB	3	19	A TURNBULL	15 (2)	16	A TURNBULL	4	19	D BRENTNALL	3	19	S REVITT	2 (2)	2010	L PATEMAN
20	S LANDER	2	20	C ROYTHORNE	12 (2)	20	S LANDER	3	19	G PEACH	3	19	D BRENTNALL	2	2011	L PATEMAN
21	D McPEAKE	2	20	S LANDER	12 (2)	20	G PEACH	3	19	J LYMER	3	19	D McPEAKE	2	2012	L PATEMAN (5)
22	A BULLOCK	2	22	D McPEAKE	11	22	S REVITT	2	19	J LAMB	3	19	R BLAKE	2	2013	J SISMEY
23	C ROYTHORNE	2	23	S REVITT	10 (5)	22	AJ McPEAKE	2	23	S REVITT	2	19	K LYE	2	2014	J SISMEY (3)
24	G PEACH	2 (2)	23	T CHADWICK	10	22	R SEAMAN	2	23	A DAVIES	2 (2)	19	P LEVERS	2	2015	N SISMEY (4)
25	C BOWLES	2	23	A BULLOCK	10 (3)	22	D McPEAKE	2	23	A TURNBULL	2	19	J LAMB	2	2016	S GOODLIP
26	A TURNBULL	2	26	T MEASHAM	9	22	T CHADWICK	2	26	M ROGERS	1	19	C ROYTHORNE	2	2017	S GOODLIP
27	T MEASHAM	1	26	P LEVERS	9	22	J LAMB	2	26	I BRENTNALL	1	19	G PEACH	2	2018	S GOODLIP (4)
28	K LYE	1	26	J LAMB	9 (3)	22	R LITHERLAND	2	26	AJ McPEAKE	1	19	A TURNBULL	2	2019	A SMITH
29	A DAVIES	1	29	N LAMBERT	7	29	K LYE	1	26	D McPEAKE	1	19	C BOWLES	2	2020	N/A
			30	T DINGLEY	6	29	R HILL	1	26	B JOHNSON	1	30	M ROGERS	1	2021	A SMITH
			31	AJ McPEAKE	5 (2)	29	R BLAKE	1	26	S LANDER	1	30	S MINNIS	1	2022	A SMITH (3)
			31	R SEAMAN	5 (3)	29	P LEVERS	1	26	R SEAMAN	1	30	I BRENTNALL	1		
			31	J LEVERS	5	29	J ROYTHORNE	1	26	G WESTON	1	30	S PANK	1		
			34	M ROGERS	4	29	S SMITH	1	26	T MEASHAM	1	30	T DINGLEY	1		
			34	S MINNIS	4				26	J LEVERS	1	30	S LANDER	1		
			34	K LYE	4				26	R BLAKE	1	30	G WESTON	1		
			34	C BOWLES	4				26	S ANAND	1	30	J LEVERS	1		
			38	D BRENTNALL	3				26	P LEVERS	1	30	R HILL	1		
			38	R BLAKE	3				26	J ROYTHORNE	1	30	S SUMNER	1		
			38	R CROSSLAND	3				26	K ALCOCK	1	30	R CROSSLAND	1		
			41	I BRENTNALL	2				26	JJ HUGHES-DOWD	1	30	J ROYTHORNE	1		
			41	R MASTERS	2							30	S SMITH	1		
			41	R LITHERLAND	2											
			44	P FOXLEY	1											
			44	S PANK	1											
			44	G WESTON	1											
			44	A FEARN	1											
			44	K PAYNE	1											
			44	J ROYTHORNE	1											
			44	K ALCOCK	1											
			44	A DAVIES	1											
			44	J CHELL	1											

IQR Means Individual Qualifying Rounds I.E. Yellow, Green, Red and Blue Lane on a Normal Club Night

JUNIOR STATISTICS 1992-2023 - AFTER DHORC 677

Sheet 1 of 4 (Note: Highlighted Names are Current 2023 Members, CS = Best Consecutive Results)

MEETINGS ATTENDED		RACES COMPLETED		DRIVER RANKING		FINALS WON						
Pos	JUNIOR	No	Pos	JUNIOR	No	Pos	JUNIOR	No	CS			
1	A TURNBULL	152	1	R LITHERLAND	917	1	* L SMITH	1.113	1	R LITHERLAND	61	(5)
1	R LITHERLAND	152	2	A TURNBULL	905	2	* A HUGHES	1.175	2	J HENRY	59	(3)
3	T CHADWICK	147	3	L TURNBULL	807	3	* AJ McPEAKE	1.275	3	A HALL	56	
4	L TURNBULL	133	4	T CHADWICK	774	4	* J MELLOR	1.400	3	A TURNBULL	56	(2)
5	F HOLMES	130	5	F HOLMES	769	5	* J HENRY	1.438	5	T CHADWICK	51	
6	G REYES-ENGLAND	128	6	G REYES-ENGLAND	766	6	* L BOWLES	1.450	6	J SISMEY	47	
7	J HENRY	127	7	J HENRY	658	7	* A HALL	1.475	7	L BOWLES	38	
8	J SISMEY	120	8	J SISMEY	654	8	* R LITHERLAND	1.600	8	J MELLOR	36	
9	H SMITH	108	9	Z ROYTHORNE	602	9	* T MEASHAM	1.638	8	H SMITH	36	(2)
10	R REES	103	10	H SMITH	579	10	* A TURNBULL	1.663	10	L SMITH	33	
11	Z ROYTHORNE	100	11	T MEASHAM	550	11	* T CHADWICK	1.825	11	P CONNALLY	32	(2)
12	P CONNALLY	95	12	L BROOKS	539	12	* J SISMEY	1.838	12	M MINNIS	31	(2)
13	C BRENTNALL	94	13	B ROYTHORNE	504	13	* M MINNIS	2.000	12	A HUGHES	31	
14	T MEASHAM	93	14	P CONNALLY	500	14	* J PATEMAN	2.025	14	AJ McPEAKE	30	(2)
15	B ROYTHORNE	84	15	A HALL	490	15	* P CONNALLY	2.175	14	C BRENTNALL	30	(2)
16	L BROOKS	83	16	C BRENTNALL	486	16	* C BRENTNALL	2.275	14	J PATEMAN	30	
17	J MELLOR	82	17	J MELLOR	481	17	* JJ HUGHES-DOWD	2.288	14	G REYES-ENGLAND	30	
18	A HALL	80	18	R REES	467	18	* C BULLOCK	2.300	18	C BOWLES	28	
19	C BOWLES	78	19	J PATEMAN	428	19	* C BOWLES	2.313	18	L TURNBULL	28	(2)
20	T PANK	74	20	C BOWLES	402	20	* J LAWSON	2.538	20	F HOLMES	26	
20	L BOWLES	74	21	C BULLOCK	391	21	* K ASHWORTH	2.613	21	B ROYTHORNE	25	(2)
22	J LAWSON	73	22	K LEVERS	381	22	* H SMITH	2.763	21	Z ROYTHORNE	25	(3)
23	J PATEMAN	71	23	T PANK	378	22	* N GULL	2.763	23	R REES	24	
24	M MINNIS	68	24	J LAWSON	374	24	* T PANK	2.800	24	J STEVENSON	23	
25	C BULLOCK	66	25	A HUGHES	372	25	* Z ROYTHORNE	3.038	24	T MEASHAM	23	(3)
25	K LEVERS	66	25	Ca HOLLAND	372	26	* K LEVERS	3.125	26	L BROOKS	21	(2)
27	AJ McPEAKE	65	27	J MARTINEZ	369	27	* K ALI	3.188	27	T PANK	20	
28	A HUGHES	61	28	L SMITH	352	28	* L TURNBULL	3.238	27	J LAWSON	20	(2)
28	Ca HOLLAND	61	28	M LITHERLAND	352	29	* B ROYTHORNE	3.250	29	K LEVERS	15	
30	J MARTINEZ	59	30	M MINNIS	343	30	* P WALKER	3.325	30	D BARKER	14	
31	L SMITH	55	31	L BOWLES	341	31	* J THOMPSON	3.400	30	M LITHERLAND	14	
32	J STEVENSON	54	32	AJ McPEAKE	326	32	* J LISTER	3.700	32	J MARTINEZ	13	
33	M LITHERLAND	53	33	B BROOKS	325	33	* T GREEN	3.725	33	C DAVENPORT	12	
34	D BARKER	51	34	D PAUL	308	34	* P MARTIN	3.763	33	K ALI	12	
34	B BROOKS	51	35	L CHADWICK	277	34	* R COOK	3.763	33	D PAUL	12	(2)
36	D PAUL	49	36	J STEVENSON	276	36	* C DAVENPORT	3.775	36	M McNULTY	10	
37	S SCHULE	47	37	D BARKER	266	37	* S SLATER	3.813	36	P MARTIN	10	
37	L CHADWICK	47	38	P MARTIN	263	38	* K SCHOFIELD	3.888	36	S BOWMAN	10	
39	P WALKER	46	39	S BOWMAN	244	39	* K COOK	4.050	39	G HADDON	9	
40	P MARTIN	45	40	P WALKER	236	40	* F HOLMES	4.250	39	T GREEN	9	
41	J LISTER	41	41	S SCHULE	234	41	* G HADDON	4.500	39	N GULL	9	
41	S BOWMAN	41	41	J LISTER	234	42	* E HENRY	4.650	39	M BRADLEY	9	
43	J HAGUES	38	43	J HAGUES	221	43	* G REYES-ENGLAND	4.738	39	J THOMPSON	9	
44	K ALI	30	44	R COOK	197	44	* A OXSPRING	4.750	44	K SCHOFIELD	8	
45	M McNULTY	29	45	M BRADLEY	194	45	* R REES	4.800	44	L CHADWICK	8	
45	J BULLOCK	29	46	D JACKSON	190	46	* M BRADLEY	4.900	44	C BULLOCK	8	
45	R COOK	29	47	I BRADLEY	189	47	* T STEVENSON	4.950	44	B BROOKS	8	(2)
45	A OXSPRING	29	48	K ALI	185	48	* D BARKER	5.038	44	Ca HOLLAND	8	
45	I BRADLEY	29	48	E JACKSON	185	49	* J STEVENSON	5.125	44	H TAYLOR	8	
45	M BRADLEY	29	50	N BRADFORD	172	50	* R HUGHES	5.275	44	JJ HUGHES-DOWD	8	

(Driver Ranking = Average Position In Qualifying, Final Position, Fastest Lap & Race Laps Over Last 20 club nights)

JUNIOR STATISTICS 1992-2023 - AFTER DHORC 677

Sheet 2 of 4 (Note: Highlighted Names are Current 2023 Members, CS = Best Consecutive Results)

MEETINGS ATTENDED		RACES COMPLETED		DRIVER RANKING		FINALS WON					
Pos	JUNIOR	No	Pos	JUNIOR	No	Pos	JUNIOR	No	CS		
45	D JACKSON	29	51	A BRADFORD	169	51	* J ELMORE	5.600	51	R LEY	7
52	C DAVENPORT	28	52	M SEO	163	51	* J MARTINEZ	5.600	51	A CHATTLE	7
52	E HENRY	28	52	K COOK	163	53	* M SEO	5.675	51	A BRADFORD	7
52	E JACKSON	28	52	A OXSPRING	163	54	* A CHATTLE	5.863	54	S SLATER	6 (2)
55	K SCHOFIELD	27	52	S ROYTHORNE	163	55	* L CHADWICK	6.025	54	P WALKER	6 (2)
55	JJ HUGHES-DOWD	27	56	N GULL	156	56	* J WATSON	6.063	54	G CONNALLY	6
57	N GULL	26	57	M McNULTY	154	57	* M LITHERLAND	6.250	54	E HENRY	6
57	N BRADFORD	26	57	J PERRY	154	58	* M McNULTY	6.288	54	R COOK	6
59	G HADDON	25	59	R HUGHES	151	59	* J BULLOCK	6.300	54	E JACKSON	6
59	A BRADFORD	25	60	J BULLOCK	150	60	* B BROOKS	6.488	54	D JACKSON	6 (2)
59	S ROYTHORNE	25	61	C DAVENPORT	149	61	* D PAUL	6.550	54	T JAMES	6 (2)
62	K COOK	24	62	K SCHOFIELD	144	62	* D JACKSON	7.088	54	J HAGUES	6 (2)
62	J PERRY	24	63	E HENRY	143	63	* H TAYLOR	7.513	63	L HAWLEY	5
62	J THOMPSON	24	64	G HADDON	138	64	* S SCHULE	7.825	63	J BULLOCK	5
65	A CHATTLE	23	65	A CHATTLE	136	65	* S BOWMAN	8.050	63	A HARTLEY	5 (2)
65	L STOTT-ZAFIROPOULOS	23	66	L STOTT-ZAFIROPOULOS	135	66	* E STOTT-ZAFIROPOULOS	8.063	63	B CARRINGTON	5
65	J ELMORE	23	67	H TAYLOR	134	67	* S MAFFIN	8.275	63	K ASHWORTH	5
68	J WATSON	22	68	K ASHWORTH	132	68	* L BROOKS	8.475	63	M WARREN	5
68	R MAFFIN	22	68	J ELMORE	132	69	* S MARTINEZ	8.600	63	K COOK	5
68	T GREEN	22	70	T JAMES	131	70	* T SHARP	8.663	63	N BRADFORD	5
68	R HUGHES	22	71	E STOTT-ZAFIROPOULOS	130	71	* L STOTT-ZAFIROPOULOS	8.900	63	I PAUL	5 (2)
68	E STOTT-ZAFIROPOULOS	22	72	B RILEY	124	72	* Ca HOLLAND	8.913	63	J WOODHOUSE	5
73	K ASHWORTH	21	73	T GREEN	119	73	* R MAFFIN	8.988	73	A REES	4
73	H TAYLOR	21	74	S MARTINEZ	117	74	* N BRADFORD	9.550	73	J WATSON	4
73	S MARTINEZ	21	75	J WATSON	113	75	* I BRADLEY	9.688	73	T SHARP	4
76	S SLATER	20	76	R MAFFIN	109	76	* J HAGUES	9.800	73	M WATTS	4
76	T SHARP	20	77	S SLATER	108	77	* S ROYTHORNE	10.000	73	J LISTER	4
76	S MAFFIN	20	77	B CARRINGTON	108	78	* A BRADFORD	10.775	73	B JEFFRIES	4
76	T JAMES	20	79	T SHARP	103	79	* T JAMES	10.863	73	E STOTT-ZAFIROPOULOS	4
76	T STEVENSON	20	79	J GRATTON	103	80	* E JACKSON	12.500	73	L STOTT-ZAFIROPOULOS	4
81	B RILEY	19	81	S MAFFIN	99	81	* J PERRY	13.813	73	J ELMORE	4
81	E DOYLE	19	82	M WARREN	98	N/A	L CAPEWELL	2.438	73	S ROYTHORNE	4
83	B CARRINGTON	18	83	F McCANDLESS	96	N/A	S GILLARD	2.725	73	E DOYLE	4
84	R LEY	17	84	JJ HUGHES-DOWD	93	N/A	M WARREN	2.817	84	A PANK	3
84	G CONNALLY	17	85	R LEY	92	N/A	J WOODHOUSE	3.266	84	C CLARK	3
84	J GRATTON	17	85	J THOMPSON	92	N/A	A WATHEY	3.545	84	R HUGHES	3
87	J WOODHOUSE	16	87	G CONNALLY	91	N/A	K JACKSON	3.563	84	J PERRY	3
88	A HARTLEY	15	88	A HARTLEY	83	N/A	T REES	3.667	84	J BLURTON	3
88	J MOSEDALE	15	89	T STEVENSON	75	N/A	S TAGUE	3.813	84	T STEVENSON	3
88	M WARREN	15	90	A WATHEY	72	N/A	A FEARN	3.850	90	C WOODCOCK	2
91	E WOODHOUSE	14	90	J MOSEDALE	72	N/A	E DOYLE	3.895	90	Mat McNULTY	2
92	C KAVANAGH	13	90	B JEFFRIES	72	N/A	N ZIMMERMANN	3.969	90	J MOSEDALE	2
92	M WATTS	13	93	M WATTS	69	N/A	R LEY	4.103	90	D SPENCER	2
94	J DOBBINS	12	94	I PAUL	68	N/A	C CLARK	4.179	90	N ZIMMERMANN	2
94	F McCANDLESS	12	95	C KAVANAGH	65	N/A	D SPENCER	4.375	90	A OXSPRING	2
96	A PANK	11	95	E DOYLE	65	N/A	N BLACK	4.375	90	L BLAKE	2
96	A WATHEY	11	97	D JEFFRIES	62	N/A	M BUCKLEY	4.417	90	D JEFFRIES	2 (2)
96	N McDONALD	11	98	A FEARN	61	N/A	M WESTON	4.438	90	J GRATTON	2
99	S GILLARD	10	98	I MATTHEWS	61	N/A	T KERR	4.458	90	F McCANDLESS	2
99	A FEARN	10	100	J DOBBINS	60	N/A	L BLAKE	4.500	90	I BRADLEY	2

JUNIOR STATISTICS 1992-2023 - AFTER DHORC 677

Sheet 3 of 4 (Note: Highlighted Names are Current 2023 Members, CS = Best Consecutive Results)

MEETINGS ATTENDED		RACES COMPLETED		DRIVER RANKING		FINALS WON						
Pos	JUNIOR	No	Pos	JUNIOR	No	Pos	JUNIOR	No	CS			
99	I MATTHEWS	10	101	A PANK	58	N/A	M YEOMANS	4.563	90	E PAUL	2	(2)
102	L HAWLEY	9	102	N McDONALD	57	N/A	I MATTHEWS	5.075	90	B RILEY	2	
102	D NEALE	9	102	J WOODHOUSE	57	N/A	J DOBBINS	5.083	90	J McDONALD	2	
102	C WOODCOCK	9	104	J BLURTON	56	N/A	N McDONALD	5.114	90	T KERR	2	
102	Mat McNULTY	9	105	Ca BLURTON	55	N/A	A HARTLEY	5.212	105	S GILLARD	1	
102	B JEFFRIES	9	106	E PAUL	54	N/A	B REES	5.350	105	C KAVANAGH	1	
102	D JEFFRIES	9	107	N ZIMMERMANN	51	N/A	J MOSEDALE	5.462	105	D NEALE	1	
102	I PAUL	9	108	S GILLARD	50	N/A	E WOODHOUSE	5.554	105	A MILNER	1	
102	E PAUL	9	108	L HAWLEY	50	N/A	M WILLIS	5.750	105	T REES	1	
110	M SEO	8	110	S LIVESEY	49	N/A	B CARRINGTON	5.847	105	R MAFFIN	1	
110	Ti REES	8	110	E WOODHOUSE	49	N/A	J McDONALD	6.458	105	T ALLDREAD	1	
110	C BARTLETT	8	112	C BARTLETT	48	N/A	B JEFFRIES	6.472	105	M HART	1	
110	Ca BLURTON	8	113	Mat McNULTY	47	N/A	L BELL	6.550	105	S MAFFIN	1	
110	J BLURTON	8	114	C WOODCOCK	46	N/A	D GEBAUERS	6.750	105	D GEBAUERS	1	
115	A MILNER	7	115	D NEALE	44	N/A	D NEALE	7.083	105	L BELL	1	
115	A REES	7	116	C CLARK	41	N/A	L HAWLEY	7.083	105	M SEO	1	
115	C CLARK	7	117	Ti REES	40	N/A	D JEFFRIES	7.111	105	A FEARN	1	
115	N ZIMMERMANN	7	118	A REES	38	N/A	Mat McNULTY	7.167	105	I MATTHEWS	1	
115	M BUCKLEY	7	118	J McDONALD	38	N/A	C BARTLETT	7.344	105	M WILLIS	1	
120	M HART	6	120	A MILNER	36	N/A	J GRATTON	7.426	105	B REES	1	
120	S LIVESEY	6	121	B REES	35	N/A	M WATTS	7.519	105	S TAGUE	1	
120	SM BLURTON	6	122	M BUCKLEY	33	N/A	C WOODCOCK	8.056	105	L CAPEWELL	1	
120	J McDONALD	6	123	M HART	31	N/A	R FREEMAN	8.417	105	M BUCKLEY	1	
120	T KERR	6	123	A PARKIN	31	N/A	H MOHAMMED	8.500	105	S LIVESEY	1	
125	L BELL	5	123	SM BLURTON	31	N/A	G CONNALLY	8.588	105	L PARKIN	1	
125	B REES	5	126	L PARKIN	30	N/A	B RILEY	8.697	105	A PARKIN	1	
125	L BLAKE	5	127	K JACKSON	29	N/A	A STOTT	8.750	105	R FREEMAN	1	
125	A PARKIN	5	127	M WESTON	29	N/A	A MILNER	8.786	105	S MARTINEZ	1	
125	L PARKIN	5	127	R FREEMAN	29	N/A	M HART	9.417	105	E DOYLE	1	
130	D SPENCER	4	130	L BELL	26	N/A	Ca BLURTON	9.594				
130	M YEOMANS	4	130	M YEOMANS	26	N/A	J BLURTON	9.781				
130	M WILLIS	4	132	S TAGUE	24	N/A	A PANK	10.114				
130	S TAGUE	4	132	T KERR	24	N/A	T ALLDREAD	10.167				
130	K JACKSON	4	134	D SPENCER	23	N/A	E GIBBS	10.417				
130	L CAPEWELL	4	135	M WILLIS	20	N/A	F McCANDLESS	10.558				
130	M WESTON	4	135	L CAPEWELL	20	N/A	C KAVANAGH	10.692				
137	T REES	3	137	T REES	16	N/A	Ti REES	10.719				
137	D ALLDREAD	3	137	T ALLDREAD	16	N/A	D ALLDREAD	10.750				
137	T ALLDREAD	3	137	D GEBAUERS	16	N/A	A REES	10.786				
137	D GEBAUERS	3	140	D ALLDREAD	15	N/A	SM BLURTON	10.833				
137	E GIBBS	3	140	E GIBBS	15	N/A	A PARKIN	11.300				
137	R FREEMAN	3	142	H MOHAMMED	14	N/A	E PAUL	11.806				
143	N BLACK	2	143	L BLAKE	13	N/A	L PARKIN	12.900				
144	H MOHAMMED	1	144	N BLACK	10	N/A	S LIVESEY	13.083				
144	A STOTT	1	145	A STOTT	5	N/A	I PAUL	13.667				

JUNIOR STATISTICS 1992-2023, AFTER DHORC 677

Sheet 4 of 4 (Note: Highlighted Names are Current 2023 Members, CS = Best Consecutive Results)

POLES				IQRs				WINS				FASTEST LAPS				BEST RACE LAPS				CHAMPIONSHIPS	
Pos	JUNIOR	No	CS	Pos	JUNIOR	No	CS	Pos	JUNIOR	No	CS	Pos	JUNIOR	No	CS	Pos	JUNIOR	No	CS	YEAR	JUNIOR
1	R LITTLERLAND	61	(6)	1	J SISMEY	215	(14)	1	A HALL	49	(13)	1	J SISMEY	59	(11)	1	R LITTLERLAND	63	(7)	1992	S SLATER
2	J SISMEY	58	(11)	2	R LITTLERLAND	201	(12)	2	R LITTLERLAND	46	(5)	2	R LITTLERLAND	58	(7)	2	T CHADWICK	51	(7)	1993	M MINNIS
3	J MELLOR	46	(10)	3	A TURNBULL	194	(16)	3	J SISMEY	45	(6)	3	A HALL	45	(15)	3	A HALL	50	(16)	1994	M MINNIS (2)
4	A TURNBULL	44	(5)	4	J MELLOR	193	(15)	3	A TURNBULL	45	(5)	4	T CHADWICK	43	(8)	4	J SISMEY	45	(11)	1995	AJ McPEAKE
5	A HALL	42	(11)	5	A HALL	177	(22)	5	T CHADWICK	44	(5)	5	A HUGHES	35	(12)	5	AJ McPEAKE	33	(6)	1996	AJ McPEAKE (2)
6	AJ McPEAKE	34	(12)	6	T CHADWICK	165	(13)	6	J MELLOR	35	(3)	6	AJ McPEAKE	33	(7)	5	L SMITH	33	(20)	1997	C BRENTNALL
7	T CHADWICK	33	(4)	7	L SMITH	135	(29)	7	L SMITH	33	(9)	6	L SMITH	33	(18)	5	J MELLOR	33	(6)	1998	T PANK
7	L SMITH	33	(18)	8	M MINNIS	128	(10)	8	M MINNIS	31	(9)	8	M MINNIS	30	(6)	8	A HUGHES	32	(11)	1999	C BOWLES
9	J HENRY	31	(8)	9	AJ McPEAKE	123	(8)	9	AJ McPEAKE	29	(8)	9	J PATEMAN	29	(5)	8	L BOWLES	32	(7)	2000	J HENRY
10	M MINNIS	30	(8)	10	A HUGHES	112	(24)	9	L BOWLES	29	(8)	10	L BOWLES	28	(9)	10	J PATEMAN	31	(6)	2001	J HENRY (2)
10	L BOWLES	30	(7)	11	J HENRY	110	(12)	11	J HENRY	28	(4)	11	A TURNBULL	26	(4)	10	A TURNBULL	31	(4)	2002	T CHADWICK
12	J PATEMAN	29	(6)	12	J PATEMAN	104	(6)	11	J PATEMAN	28	(4)	12	J HENRY	25	(5)	12	M MINNIS	27	(8)	2003	J SISMEY
13	A HUGHES	28	(11)	13	T MEASHAM	93	(11)	13	A HUGHES	22	(6)	12	J MELLOR	25	(6)	13	J HENRY	25	(5)	2004	J SISMEY (2)
14	C BRENTNALL	24	(8)	14	C BRENTNALL	87	(5)	14	C BRENTNALL	18	(3)	14	C BRENTNALL	20	(7)	14	C BRENTNALL	22	(7)	2005	T CHADWICK (2)
15	T MEASHAM	20	(5)	15	L BOWLES	84	(19)	14	T MEASHAM	18	(3)	14	T PANK	20	(5)	15	Z ROYTHORNE	17	(6)	2006	T MEASHAM
16	T PANK	16	(2)	16	C BOWLES	56	(4)	16	C BOWLES	15	(2)	16	H SMITH	19	(4)	16	T PANK	15	(3)	2007	A HUGHES
17	C BOWLES	11	(3)	17	F HOLMES	52	(3)	17	K LEVERS	13	(3)	17	K LEVERS	15	(3)	17	C BOWLES	13	(2)	2008	L SMITH
17	H SMITH	11	(4)	18	T PANK	51	(4)	18	T PANK	12	(2)	18	B ROYTHORNE	14	(4)	17	K LEVERS	13	(3)	2009	L SMITH (2)
19	J LAWSON	10	(4)	19	P CONNALLY	44	(9)	18	H SMITH	12	(3)	18	Z ROYTHORNE	14	(4)	19	P CONNALLY	12	(3)	2010	K LEVERS
20	N GULL	9	(3)	20	K LEVERS	42	(4)	20	F HOLMES	10		20	P CONNALLY	10	(3)	19	T MEASHAM	12	(3)	2011	J MELLOR
21	P CONNALLY	7	(3)	21	Z ROYTHORNE	40	(2)	20	Z ROYTHORNE	10	(2)	20	T MEASHAM	10	(2)	21	N GULL	10	(3)	2012	J MELLOR (2)
21	K ASHWORTH	7	(2)	22	N GULL	29	(4)	20	J LAWSON	10	(3)	20	J LAWSON	10	(3)	21	H SMITH	10	(4)	2013	J PATEMAN
21	K LEVERS	7	(2)	23	H SMITH	25	(8)	23	P CONNALLY	7		23	N GULL	9	(4)	23	J LAWSON	9	(3)	2014	A HALL
21	Z ROYTHORNE	7	(2)	24	B ROYTHORNE	24	(4)	23	N GULL	7		24	C BOWLES	7	(2)	24	K ASHWORTH	5	(2)	2015	A HALL (2)
25	B ROYTHORNE	6		24	J LAWSON	24	(4)	25	JJ HUGHES-DOWD	6		25	P MARTIN	6		24	B ROYTHORNE	5		2016	R LITTLERLAND
26	F HOLMES	5	(2)	26	R REES	23	(2)	26	J STEVENSON	5	(2)	26	K ASHWORTH	5	(2)	26	M WARREN	4		2017	R LITTLERLAND (2)
26	JJ HUGHES-DOWD	5	(2)	27	K ASHWORTH	21	(5)	26	R REES	5		26	J LISTER	5		26	J LISTER	4		2018	A TURNBULL
28	G HADDON	3		28	L TURNBULL	18	(2)	28	K ALI	5	(3)	26	F HOLMES	5		26	JJ HUGHES-DOWD	4	(2)	2019	A TURNBULL (2)
28	S GILLARD	3	(2)	28	JJ HUGHES-DOWD	18	(3)	26	C BULLOCK	5		29	D BARKER	4		29	C DAVENPORT	3		2020	N/A
28	S SLATER	3	(2)	30	K ALI	16	(5)	26	K ASHWORTH	5	(2)	29	Ca HOLLAND	4	(2)	29	S BLATER	3	(2)	2021	H SMITH
28	C BULLOCK	3		30	J LISTER	16	(2)	31	G HADDON	4	(2)	29	JJ HUGHES-DOWD	4		29	D BARKER	3		2022	L BOWLES
28	M WARREN	3		32	C BULLOCK	14	(4)	31	M WARREN	4	(2)	32	C DAVENPORT	3		29	J WOODHOUSE	3			
28	J LISTER	3	(2)	33	M WARREN	13	(2)	31	J LISTER	4		32	M WARREN	3		33	K ALI	2	(2)		
28	L TURNBULL	3		34	S GILLARD	12	(3)	31	B ROYTHORNE	4		32	M BUCKLEY	3		33	C BULLOCK	2			
35	J STEVENSON	2		35	C DAVENPORT	10		35	S SLATER	3	(2)	32	E WOODHOUSE	3	(2)	33	L BLAKE	2			
35	R REES	2		35	G HADDON	10		35	K SCHOFIELD	3		36	S SLATER	2		33	P MARTIN	2			
35	Ca HOLLAND	2		35	P MARTIN	10	(2)	35	L TURNBULL	3	(2)	36	J STEVENSON	2		33	F HOLMES	2			
35	A CHATTLE	2		38	S SLATER	9	(4)	35	J WOODHOUSE	3		36	R REES	2		33	G REYES-ENGLAND	2			
35	E WOODHOUSE	2		38	R COOK	9	(2)	39	C DAVENPORT	2		36	K ALI	2	(2)	39	S GILLARD	1			
40	C DAVENPORT	1		40	K COOK	8	(3)	39	L BLAKE	2		36	M LITTLERLAND	2		39	K SCHOFIELD	1			
40	K ALI	1		41	J STEVENSON	6		39	A CHATTLE	2		41	K SCHOFIELD	1		39	G HADDON	1			
40	K COOK	1		41	Ca HOLLAND	6		39	P MARTIN	2		41	J BULLOCK	1		39	J STEVENSON	1			
40	R COOK	1		43	D BARKER	4		39	G REYES-ENGLAND	2		41	A HARTLEY	1		39	E HENRY	1			
40	L BLAKE	1		43	C CLARK	4	(3)	44	S GILLARD	1		41	C BULLOCK	1		39	J BULLOCK	1			
40	P MARTIN	1		43	R HUGHES	4		44	E HENRY	1		41	K COOK	1		39	C CLARK	1			
40	B JEFFRIES	1		43	B BROOKS	4		44	J BULLOCK	1		41	K JACKSON	1		39	R REES	1			
40	M LITTLERLAND	1		47	K SCHOFIELD	3	(2)	44	S TAGUE	1		41	M BRADLEY	1		39	K COOK	1			
40	D PAUL	1		47	M McNULTY	3		44	L CAPEWELL	1		41	J ELMORE	1		39	S TAGUE	1			
40	J WOODHOUSE	1		47	K JACKSON	3		44	M BUCKLEY	1		41	D PAUL	1		39	K JACKSON	1			
				47	A WATHEY	3		44	B JEFFRIES	1		41	S ROYTHORNE	1		39	A WATHEY	1			
				47	A CHATTLE	3		44	M LITTLERLAND	1		41	J WOODHOUSE	1		39	Ca HOLLAND	1			
				47	B JEFFRIES	3		44	J THOMPSON	1						39	M BUCKLEY	1			
				47	D PAUL	3	(2)	44	E DOYLE	1						39	A CHATTLE	1			
				54	J WATSON	2										39	M BRADLEY	1			
				54	S SCHULE	2										39	M LITTLERLAND	1			
				54	E HENRY	2										39	L TURNBULL	1			
				54	J BULLOCK	2										39	E DOYLE	1			
				54	S TAGUE	2	(2)														
				54	M BRADLEY	2															
				54	M WESTON	2															
				54	M LITTLERLAND	2															
				54	E STOTT-ZAFIROPOULOS	2															
				54	L BROOKS	2															
				54	D JACKSON	2															
				54	J THOMPSON	2															
				54	E WOODHOUSE	2															
				67	P WALKER	1															
				67	T SHARP	1															
				67	R LEY	1															
				67	A HARTLEY	1															
				67	J MOSEDALE	1															
				67	D SPENCER	1															
				67	T REES	1															
				67	M YEOMANS	1															
				67	A OXSPRING	1															
				67	L BLAKE	1															
				67	J GRATTON	1															
				67	G REYES-ENGLAND	1															
				67	S ROYTHORNE	1															
				67	J MARTINEZ	1															
				67	E DOYLE	1															
				67	J WOODHOUSE	1															
				67	R HUGHES	1															

IQR Means Individual Qualifying Rounds I.E. Yellow, Green, Red and Blue Lane on a Normal Club Night

Outright Track Record Holders After DHORC 677

Adults

Pos	Name	Qualifying	F1	GC	F1	GC	Total
			Fastest Laps	Fastest Laps	Race Laps	Race Laps	
1	L Pateman	36	45	64	28	50	223
2	S Goodlip	22	37	11	31	18	119
3	A Smith	29	10	26	11	24	100
4	N Sismey	16	8	12	16	16	68
5	J Sismey	15	7	8	14	12	56
6	M Chadwick	12			8	9	29
7	W Lander	9	5	3	6		23
8	P Rees	3	3		11	3	20
9	A McPeake	4	3	5	7		19
10	J Tague	4	3	2	3	5	17
11	J Lymer	4	2	1	2	1	10
12	T Baldock	3	1	1	1	2	8
13	D Garbett	1	1	1	3	1	7
13	A Turnbull	2	2		3		7
15	L Smith	2	1	3			6
16	C Roythorne		2	2		1	5
17	J Neale				2	1	3
17	S Anand	1			1	1	3
17	T Chadwick		1		2		3
17	J Lamb	1		1	1		3
21	M Allsopp				2		2
21	S Lander			1	1		2
21	C Bowles	1	1				2
24	G Peach		1				1
24	D McPeake		1				1
24	J Roythorne				1		1
24	JJ Hughes-Dowd		1				1
24	S Smith				1		1
24	S Pank				1		1
Total		154	123	132	137	138	741

Note: Some Records Can Be Held By More Than One Member - Highlighted Names 2023 Members

Outright Track Record Holders After DHORC 677

Juniors

Pos	Name	Qualifying	F1	GC	F1	GC	Total
			Fastest Laps	Fastest Laps	Race Laps	Race Laps	
1	A Turnbull	31	22	16	34	17	120
2	R Litherland	24	21	26	13	28	112
3	J Sismey	15	15	12	11	17	70
4	A Hall	12	8	6	13	11	50
5	T Chadwick	7	6	10	7	19	49
6	L Bowles	16	4	5	6	11	42
7	AJ McPeake	10	9	4	9	4	36
8	T Measham	6	4	1	13	3	27
8	J Henry	2	9	5	9	2	27
10	J Mellor	10	4	4	2	4	24
11	H Smith	7	5	5	3	2	22
12	M Minnis	6	2	4	2	5	19
13	Z Roythorne	2	2	6		8	18
14	J Pateman	4	4	5	1	3	17
15	B Roythorne	1	1	6		2	10
16	F Holmes	1	3	2	3		9
16	C Brentnall		2	3		4	9
18	J Lawson	1	2	2	3		8
18	A Hughes	2	1	5			8
18	L Smith		4		4		8
21	T Pank		1	3	2		6
21	C Bowles	2	1		1	2	6
23	E Woodhouse	2	1	2			5
24	P Connally		1	3			4
24	R Rees	1	1	1		1	4
24	K Ashworth	1	1	1		1	4
24	L Turnbull	1	1		2		4
24	J Woodhouse	1		1	2		4
29	K Levers		1		1	1	3
29	JJ Hughes-Dowd	2	1				3
31	P Martin		1		1		2
31	N Gull		1		1		2
33	Ca Holland			1			1
33	E Henry		1				1
33	C Clark					1	1
33	K Ali				1		1
33	B Brooks				1		1
33	J Elmore		1				1
33	S Roythorne			1			1
33	A Hartley			1			1
Total		167	141	141	145	146	740

Note: Some Records Can Be Held By More Than One Member - Highlighted Names 2023 Members

DHORC Statistics 2023

Poles		Adult				Junior				Poles	
Records		Name	Total	2023	Name	Total	2023	Records			
All Time		L Pateman	128	6	L Bowles	30	12	All Time			
L Pateman	128	S Goodlip	93	6	H Smith	11		R Litherland	61		
Season		N Sismey	86	1	J Lawson	10		Season			
S Goodlip	17	A Smith	55	5	JJ Hughes-Dowd	5	4	L Smith	21		
		P Rees	19	1	E Woodhouse	2	2				
		L Smith	6		J Woodhouse	1	1				
		D Garbett	5								
		G Peach	2								
		C Bowles	2								
		A Turnbull	2	1							
Race Wins		Adult				Junior				Race Wins	
Records		Name	Total	2023	Name	Total	2023	Records			
All Time		L Pateman	121	5	L Bowles	29	13	All Time			
L Pateman	121	S Goodlip	89	6	H Smith	12		A Hall	49		
Season		N Sismey	86	1	J Lawson	10		Season			
W Lander	16	A Smith	49	5	JJ Hughes-Dowd	6	5	L Smith	20		
		P Rees	29	1	J Woodhouse	3	2	A Hall	20		
		D Garbett	4		J Thompson	1					
		L Smith	4		E Doyle	1					
		A Turnbull	4	1							
		G Peach	3								
		R Litherland	2								
		S Smith	1	1							
Fast Laps		Adult				Junior				Fast Laps	
Records		Name	Total	2023	Name	Total	2023	Records			
All Time		L Pateman	285	5	L Bowles	28	12	All Time			
L Pateman	285	S Goodlip	60	6	H Smith	19	1	J Sismey	59		
Season		A Smith	57	5	J Lawson	10	1	Season			
L Pateman	19	N Sismey	51	1	JJ Hughes-Dowd	3	2	L Smith	21		
A Smith	19	P Rees	12		E Woodhouse	3	3				
		L Smith	7		J Woodhouse	1	1				
		D Garbett	5								
		C Bowles	4	1							
		G Peach	3								
		A Turnbull	2								
		JJ Hughes-Dov	1	1							
Race Laps		Adult				Junior				Race Laps	
Records		Name	Total	2023	Name	Total	2023	Records			
All Time		L Pateman	189	7	L Bowles	32	15	All Time			
L Pateman	189	N Sismey	91	1	H Smith	10		R Litherland	63		
Season		S Goodlip	73	7	J Lawson	9		Season			
W Lander	16	A Smith	61	4	JJ Hughes-Dowd	4	3	A Hall	22		
		P Rees	23		J Woodhouse	3	2				
		L Smith	10		E Doyle	1					
		D Garbett	7								
		G Peach	2								
		A Turnbull	2								
		C Bowles	2								
		S Smith	1	1							

Distance Covered In DHORC Club Championship 2023

Pos	Competitor	Class	Laps	Feet	Feet / Race	Miles	Races
1	S Goodlip	A	1,634.3	164,783	2,354	31.2	70
2	P Rees	A	1,541.0	156,132	2,082	29.6	75
3	A Turnbull	A	1,521.8	154,875	2,212	29.3	70
4	N Sismey	A	1,492.5	149,688	2,108	28.3	71
5	L Pateman	A	1,480.6	147,556	2,342	27.9	63
6	L Blacker	A	1,389.2	139,973	1,866	26.5	75
7	A Smith	A	1,354.8	135,807	2,302	25.7	59
8	D Turnbull	A	1,270.1	128,965	2,015	24.4	64
9	C Bowles	A	1,217.1	123,528	2,206	23.4	56
10	JJ Hughes-Dowd	J	1,215.9	123,078	1,810	23.3	68
11	L Bowles	J	1,191.9	120,490	1,943	22.8	62
12	G Peach	A	1,056.9	104,849	2,140	19.9	49
13	D Hughes-Dowd	A	1,003.4	102,032	1,570	19.3	65
14	S Gray	A	978.5	98,472	1,824	18.6	54
15	R Litherland	A	1,013.1	97,937	2,129	18.5	46
16	D Latham	A	792.7	82,198	1,712	15.6	48
17	J Woodhouse	J	786.7	81,129	1,591	15.4	51
18	A Woodhouse	A	774.4	79,276	1,652	15.0	48
19	A Stevenson	A	764.9	76,730	1,827	14.5	42
20	T Stevenson	J	667.4	66,894	1,338	12.7	50
21	H Smith	J	589.0	60,428	1,679	11.4	36
22	S Smith	A	583.3	60,046	1,716	11.4	35
23	E Woodhouse	J	514.1	53,027	1,082	10.0	49
24	J Thompson	A	527.1	51,313	1,655	9.7	31
25	R Lawson	A	489.7	47,247	1,524	8.9	31
26	A Thompson	A	464.9	45,722	1,759	8.7	26
27	JJ Hughes-Dowd	A	428.2	43,912	1,996	8.3	22
28	J Lawson	J	417.9	39,982	1,538	7.6	26
29	L Smith	A	284.6	30,434	1,602	5.8	19
30	H Smith	A	267.7	27,663	1,976	5.2	14
31	L Bowles	A	254.1	26,171	2,013	5.0	13
32	M Dutson	A	218.9	22,725	1,337	4.3	17
33	D Garbett	A	199.0	21,106	2,111	4.0	10
34	E Doyle	J	145.9	15,513	1,724	2.9	9
35	J Lawson	A	161.3	15,319	1,702	2.9	9
36	L Haymes	A	70.4	7,480	1,496	1.4	5
Pos	Competitor	Class	28,763.3	2,902,481.4	1,831.4	549.7	1,538

Next Circuit

Long Beach



Where Do We Race Next?

What Are The Records?

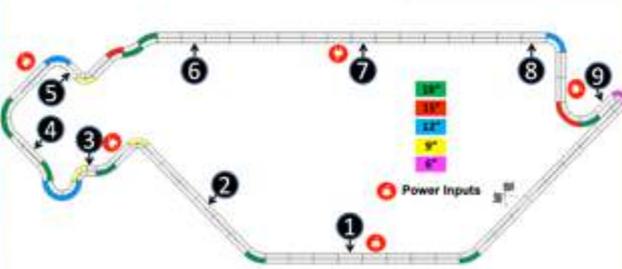
Who Has Been On The Podium?

Circuit History

The Grand Prix of **Long Beach** (known as Acura Grand Prix of Long Beach since 2019 for naming rights reasons) is an IndyCar Series race held on a street circuit in downtown Long Beach, California. Christopher Pook is the founder of the event. It was the premier race on the CART/Champ Car World Series calendar from 1996 to 2008, and the 2008 race was the final Champ Car series race prior to the formal unification and end of the open-wheel "split" between CART and IRL. Since 2009, the race has been part of the unified IndyCar Series. The race is typically held in April. It is one of the longest continuously running events in Indy car racing and is considered one of the most prestigious events on the circuit.

The Long Beach Grand Prix is the longest running major street race held in North America. It started in 1975 as a Formula 5000 race and became a Formula One event in 1976. In an era when turbocharged engines were starting to come to prominence in Formula One, Long Beach remains one of the few circuits used from the time Renault introduced turbos in 1977 until the last Long Beach Grand Prix in 1983 that never once saw a turbo-powered car take victory.

Round 6		Long Beach (USA)			Rounds 20 & 21		
Previous Results							
	Adults		1st	2nd	3rd		
DHORC 631 F1	11-Jan 2022	79'4"	P Rees	S Goodlip	L Pateman		
DHORC 632 GC	11-Jan 2022	79'4"	L Pateman	A Turnbull	S Goodlip		
DHORC 645 F1	28-Jun 2022	79'4"	N Sismey	P Rees	C Bowles		
DHORC 646 GC	28-Jun 2022	79'4"	L Pateman	A Smith	A Turnbull		
DHORC 664 GC	04-Apr 2023	79'4"	S Goodlip	L Pateman	N Sismey		
DHORC 678 F1	03-Oct 2023	79'4"					
DHORC 679 GC	03-Oct 2023	79'4"					
	Juniors		1st	2nd	3rd		
DHORC 631 F1	11-Jan 2022	79'4"	J Lawson	N/A	N/A		
DHORC 632 GC	11-Jan 2022	79'4"	J Lawson	N/A	N/A		
DHORC 645 F1	28-Jun 2022	79'4"	L Bowles	J Thompson	E Doyle		
DHORC 646 GC	28-Jun 2022	79'4"	L Bowles	J Thompson	E Doyle		
DHORC 664 GC	04-Apr 2023	79'4"	L Bowles	J Lawson	JJ Hughes-Dowd		
DHORC 678 F1	03-Oct 2023	79'4"					
DHORC 679 GC	03-Oct 2023	79'4"					
Circuit Records				Lap Length 79'4"			
Qualifying							
F1/GC	A Smith.	04Apr23	120.2 Laps				
F1	L Pateman	11Jan22	54.1 Laps				
GC	L Pateman	28Jun22	73.0 Laps				
Fastest Laps							
F1	S Goodlip	11Jan22	5.46 secs				
GC	L Pateman	11Jan22	4.18 secs				
Race Laps							
F1	P Rees	11Jan22	28.2 Laps				
GC	L Pateman	28Jun22	38.8 Laps				
Final Points							
3.5 Points	L Blacker	11Jan22					
	J Lamb	11Jan22					
	A Turnbull	11Jan22					
	S Goodlip	28Jun22					
	R Litherland	04Apr23					

DHORC 678 & 679

Long Beach Best Off Chart 1

Qualifying Combined					Final Points			
Pos	Adult	Laps	MPH	Date	Pos	Adult	Pts	Date
1	A Smith	120.2	9.030	04-Apr-23	1	L Blacker	3.5	11-Jan-22
2	S Goodlip (M)	118.2	8.880	04-Apr-23	1	A Turnbull	3.5	11-Jan-22
3	L Pateman	116.7	8.767	04-Apr-23	1	J Lamb	3.5	11-Jan-22
4	A Turnbull	107.2	8.054	04-Apr-23	1	S Goodlip (M)	3.5	28-Jun-22
5	N Sismey (M)	105.2	7.903	04-Apr-23	1	R Litherland	3.5	04-Apr-23
5	P Rees (M)	105.2	7.903	04-Apr-23	6	D Garbett (M)	3.0	11-Jan-22
7	R Litherland	97.4	7.317	04-Apr-23	6	C Bowles	3.0	28-Jun-22
8	C Bowles	96.5	7.250	04-Apr-23	6	N Sismey (M)	3.0	04-Apr-23
9	G Peach (M)	96.0	7.212	04-Apr-23	6	S Gray (M)	3.0	04-Apr-23
10	D Turnbull	94.8	7.122	04-Apr-23	6	D Turnbull	3.0	04-Apr-23
11	L Blacker	93.0	6.987	04-Apr-23	11	C Cooper	2.5	11-Jan-22
12	L Bowles	92.2	6.927	04-Apr-23	11	P Rees (M)	2.5	11-Jan-22
13	R Lawson	87.6	6.581	04-Apr-23	11	J Lawson	2.5	04-Apr-23
14	JJ Hughes-Dowd	87.1	6.543	04-Apr-23	14	L Pateman	2.0	11-Jan-22
15	A Stevenson	82.4	6.190	04-Apr-23	15	R Lawson	1.5	11-Jan-22
16	J Lawson	81.4	6.115	04-Apr-23	15	L Bowles	1.5	04-Apr-23
17	A Thompson	78.1	5.867	04-Apr-23	15	JJ Hughes-Dowd	1.5	04-Apr-23
18	S Gray (M)	75.8	5.695	04-Apr-23	15	D Hughes-Dowd	1.5	04-Apr-23
19	A Woodhouse	74.4	5.589	04-Apr-23	19	G Peach (M)	1.0	11-Jan-22
20	D Hughes-Dowd	72.0	5.409	04-Apr-23	19	M Dutson	1.0	28-Jun-22
21	C Cooper	N/A	N/A	N/A	21	A Smith	0.5	28-Jun-22
21	D Garbett (M)	N/A	N/A	N/A	22	A Thompson	0.0	28-Jun-22
21	J Lamb	N/A	N/A	N/A	22	A Stevenson	0.0	04-Apr-23
21	M Dutson	N/A	N/A	N/A	22	A Woodhouse	0.0	04-Apr-23
Pos	Junior	Laps	MPH	Date	Pos	Junior	Pts	Date
1	L Bowles	92.2	6.927	04-Apr-23	1	J Thompson	2.5	04-Apr-23
2	JJ Hughes-Dowd	87.1	6.543	04-Apr-23	2	J Lawson	2.0	11-Jan-22
3	J Lawson	81.4	6.115	04-Apr-23	2	L Bowles	2.0	28-Jun-22
4	J Thompson	78.0	5.860	04-Apr-23	4	J Woodhouse	1.5	04-Apr-23
5	T Stevenson	65.4	4.913	04-Apr-23	5	E Doyle	1.0	28-Jun-22
6	J Woodhouse	60.0	4.508	04-Apr-23	5	JJ Hughes-Dowd	1.0	04-Apr-23
7	E Woodhouse	42.6	3.200	04-Apr-23	5	T Stevenson	1.0	04-Apr-23
8	E Doyle	N/A	N/A	N/A	8	E Woodhouse	0.5	04-Apr-23

Long Beach Best Off Chart 2 - F1

Qualifying					Fastest Laps					Race Laps				
Pos	Adult	Laps	MPH	Date	Pos	Adult	Time	MPH	Date	Pos	Adult	Laps	MPH	Date
1	L Pateman	54.1	8.129	11-Jan-22	1	S Goodlip (M)	5.46	9.907	11-Jan-22	1	P Rees (M)	28.2	8.474	11-Jan-22
2	P Rees (M)	52.0	7.813	11-Jan-22	2	L Pateman	5.62	9.625	11-Jan-22	2	A Smith	28.0	8.414	04-Apr-23
3	S Goodlip (M)	50.8	7.633	11-Jan-22	3	A Turnbull	5.87	9.215	11-Jan-22	3	S Goodlip (M)	27.8	8.354	11-Jan-22
4	N Sismey (M)	50.7	7.618	11-Jan-22	4	P Rees (M)	5.94	9.106	11-Jan-22	4	L Pateman	27.3	8.204	11-Jan-22
5	A Turnbull	48.1	7.227	28-Jun-22	4	C Bowles	5.94	9.106	04-Apr-23	5	N Sismey (M)	26.9	8.084	28-Jun-22
6	C Bowles	47.1	7.077	28-Jun-22	6	A Smith	5.98	9.045	28-Jun-22	6	A Turnbull	26.7	8.023	11-Jan-22
7	R Litherland	45.9	6.897	11-Jan-22	7	G Peach (M)	6.02	8.985	11-Jan-22	7	D Garbett (M)	26.2	7.873	11-Jan-22
8	A Smith	45.7	6.867	28-Jun-22	8	N Sismey (M)	6.10	8.867	28-Jun-22	8	C Bowles	25.8	7.753	28-Jun-22
9	D Garbett (M)	43.4	6.521	11-Jan-22	9	D Garbett (M)	6.12	8.838	11-Jan-22	9	L Blacker	23.6	7.092	11-Jan-22
10	R Lawson	43.0	6.461	11-Jan-22	10	R Litherland	6.25	8.655	04-Apr-23	10	S Gray (M)	23.5	7.062	11-Jan-22
11	G Peach (M)	42.1	6.326	11-Jan-22	11	D Turnbull	6.59	8.208	11-Jan-22	11	R Litherland	23.2	6.972	04-Apr-23
12	S Gray (M)	41.9	6.296	11-Jan-22	12	J Lamb	6.60	8.196	11-Jan-22	12	R Lawson	22.8	6.851	11-Jan-22
13	D Turnbull	40.9	6.145	11-Jan-22	13	S Gray (M)	6.65	8.134	11-Jan-22	12	D Turnbull	22.8	6.851	04-Apr-23
14	L Blacker	40.8	6.130	11-Jan-22	14	C Cooper	6.66	8.122	11-Jan-22	12	J Lawson	22.8	6.851	04-Apr-23
15	M Dutson	37.6	5.649	28-Jun-22	15	L Blacker	6.75	8.013	11-Jan-22	15	G Peach (M)	22.5	6.761	04-Apr-23
16	C Cooper	36.1	5.424	11-Jan-22	16	D Hughes-Dowd	6.80	7.955	04-Apr-23	16	C Cooper	21.7	6.521	11-Jan-22
17	J Lamb	33.4	5.018	11-Jan-22	17	J Lawson	7.00	7.727	04-Apr-23	17	J Lamb	20.7	6.220	11-Jan-22
18	A Thompson	31.9	4.793	28-Jun-22	18	R Lawson	7.17	7.544	11-Jan-22	18	JJ Hughes-Dowd	20.5	6.160	04-Apr-23
19	A Stevenson	N/A	N/A	N/A	19	L Bowles	7.27	7.440	04-Apr-23	19	D Hughes-Dowd	20.4	6.130	04-Apr-23
19	A Woodhouse	N/A	N/A	N/A	20	A Thompson	7.35	7.359	04-Apr-23	20	M Dutson	20.3	6.100	28-Jun-22
19	D Hughes-Dowd	N/A	N/A	N/A	21	JJ Hughes-Dowd	7.51	7.202	04-Apr-23	21	L Bowles	20.2	6.070	04-Apr-23
19	J Lawson	N/A	N/A	N/A	22	A Woodhouse	7.54	7.174	04-Apr-23	22	A Thompson	19.9	5.980	28-Jun-22
19	JJ Hughes-Dowd	N/A	N/A	N/A	23	A Stevenson	7.67	7.052	04-Apr-23	23	A Woodhouse	19.2	5.770	04-Apr-23
19	L Bowles	N/A	N/A	N/A	24	M Dutson	7.68	7.043	28-Jun-22	24	A Stevenson	18.8	5.649	04-Apr-23
Pos	Junior	Laps	MPH	Date	Pos	Junior	Time	MPH	Date	Pos	Junior	Laps	MPH	Date
1	J Lawson	40.6	6.100	11-Jan-22	1	L Bowles	6.58	8.220	28-Jun-22	1	J Lawson	22.8	6.851	04-Apr-23
2	L Bowles	36.9	5.544	28-Jun-22	2	J Thompson	6.90	7.839	04-Apr-23	2	L Bowles	21.4	6.431	28-Jun-22
3	J Thompson	31.3	4.703	28-Jun-22	3	J Lawson	6.98	7.749	11-Jan-22	3	JJ Hughes-Dowd	20.5	6.160	04-Apr-23
4	E Doyle	28.3	4.252	28-Jun-22	4	JJ Hughes-Dowd	7.51	7.202	04-Apr-23	4	J Thompson	20.4	6.130	04-Apr-23
5	E Woodhouse	N/A	N/A	N/A	5	J Woodhouse	7.8	6.979	04-Apr-23	5	E Doyle	15.5	4.658	28-Jun-22
5	J Woodhouse	N/A	N/A	N/A	6	T Stevenson	8.86	6.105	04-Apr-23	6	J Woodhouse	15.4	4.628	04-Apr-23
5	JJ Hughes-Dowd	N/A	N/A	N/A	7	E Doyle	9.50	5.694	28-Jun-22	7	T Stevenson	15.0	4.508	04-Apr-23
5	T Stevenson	N/A	N/A	N/A	8	E Woodhouse	9.6	5.617	04-Apr-23	8	E Woodhouse	11.9	3.576	04-Apr-23



Long Beach Best Off Chart 3 - GC

Qualifying					Fastest Laps					Race Laps				
Pos	Adult	Laps	MPH	Date	Pos	Adult	Time	MPH	Date	Pos	Adult	Laps	MPH	Date
1	L Pateman	73.0	10.968	28-Jun-22	1	L Pateman	4.18	12.940	11-Jan-22	1	L Pateman	38.8	11.660	28-Jun-22
2	A Smith	66.1	9.932	28-Jun-22	2	A Smith	4.43	12.210	04-Apr-23	2	S Goodlip (M)	35.8	10.758	04-Apr-23
3	A Turnbull	65.8	9.887	28-Jun-22	3	S Goodlip (M)	4.54	11.914	04-Apr-23	3	N Sismey (M)	34.7	10.427	28-Jun-22
4	P Rees (M)	61.8	9.286	28-Jun-22	4	D Garbett (M)	4.65	11.632	11-Jan-22	4	A Smith	34.0	10.217	04-Apr-23
5	N Sismey (M)	61.2	9.195	28-Jun-22	5	C Bowles	4.72	11.460	28-Jun-22	5	A Turnbull	33.6	10.097	28-Jun-22
6	S Goodlip (M)	61.1	9.180	11-Jan-22	6	R Litherland	4.74	11.412	11-Jan-22	6	C Bowles	33.4	10.037	28-Jun-22
7	C Bowles	60.6	9.105	28-Jun-22	7	N Sismey (M)	4.79	11.292	28-Jun-22	7	P Rees (M)	32.5	9.766	11-Jan-22
8	D Garbett (M)	59.9	9.000	28-Jun-22	8	J Lamb	4.90	11.039	11-Jan-22	8	R Litherland	31.8	9.556	04-Apr-23
9	R Litherland	59.0	8.865	11-Jan-22	9	G Peach (M)	4.91	11.016	11-Jan-22	9	D Garbett (M)	30.4	9.135	28-Jun-22
10	G Peach (M)	55.5	8.339	11-Jan-22	10	A Turnbull	4.92	10.994	28-Jun-22	10	G Peach (M)	30.2	9.075	11-Jan-22
11	D Turnbull	53.4	8.202	28-Jun-22	11	P Rees (M)	4.97	10.883	11-Jan-22	11	J Lamb	29.2	8.775	11-Jan-22
12	L Blacker	50.4	7.573	28-Jun-22	12	L Blacker	5.19	10.422	28-Jun-22	12	D Turnbull	28.4	8.534	04-Apr-23
12	A Thompson	50.4	7.573	28-Jun-22	13	C Cooper	5.30	10.206	11-Jan-22	13	R Lawson	27.8	8.354	11-Jan-22
14	R Lawson	48.8	7.332	11-Jan-22	14	JJ Hughes-Dowd	5.33	10.148	04-Apr-23	13	J Lawson	27.8	8.354	04-Apr-23
15	C Cooper	48.6	7.302	11-Jan-22	15	D Turnbull	5.40	10.017	11-Jan-22	15	L Bowles	27.6	8.294	04-Apr-23
16	S Gray (M)	48.3	7.257	28-Jun-22	16	L Bowles	5.52	9.799	04-Apr-23	16	L Blacker	27.3	8.204	28-Jun-22
17	J Lamb	48.2	7.242	11-Jan-22	17	M Dutson	5.73	9.440	28-Jun-22	17	C Cooper	26.1	7.843	11-Jan-22
18	M Dutson	37.9	5.695	28-Jun-22	18	R Lawson	5.74	9.423	11-Jan-22	18	S Gray (M)	25.5	7.663	11-Jan-22
19	A Stevenson	N/A	N/A	N/A	19	J Lawson	5.76	9.391	04-Apr-23	18	JJ Hughes-Dowd	25.5	7.663	04-Apr-23
19	A Woodhouse	N/A	N/A	N/A	20	A Thompson	5.93	9.122	28-Jun-22	20	A Thompson	25.2	7.573	28-Jun-22
19	D Hughes-Dowd	N/A	N/A	N/A	21	S Gray (M)	6.21	8.710	04-Apr-23	21	M Dutson	25.0	7.513	28-Jun-22
19	J Lawson	N/A	N/A	N/A	22	D Hughes-Dowd	6.55	8.258	04-Apr-23	22	A Stevenson	23.4	7.032	04-Apr-23
19	JJ Hughes-Dowd	N/A	N/A	N/A	23	A Stevenson	6.63	8.158	04-Apr-23	23	A Woodhouse	22.3	6.701	04-Apr-23
19	L Bowles	N/A	N/A	N/A	24	A Woodhouse	6.95	7.783	04-Apr-23	24	D Hughes-Dowd	20.5	6.160	04-Apr-23
Pos	Junior	Laps	MPH	Date	Pos	Junior	Time	MPH	Date	Pos	Junior	Laps	MPH	Date
1	L Bowles	48.7	7.317	28-Jun-22	1	L Bowles	5.73	9.440	28-Jun-22	1	L Bowles	27.6	8.294	04-Apr-23
2	J Lawson	47.4	7.122	11-Jan-22	2	JJ Hughes-Dowd	5.85	9.246	04-Apr-23	2	J Lawson	25.8	7.753	04-Apr-23
3	J Thompson	39.3	5.905	28-Jun-22	3	E Doyle	5.88	9.199	28-Jun-22	3	JJ Hughes-Dowd	24.6	7.392	04-Apr-23
4	E Doyle	36.1	5.424	28-Jun-22	4	J Lawson	5.96	9.076	11-Jan-22	4	J Thompson	23.2	6.972	28-Jun-22
5	E Woodhouse	N/A	N/A	N/A	5	J Thompson	6.32	8.559	04-Apr-23	5	E Doyle	21.3	6.401	28-Jun-22
5	J Woodhouse	N/A	N/A	N/A	6	J Woodhouse	7.61	7.108	04-Apr-23	6	T Stevenson	19.3	5.800	04-Apr-23
5	JJ Hughes-Dowd	N/A	N/A	N/A	7	T Stevenson	7.64	7.080	04-Apr-23	7	J Woodhouse	16.8	5.048	04-Apr-23
5	T Stevenson	N/A	N/A	N/A	8	E Woodhouse	10.21	5.298	04-Apr-23	8	E Woodhouse	11.6	3.486	04-Apr-23





LEXAN BODY CATALOGUE

Legends

SWB = 38mm (1.5")
between axle centres

LWB = 41mm (1.6")
between axle centres



AC Cobra
Convertible
LWB



Acura NSX
GT3 2017
LWB
30mm Clip



Alfa Romeo 155
Touring Car
LWB
29mm Clip



Alfa Romeo
BTCC
LWB
30mm Clip



Alfa Romeo
TZ3 Corsa
SWB
29mm Clip



Aston Martin
Vantage GT3
LWB



Audi
R8LMS GT3
LWB



Audi S3
BTCC
LWB
27mm Clip



Austin
Mini Cooper
SWB
28mm Clip



Bentley
Continental GT3
LWB
30mm Clip



BMW
320i Turbo Grp5
SWB
27mm Clip



BMW 1 Series
BTCC
LWB
29mm Clip



BMW
M1
SWB
30mm Clip


			
BMW M3 GT2 LWB 27mm Clip	BMW Z4 GT3 LWB	BMW Z8 Convertible LWB 30mm Clip	Bugatti EB110 SWB 32mm Clip
			
Bugatti Veyron LWB 31mm Clip			
			
Chevrolet Nastruck LWB 30mm Clip	Chevron B19 SWB or LWB 29mm Clip	Corvette C5r GT SWB 30mm Clip	Corvette C7r GT 2017 LWB 31mm Clip
			
Corvette C8r GT3 LWB	Corvette Daytona Prototype SWB 30mm Clip	Corvette 1969 Stingray SWB 30mm Clip	
			
Datsun 240Z SWB 27mm Clip	Datsun Fairlady 2000 LWB 26mm Clip	Dodge Challenger LWB 31mm Clip	

			
Ferrari 250 gt Berlinetta Lusso SWB 30mm Clip	Ferrari 250 GTO LWB 29mm Clip	Ferrari 308 GTb LWB 28mm Clip	Ferrari 365 GTb Daytona SWB 28mm Clip
			
Ferrari 488 Gte LWB 29mm Clip	Ferrari 512 LM SWB or LWB 29mm Clip	Ferrari 575 GTc LWB 30mm Clip	Ferrari 612 Can-Am SWB 32mm Clip
			
Ferrari F40 SWB 32mm Clip	Ferrari Testarossa SWB 32mm Clip	Ford Capri SWB 30mm Clip	Ford Escort SWB 29mm Clip
			
Ford Custom Van LWB 30mm Clip	Ford Focus RS BTCC LWB 29mm Clip	Ford 2006 GT LWB 29mm Clip	Ford 2016 GT LWB Body Pins Only
			
Ford GT40 SWB 29mm Clip	Ford 2005 Mustang LWB 27mm Clip		

			
Honda Civic BTCC LWB 28mm Clip	Honda Integra LWB 28mm Clip	Honda S2000 SWB 26mm Clip	
			
Jaguar D Type LWB 30mm Clip	Jaguar XJ 220 LWB 32mm Clip	Jaguar XJR 5 (Grp 44) SWB 32mm Clip	Jaguar XJR 9 (Grp C) SWB or LWB 33mm Clip
			
Jaguar XKR GT3 LWB 30mm Clip			Koenigsegg CCX LWB 30mm Clip
			
Lamborghini Contach SWB 29mm Clip	Lamborghini Huracan GT3 LWB 32mm Clip	Lamborghini Miura Concept LWB 30mm Clip	Lamborghini Miura Jota SWB 28mm Clip
			
Lancia LC2 SWB 31mm Clip	Lotus Elise LWB 27mm Clip	Lotus Espirit LWB	Lotus Europa LWB 31mm Clip

			
Matchbox Hi-Tailer LWB 33mm Clip	Mazda 787b (Grp C) LWB 30mm Clip	Mazda RX7 SWB 27mm Clip	McLaren F1 GTr LWB
			
McLaren MP4 12C GT3 LWB 28mm Clip	Mercedes Gullwing 300SL SWB	Mercedes 300SLR LWB	Mercedes CLK GTB LWB 30mm Clip
			
Mercedes DTM Car LWB 30mm Clip	MG 6GT BTCC LWB 28mm Clip	Mini Mini Cooper LWB 27mm Clip	Morris Minor LWB 27mm Clip
			
Mustang 1967 GT 500 SWB 30mm Clip	Mustang Mach 1 SWB 30mm Clip		
			
Nascar SWB 32mm Clip	Nissan 300ZX SWB 31mm Clip	Nissan March 86G Gtp SWB or LWB 30mm Clip	Nissan R390 GT LWB 32mm Clip

			
Nissan 1989 R89C LWB 32mm Clip	Nissan 1977 Skyline GT-R LWB 27mm Clip	Nissan R32 Skyline SWB 30mm Clip	Nissan Grp C SWB 32mm Clip
			
Pagani Huayra LWB 29mm Clip	Pagini Zonda C12 LWB 30mm Clip	Panoz 1999 LMP-1 LWB 32mm Clip	Peugeot 905 Grp C SWB or LWB 31mm Clip
			
Pontiac 1977 Firebird LWB 30mm Clip	Porsche 908 SWB 29mm Clip	Porsche 910 LWB 32mm Clip	Porsche 911 GT3 SWB 27mm Clip
			
Porsche 911 Turbo RSR GT3 LWB 28mm Clip	Porsche 917 SWB or LWB 31mm Clip	Porsche 934 Turbo RSR SWB 26mm Clip	Porsche 935 Turbo SWB 28mm Clip
			
Porsche 956 Grp C SWB 31mm Clip	Porsche 959 SWB 29mm Clip	Porsche 962 Grp C LWB 32mm Clip	

			
Renault Clio Cup Car LWB 30mm Clip	Renault Clio V6 LWB 29mm Clip	Renault Megane Trophy LWB 30mm Clip	Renault RS01 GT LWB 28mm Clip
			
Saleen S7 LWB	Sauber Mercedes C11 Grp C SWB or LWB 32mm Clip	Shadow MK 11a LWB 31mm Clip	Shelby Cobra Daytona Coupe SWB 31mm Clip
			
Subaru Levorg BTCC LWB 28mm Clip			
			
Toyota 88C-V Grp C SWB or LWB 32mm Clip	Toyota GT-One LWB	Triumph TR7 LWB 28mm Clip	TVR Sagaris LWB
			
Wiesmann GT MF5 SWB or LWB			Zakspeed Grp 5 Capri SWB or LWB 30mm Clip

Where is DHORC?

Derby HO Racing Club 

www.dhorc.co.uk

dhorc

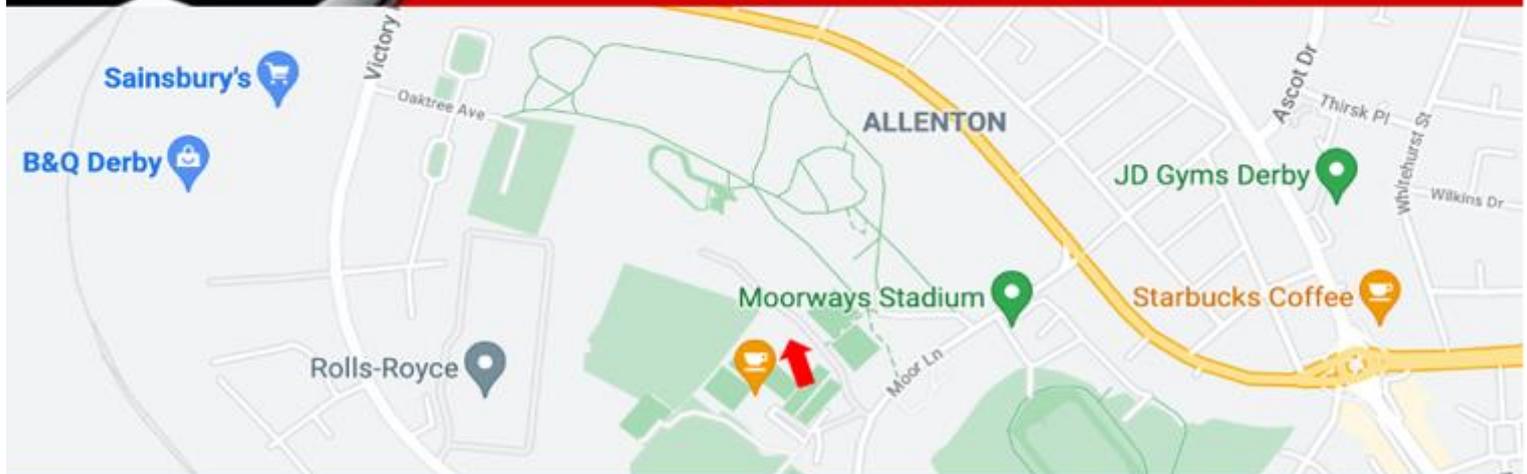
Home of HO Le Mans

TOMY AFX
TYCO

Derby H:O Racing Club
A Record Breaking Club



www.dhorc.co.uk



DHORC's Club Room

DERBY LEISURE
& EVENTS VENUE



Derby Leisure Ltd Table Tennis Room

Derby Leisure Ltd,
Moor Lane, Allenton
Derby, DE24 9HY

Derby HO Racing Club 
www.dhorc.co.uk
dhorc
Home of HO Le Mans
Carrera
DIGITAL

Nick Sismey
sismey80@hotmail.co.uk
07984 339192