

This Week: Swadlincote & Ashby Round Tables and Birthday Party Events



History and Key Facts

HO Club founded on 7 July 1992

- DHORC: Derby HO Racing Club ("HO" Is The Scale = 1/64th)
- Tenant at Great Northern Classics, open to all!
- Home of world famous international Le Mans 24 Hour race.
- · Smaller scale version of Scalextric, once set up works all night!
- · Four and Eight lane circuits
- Computerised timing
- Statistics for every meeting and every member since July 1992
- · Over 20 race meetings each year
- · 50+ circuit designs, up to 567 feet in length
- · Eight-lane routed DHORCingham oval
- Two car categories Tyco open wheel (F1)
 - Tomy SGP, BSRT, VSR enclosed wheel (GC)

Carrera Digital Club 1st race 18 January 2022

- 1/32nd Carrera Digital GT Cars
- 15 Evenings a year, minimum 3x15-minute races per driver per evening.
- 13 circuits, including 2 Sprint circuits
- · Full computerised timing and stats through SmartRace App

The Club Nights and Magazine Coverage

но

- Racing starts between 18:45 and 19:00 hours Finished by 21:30 hours
- · Minimum of four 3-minute qualifying races & up to two Finals (F1 & GC) for each member
- · Championship points for all members
- · Magazine produced for every meeting covering every member & track statistic

Carrera Digital

- Racing starts between 18:00 and 18:15 hours Finished by 21:30 hours
- Magazine produced after each evening
- Championship points for all members
- Rules & regulations booklet covering all the DHORC rules produced each year
- · Great family atmosphere, a help-all culture

Membership Fees, Car Costs and Prizes

- Adult £40 and junior (under 16) £20 for HO & Carrera, £50/£25 combined
- Only £50 Total expenditure for two cars HO Cars, £65 one Carrera
- · All cars and spares can be bought at club
- Adult, Masters (over 56), Junior (16 & under) HO Championships
- Adult & 70+ Carrera Championships



















DIGITAL

Home of HO Le Mans

Two Corporate Events in four days kept us busy this week with Swadlincote and Ashby Round Tables taking on our Cadwell Park track the day after our Club Nights and then a 4 and 6 year olds' birthday party the following Sunday. Thank you so much to all who supported these as covered later in the magazine.

The next two are both at Great Northern Classics (GNC) with the UK Car Events meeting on 01Mar25 and the GNCs first birthday event on 15Mar25. We will be running our new for 2025 HO Gazebo track at both.

While on the subject of Corporate Events, unfortunately we have lost the Donington Historic Festival as the new organisers asked us to move our track to the centre of Donington Park which we declined.

On a more positive note, despite reaching 53 members across both HO and Carrera Digital, we continue to receive requests from new potential Members who would like to come and see what we are about. It looks like we may have to start a waiting list, which is unprecedented. This must be influenced by the fact that our Facebook followers continue to increase. We added another thousand in two days this week taking us to 29,000.

Congratulations to **Chris Bowles** for becoming the first Adult to win two Club Nights this year, to **Gordon Reynold** for taking his first Masters' win in only his second Club Night and to **JJ Hughes-Dowd** for taking all five Junior Club Night wins in 2025

Nick Sismey

Front Cover: DHORC stalwart Stuart Gray in marshalling mode.

Home of HO Le Mans	omm	ittee2	2025 Derky HO. Le Mans. Child
Chairman / Treasurer	Nick Sismey	M 07984 339 192	sismey80@hotmail.co.uk
Vice Chairman	Phil Rees	M 07912 378 652	dhorcman.p.r@ntlworld.com
Secretary	Laura Edwards	M 07501 217 254	laurabubbles07@hotmail.co.uk
CO Spares	Stuart Gray	M 07874 253 955	stuartcgray7@btinternet.com
HO Spares + HO & CD Race Control	Lewis Blacker	M 07713 059 906	lewisjayblacker@outlook.com
HO Race Control	Dan Turnbull	M 07751 302 255	danielturnbull@btinternet.com
HO Race Control & YouTube	Dan Hughes-Dowd	M 07568 480 438	dthd1984@gmail.com
HO & CD Race Control	Liam Smith	M 07477 698 158	liam-smith-93@hotmail.co.uk
Carrera Digital Race Control	Dean Garbett	M 07964 854 084	garbettd@sky.com
HO Carrera Digital Scrutineer	Angus Smith	M 07591 813 431	angus@angussmith500.plus.com
HO Carrera Digital Scrutineer	Simon Goodlip	M 07803 551708	simon.goodlip@sky.com
Carrara Dicital	Steve White	M 07859 999 480	wslotcarsteve@gmail.com

THIS SLOT CAR MAGAZINE IS PUBLISHED AND COPYRIGHT 2025 BY DHORC, AND NO PORTION MAY BE REPRODUCED OR TRANSMITTED WITHOUT WRITTEN PERMISSION, AND MAY CONTAIN ARTICLES AND GRAPHICS REPRINTED WITH THE PERMISSION OF THE ORIGINAL COPYRIGHT HOLDER, WHO RETAINS ALL RIGHTS,

Con	tents7 <mark>2</mark> 4
Page	LENLS.
003	Editorial
004	Contents
005	News & Views
	Including ⁷ 1. Acknowledgements
	2. Swadlincote and Ashby Round Tables Event
	⁵ 3. Another 1,000 Facebook Followers in 48 hours!
	4. Phil Rees goes back into HO semi-retirement
	⁵ . Albie and Chester's Birthday Party
006	2025 Calendar
008	2025 Winners & Continuous Club Night Attendance Records
010	DHORC Official Clothing
012	Slot Cars & Spares
014	Razorlite Lexans HO
5	
015	Race Report – Cadwell Park GC – 18 February 2025 - Round 05 of 35 Including
	Page 25 - Race Results
	Page 31 - Best Results
	Page 37 - Championship Tables
045	Manukaani Otatiatiaa
045	Members' Statistics
059	Next Circuit - Monaco – 11 March 2025 - Rounds 06 & 07 of 35
061	Rules and Regulations
062	Razorlite Lexans HO Catalogue
	SLOTCARSDIRECT
	UK's HO 1/64th Slot Car Specialist
	We specialize in Tomy AFX, Viper Scale Racing
	and Buildog Racing Products.
	and bounds sharing reports.
	RACING -
-	
	Viper Scale Racing
	iper state macing

Page 4



News & Views......724

1. Acknowledgements for DHORC 724

Phil Rees Parc Ferme & everything else **Steve Whittaker** Setting Up, Marshalling & PA Setting up & Marshalling Luca Whittaker Kev Spink Setting Up, Marshalling & PA Adi Rowland Setting Up, Marshalling & PA Marshalling & Packing Away Stuart Grav Lewis Blacker Race Control, Spares & PA Angus Smith Marshalling Dan Turnbull Race Control Dan Hughes-Dowd Marshalling & YouTube Andrew Woodhouse Marshalling Max Blake Marshalling

JJ Hughes-Dowd Marshalling Lee Pateman Marshalling Alan Stevenson Marshalling Reuben Litherland Marshalling **Denis Latham** Marshalling Chris Bowles Marshalling Nick Jarram Marshalling **James Wardle** Marshalling Gordon Reynold Marshalling JT Hughes-Dowd Marshalling Jenson Woodhouse Marshalling Colin Blake Marshalling

2. Swadlincote and Ashby Round Tables Event

With thanks to **Stuart Gray, Adi Rowland, Nick Sismey, Kev Spink** and **Steve Whittaker** we ran a corporate event for Swadlincote and Ashby Round Tables on Wednesday 19Feb25 on our fourlane Tomy AFX Cadwell Park circuit at Great Northern Classics Derby.

Thanks also to **Greg Gibbs** for organising the teams and to **Satnam** for providing the food at the Tramshed Café.



Ŧ

dherc HO Calendar 2025 dherc

Day	Date	Location	Rounds	Track
Tuesday	07-Jan	Conference Room	1(F1) 2(GC)	Miami
Tuesday	28-Jan	Conference Room	3 (F1)	Interlagos 📀
Sat/Sun	08/09Feb	Mezzanine / The Tram Shed	Corporate 01	Italian Day
Tuesday	18-Feb	Conference Room	4 (F1) 6(GC)	Cadwell Park 💦
Wednesday	19-Feb	Conference Room	Corporate 02	Swadlincote Round Table
Sunday	23-Feb	The Yard, Dolomite Brewery	Corporate 03	Birthday Party
Saturday	01-Mar	Mezzanine / The Tram Shed	Corporate 04	UK Car Events/GNC Coffee & Car Meet
Tuesday	11-Mar	Mezzanine / The Tram Shed	6(F1) 7(GC)	Monaco (New)
Saturday	15-Mar	Mezzanine / The Tram Shed	Corporate 05	GNC Birthday
Tuesday	01-Apr	Conference Room	8(F1) 9(GC)	Long Beach
Tuesday	29-Apr	Conference Room	10 (F1) 11 (GC)	Zandvoort
Tuesday	13-May	Conference Room	12 (F1) 18 (GC)	Nashville
Tuesday	03-Jun	Conference Room	14 (F1) 15 (GC)	Dijon-Prenois
Tuesday	24-Jun	Conference Room	16 (F1) 17 (GC)	Autodromo de Brasilia 📀
Tuesday	15-Jul	Conference Room	18 (F1) 19 (GC)	Jacarepagua 📀
Tuesday	22-Jul	Mezzanine / The Tram Shed	20 (F1) 21 (GC) 22 (F1) 23 (GC)	DHORCingham Oval
Sat/Sun	02/03Aug	Mallory Park	Corporate 06	RSOC National Day
Tuesday	05-Aug	Conference Room	24 (F1) 25 (GC)	Fiorano
Sat/Sun	09/10Aug	Donington Park	Corporate 07	Convoy in the Park
Tuesday	23-Sep	Conference Room	26 (F1) 27 (GC)	Jarama 🏼 🤹
Tuesday	30-Sep	Conference Room	28 (F1) 28 (GC)	Pukekohe Park
Tuesday	21-Oct	Conference Room	30 (F1) 31 (GC)	Misano
Tuesday	11-Nov	Conference Room	32 (F1) 18 (GC)	Trois-Rivieres 🔮
Tuesday	18-Nov	Conference Room		AGM
Tuesday	25-Nov	Conference Room	34 (F1) 35 (GC)	Watkins Glen

CD Calendar 2025 Carrera DIGITAL

Day	Date	Location	Rounds	Track
Tuesday	14-Jan	Conference Room	Test Night	Mugello (New)
Tuesday	21-Jan	Conference Room	1 2 3	Mugello
Friday	07-Feb	Mezzanine / The Tram Shed	4 5	Monza
Saturday	08-Feb	Mezzanine / The Tram Shed	6789	Monza
Tuesday	11-Feb	Conference Room	10 11 12	Daytona
Tuesday	25-Feb	Conference Room	Test Night	Catalunya (New)
Tuesday	18-Mar	Conference Room	13 14 15	Catalunya
Tuesday	08-Apr	Conference Room	16 17 18	Fuji 🔴
Tuesday	06-May	Conference Room	Test Night	Okayama (New)
Tuesday	27-May	Conference Room	19 20 21	Okayama 🔴
Friday	06-Jun	Mezzanine / The Tram Shed	TN 22 23	Le Mans
Saturday	07-Jun	Mezzanine / The Tram Shed	24 25 26 27	Le Mans
Tuesday	17-Jun	Conference Room	28 29 30	Okayama 🧶
Tuesday	08-Jul	Conference Room	31 32 33	Sakhir
Tuesday	29-Jul	Conference Room	34 35 36	Catalunya 🗮
Tuesday	19-Aug	Conference Room	Test Night	Circuit of the Americas (New)
Tuesday	16-Sep	Conference Room	37 38 39	Circuit of the Americas
Tuesday	14-Oct	Conference Room	40 41 42/43	Mugello Sprint Races
Friday	24-Oct	Mezzanine / The Train Shed	TN 44 45	Suzuka (Now)
Saturday	25-Oct	Mezzanine / The Tram Shed	46 47 48 49	Suzuka
Tuesday	04-Nov	Conference Room	50 51 52/53	Circuit of the Americas
Tuesday	18-Nov	Conference Room		AGM
Tuesday	02-Dec	Conference Room	54 55 56	Luanda

3. Another 1,000 Facebook Followers in 48 hours!

Just two days after hitting 28,000 Facebook Followers we hit 29,000 Followers on 22Feb25.



Winners 2025

	Rnd	Track	Final		Masters	Juniors	Early Par	ents
Tue 07-Jan	1	Miami	- F1		S Goodlip / N Sismey		A Woodhouse	
Tue 07-Jan	2	Miami	OC.	A Smith	S Goodlip / P Rees	JJ Hughes-Dowd	M Graham	
Tue 28-Jan	3	Interlagos	F1	S Goodlip	S Goodlip (3)	JJ Hughes-Dowd	D Hughes-Do	nd .
Tue 18-Feb	4	Cadwell Park	_F1	R Litherland	Kev / Phil / Steve	JJ Hughes-Dowd	A Woodhouse	111
fue 18-Feb	5	Cadwell Park	GC	C Bowles (2)	G Reynold	JJ Hughes-Dowd (5)	A Woodhouse	(3)
ue 11-Mar	6	Monaco	- F1					
ue 11-Mar	7	Monaco	GC					
Tue 01-Apr	8	Long Beach	_ F1					
lue 01-Apr	9	Long Beach	OC:					
ue 29-Apr	10	Zandvoort	FI					
ue 29-Apr		Zandvoort	GC.					
ue 13-May	12	Nashville	- F1					
fue 13-May	13	Nashville	90					
ue 03-Jun	14	Dijon-Prenois	F1					
Tue 03-Jun	15	Dijon-Prenois	GC					
ue 24-Jun	16	Brasilia	F1					
ue 24-Jun	17	Brasilia	GC					
ue 15-Jul	18	Jacarepagua	FI					
ue 15-Jul	19	Jacarepagua	GC					
ue 22-Jul	20	dhorcingham	P1					
ue 22-Jul	21	dhorcingham						
ue 22-Jul	22	dhorcingham	F1					
ue 22-Jul	23	dhorcingham	00					
ue 05-Aug	24	Fiorano	FI					
ue 05-Aug	25	Fiorano						
ue 23-Sep	26	Jarama	P1					
ue 23-Sep ue 30-Sep	27	Jarama						
	28	Pukekohe	F1					
ue 30-Sep ue 21-Oct	29 30	Pukekohe Misano						
ue 21-Oct	30 31	Misano	F1					
ue 21-Oct	31	Trois-Rivieres	FI					
ue 11-Nov	32	Trois-Rivieres	60					
ue 25-Nov	34	Watkins Glen	FI					
ue 25-Nov	35	Watkins Glen	60					
Dert Home of I		Mans	yccol	Aduits Aduits Chris Bowles Aduits	Winners Masters Masters Gordon Reynold Masters	Juniors Juniors	Early Par	
	C	ontinuo	ous	Club Ni	ght Attenda		ords	
	low ha	ave built up t	en c		ous Club Night atter		•	
	low ha	ave built up t	en c		ous Club Night attei rew Woodhouse		•	
ick Sism	low ha ley	ave built up t 273 C	en c	Nights And	rew Woodhouse	27 Lewis Bla	acker	2
	low ha ney nes-D	ave built up t 273 C owd 17	en c	Nights And JJ H	•		acker	

Page 8

Record Oldb Hight Attendance

Record Continuous Club Night Attendance

Record Continuous Evening Attendance

Nick Sismey 273 Nick Sismey 222

4. Phil Rees goes back into HO semi-retirement.

Thank you to **Phil Rees** for extending his HO career after I broke my leg on 02Jan25. While he isn't going into full time retirement, Cadwell Park was his last regular Evening for now as I'm back on my feet.





5. Albie and Chester's Birthday Party

Thank you Nathan and Amy for inviting us to run one of our 4-lane Tomy AFX HO tracks at their sons' Albie and Chester's birthday party on Sunday 23Feb25. With over 50 kids aged between 4 and 8 Phil Rees and I decided to turn down the power so everyone could just run flat out. That worked a treat and some of the racers even took control of Race Control and the power!



Slot Cars & Spares

IYS	X)
Pickup Shoes (Pair)	£1.20
Pickup Springs	£0.82
Pinion Gear	£1.50
Front Tyres (Pair)	£1.00
Front Axle	£2.00
Brush Springs (Pair)	£1.18
Brushes (Pair)	£1.70
Motor Magnets (Pair)	£2.45

Body	£10.00
Chassis	£10.00
Whole Car	£20.00
Bulkhead	£3.70
Armature	£5.60
Ar million e	20.00
Crown/Pinion Gear	£2.50
Rear Tyres (Pair)	£2.00
Sponge (Pair)	£2.50
Rear Axle with tyres	£4.50
Guide Pins	£1.20
Traction Magnets (Pair)	£2.00
Brush Tubes (Pair)	£2.00
and the second se	

Open Wheel (F1)

Ħ

Enclosed Wheel (GC



Pickup Shoes (Pair)	£1.40	
Pickup Springs	£0.52	
#417 7T Delrin Pinion Gear	£1.38	
Front Axle, Wheels and Tyres	£4.00	
Rear Axle, Crown Gear & Tyres	£8.00	
Rear Narrow Hubs (Pair)	£3.00	

VSR Chassis	£30.00	
Painted Lexan Body	£10.00	
Viper Endbell	£7.45	
Armature	£4.95	
22T VSR Crown Gear	£2.08	
Rear Tyres (Pair)	£2.50	
Guide Pins	£2.25	
VSR Pro Blank Chassis	£8.50	

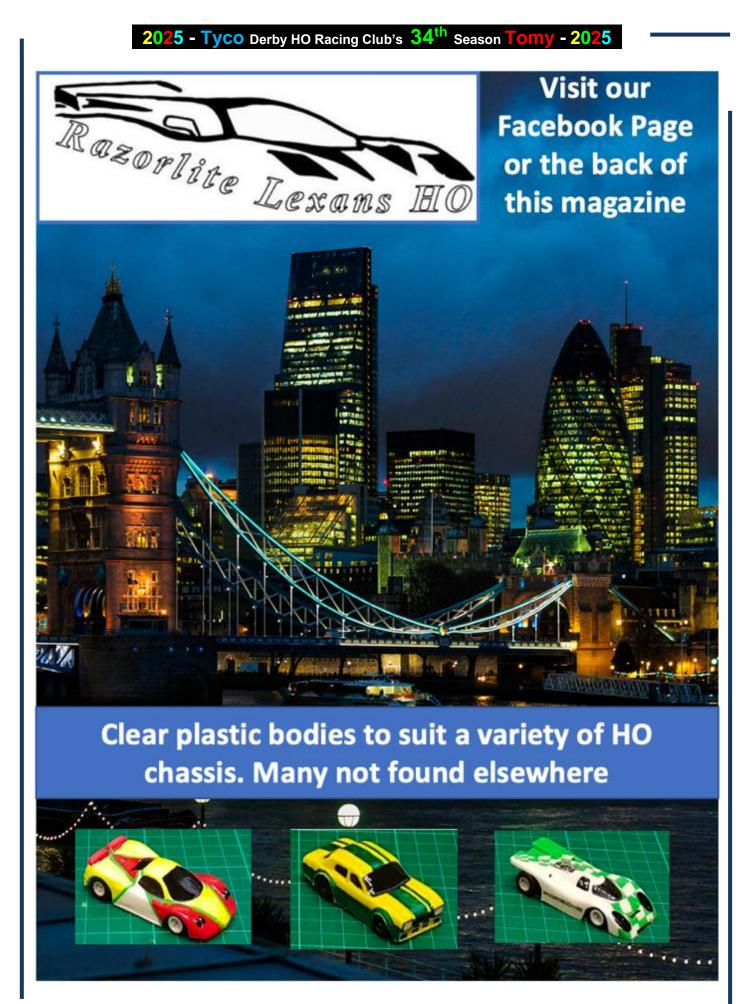
Please Note: The Spares box may carry more items than listed here.







Nick Sismey



Race Report



Round 05 Cadwell Park – GC 18th February 2025



Chris Bowles became our first Adult to take two wins in 2025



Try as he might Adi Rowland just couldn't hide under his hoodie!

Round 4			Ca	adwell Park	(UK)	Round !
				Previous Resul	lts	
	Adults			1st	2nd	3rd
HORC 1	07-Jul	1992	96'	N Sismey	S Revitt	A Smith
HORC 2	11-Aug	1992	96'	N Sismey	S Revitt	J Tague
HORC 3	01-Sep	1992	96'	J Tague	S Revitt	N Sismey
HORC 4	06-Oct	1992	96'	S Revitt	J Neale	A Smith
HORC 5	17-Nov	1992	96'	N Sismey	S Revitt	J Neale
HORC 6 HORC 197	08-Dec 07-Jan	1992 2003	96' 94' 9"	A Smith M Chadwick	N Sismey L Pateman	J Neale S Goodlip
HORC 219	06-Jan	2003	94' 9"	L Pateman	M Chadwick	S Goodlip
HORC 277	05-Sep	2004	98' 7"	L Pateman	W Lander	N Sismey
HORC 331	27-Jan	2009	98' 7"	J Sismey	M Chadwick	T Chadwick
HORC 379	25-Jan	2011	98' 7"	M Chadwick	M Allsopp	A McPeake
HORC 431	29-Jan	2013	98' 7"	L Pateman	S Anand	J Sismey
HORC 476	23-Sep	2014	96'	G Peach	J Lymer	R Crossland
HORC 601	16-Jul	2019	96'	P Rees	A Smith	N Sismey
HORC 661 F1		2023	96'	A Smith	P Rees	N Sismey
HORC 662 GC		2023	96'	S Goodlip	L Pateman	N Sismey
HORC 675 F1		2023	96'	A Turnbull	L Pateman	A Smith
HORC 676 GC	08-Aug	2023	96'	A Smith	S Goodlip	R Litherland
HORC 723 F1		2025	96'	R Litherland	P Rees	A Smith
HORC 724 GC		2025	96'	C Bowles	A Smith	L Pateman
ione -	Juniors		2000	1st	2nd	3rd
HORC 1	07-Jul	1992	96'	S Slater	S Gillard	C Davenport
HORC 2	11-Aug	1992	96'	S Slater	S Gillard	Ti Rees
HORC 3	01-Sep 06-Oct	1992	96'	S Slater	C Davenport	S Gillard S Slater
HORC 4 HORC 5	17-Nov	1992 1992	96' 96'	M Minnis S Slater	S Gillard M Minnis	AJ McPeake
HORC 5	08-Dec	1992	96'	S Gillard	M Minnis M Minnis	C Davenport
HORC 197	08-Dec 07-Jan	2003	94' 9"	J Sismey	T Chadwick	T Measham
HORC 219	06-Jan	2003	94' 9"	J Sismey	T Chadwick	R Rees
HORC 277	05-Sep	2006	98' 7"	T Measham	A Hughes	M Yeomans
HORC 331	27-Jan	2009	98' 7"	LSmith	K Jackson	R Cook
HORC 379	25-Jan	2011	98' 7"	J Pateman	J Mellor	Ca Holland
HORC 431	29-Jan	2013	98' 7"	J Lister	J Mellor	J Pateman
HORC 476	23-Sep	2014	96'	A Hall	R Litherland	A Turnbull
HORC 601	16-Jul	2019	96'	R Litherland	L Turnbull	L Bowles
HORC 661 F1		2023	96'	L Bowles	JJ Hughes-Dowd	J Lawson
HORC 662 G0		2023	96'	L Bowles	JJ Hughes-Dowd	J Lawson
HORC 675 F1		2023	96'	JJ Hughes-Dowd	H Smith	L Bowles
HORC 676 GC	08-Aug	2023	96'	L Bowles	JJ Hughes-Dowd	H Smith
HORC 723 F1		2025	96'	JJ Hughes-Dowd	J Woodhouse	JT Hughes-Dowd
HORC 724 GC		2025	96'	JJ Hughes-Dowd	JT Hughes-Dowd	J Woodhouse
Ci	rcuit Rec	ords	÷	-	Lap Length 96' 0"	
9	Qualifyin	na				
	A Smith		16Jul19			
F1/GC		01.0 Lap				
	A Smith		8Feb25			
	and the second second second	6.2 Lap	The second second second			
	L Paterna		o 21Feb23	8		
GC			of the local division of the local divisione	0		
		3.1 Lap	3			
	astest La			9.		
F1	S Goodlip		8Aug23	-	CadwellP	ark 🚽
		28 Secs				-
GC	S Goodlip		8Aug23			
	4.	80 Secs			-	
10	Race Lap	15		0-	9	-
	A Smith	2	1Feb23	· _0	9	
		4.6 Lap			Pewer k	nputs O O tuq
F1	A Smith		8Aug23	0		1110
				1	**	
F1 GC	3	2.5 Lan				
GC		2.5 Lap	•	e	•	
GC	inal Poi	nts		•	•	
GC		nts	23Sep14	HORC 723 8		

Page 17



Three of our four new Members, Nick Jarram, James Wardle and Gordon Reynold (who took his first Masters win) with long time member Alan Stevenson



Dan Turnbull made Race Control his own as usual
Page 18

ADULT REPORT

GC Finals

Chris takes second win of 2025

GC Fina

A' Final – **Chris Bowles** became the first Adult to take two wins in 2025 by winning the GC Round at Cadwell Park. This goes with his F1 Miami win in January. This was also the first time Chris had taken two wins in a year, giving him a career total of four. His 31.5 laps in the 'A' gave him his first "most race laps" since 08Nov22 taking him to three for his career. This kept him in second in the Championship.

Angus Smith moved up a place from third on the grid to take second 1.2 laps behind Chris, lapping just a hundredth of a second quicker, while **Lee Pateman** dropped from a record 132nd Pole (his last being on 23Jul24) to take third, another 2.2 laps in arrears. He did however set a record 291st fastest lap on the way to the third step of the podium. Second place maintained Angus' lead in the Championship.

Like in the F1 Club Night **Reuben Litherland** won through from the 'B' but this time overall victory was a step too far as he settled for fourth, 0.4 laps behind Lee. He did however move up a place to third in the Championship and takes second place in the DHORC Challenge following his two Final wins during the evening.



B' Final – **Lewis Blacker** moved up from fourth to the lead of the DHORC Challenge with the 8.5 Final points he took home from Cadwell Park. Here he added 1.5 points to the 7.0 he scored in F1, losing out to Reuben by 2.7 laps. **Dan Turnbull** just did enough to break free from the 'C' to take on the 'B' contingent, and one of those incumbents, **Nick Sismey**, he beat to move up from 7th on the grid to 6th overall. Nick matched Reuben on lap time to the hundredth but just couldn't keep his 917 on the black top taking 7th.





Angus Smith and Lee Pateman couldn't believe they let the win escape them!

C' Final – **Phil Rees** had a ding dong of a battle with Dan here, so much so we thought the latter would again match another driver's score in a Final, just like in F1. However Dan was able to squeeze a tenth of a lap more out of his car than Phil. **Denis Latham** celebrated his 50th Club night by taking ninth, 0.6 laps back.

In his 56th Club Night **Alan Stevenson** took his first ever pukka Final win, the 'D'. Normally he runs in the Early Parents' Final but as son Timmy was away at Camp he ran in the later Finals. Congrats Alan. He matched Denis on lap time but dropped 2.9 laps to round out the top ten.

D' Final – **Stuart Gray** had qualified four places lower than Alan so had a battle on his hands in the 'D'. Alan was able to cruise into the 'C', but Stuart was able to keep the other two 'D' Finalists, both new to DHORC at bay. **Nick Jarram's** Volvo 850 estate looked great out on track, you certainly couldn't miss it, however it had to give good a lap to Stuart.

Kev Spink took his first Final (E) win in only his second Club Night and with a Club Car! That sent him into the 'D' here where he finished in 13th, 1.2 laps behind fellow newbie Nick.

E' Final – **Colin Blake** was only in his fifth Club Night when he began the 'E' Final. While he was able to keep our third new Member of the night **Gordon Reynold**, in his second race, and son **Max Blake**, in his third race, behind him, he couldn't keep up with Kev, losing out by 2.6 laps.

Gordon had made the 'E' due to his first Final win (F) and took 15th overall ahead of Max.

F' Final – The 'F' was a newbie takes all as **James Wardle** was our fourth newbie up against our third with Gordon taking the win despite James lapping over two tenths quicker, the latter finishing in 17th.

Early Parents' 'G' Final – **Steve Whittaker** was three places closer to **Andrew Woodhouse** in Qualifying in GC compared to F1 however Andrew was still able to take the win and the lead in the 'Early Parents' Championship, 2.5 laps the deficit. Steve was saved from back-to-back Wooden Spoons however by **Dan Hughes-Dowd** who was unfortunately unable to stay for the GC Finals.


MASTERS REPORT

Gordon takes 1st Masters win!

Gordon's win in the 'F' and taking third in the 'E' saw him take his first Masters win ahead of 'E' winner Kev in second with Angus, Phil and Stuart in third and Nick in sixth. Despite not racing at Cadwell Park, Simon still leads the Championship.







Unfortunately Dan Hughes-Dowd had to leave before the Finals taking the Wooden Spoon
Page 22

JJ high fives!

A' Final – JJ Hughes-Dowd was again victorious in the second Club Night at Cadwell Park as he continues to dominate the 2025 season. Although this time he didn't record a max point score. Older brother JT Hughes-Dowd set the fastest lap in Qualifying depriving JJ of two points. The latter however came tops in every other category. His 35th (4th) Pole takes him from 9th to 6th in the overall charts, while his 38th (5th) win was his 7th in a row, equalling his own PB. Added to this he took his 32nd (4th) fastest lap and 33rd (4th) most race laps taking him from 12th to 5th in the all time charts. JT and Jenson Woodhouse swapped places compared to F1, JT taking second 2.5 laps back and Jenson, in his 60th Club Night, taking third, another 1.5 laps in arrears.

Luca Whittaker set the third most races taking victory in the 'B' beating his fourth on 26Nov24. Fourth was also where he finished at the flag.



Tommy Tyco



JT Hughes-Dowd was the only one to take points off brother JT on Tuesday night, setting the fastest lap in GC Qualifying

Page 24



Race Results



Who Came Where? Who Scored What?





Luca Whittaker took his second Junior Final win on the GC Club Night, with dad Steve
Page 26

S			PTS	3.0	3.0	2.5	2.5	2.5	2.0	2.0	1.5	1.5	1.5	1.5	1.5	1.5	1.5	1.0	1.0	1.0	0.5	0.5	0.0		PTS	2.5	2.0	1.5	1.5	1.0
Final Points				D Turnbull	G Reynold (M)	R Litherland	A Stevenson	K Spink (M)	C Bowles	A Woodhouse	A Smith (M)	L Blacker	P Rees (M)	S Whittaker (M)	S Gray (M)	C Blake	J Wardle	L Pateman	D Latham	N Jarram	N Sismey (M)	M Blake	D Hughes-Dowd	FINAL POINTS	S ADULT	L Whittaker	JJ Hughes-Dowd	JT Hughes-Dowd	M Blake	J Woodhouse
			POS	-	-	ę	ę	3	9	9	80	80	80	80	80	80	80	15	15	15	18	18	20		POS	-	2	ŝ	3	ŝ
	CS71		PTS	47	38	37	31	29	28	27	26	25	24	23	22	21	20	19	18	11	16	15	14		PTS	48	40	34	31	29
Derby HO Racing www.ahorco.ek	Home of HO Le Mans	POINTS TOTAL	S ADULT	C Bowles	A Smith (M)	L Pateman	R Litherland	L Blacker	D Turnbull	N Sismey (M)	P Rees (M)	D Latham) A Stevenson	I S Gray (M)	2 N Jarram	3 K Spink (M)	I C Blake	15 G Reynold (M)	3 M Blake	V J Wardle	3 A Woodhouse) S Whittaker (M)	D Hughes-Dowd	POINTS TOTAL	S JUNIOR	JJ Hughes-Dowd	JT Hughes-Dowd	J Woodhouse	L Whittaker	M Blake
			LAPS POS	- 2	.3 2	.3	.7 4	.0	9 9.	4 7	.3 8	7 9	.8 1(.5 1	.1 12	.7 13	1 14		.9 16	1 1	.2 18	.8 19	.5 20		LAPS POS	1	.8 2	.7 3	.3	9 9 9
		SNIM	LA	31.5	30.3	29.3	28.7	26.0	25.6	25.4	25.3	24.7	23.8	22.5	22.1	20.7	20.1	19.3	18.9	18.1	17.2	16.8	14.5	(SNIN)	ΓĄ	23.1	20.8	19.7	19.3	17.5
ACE 724 - Round 05	(MBER)	BEST RACE LAPS (3 MINS)	ADULT	C Bowles	A Smith (M)	L Pateman	R Litherland	L Blacker	N Sismey (M)	D Turnbull	P Rees (M)	D Latham	A Stevenson	D Hughes-Dowd	A Woodhouse	K Spink (M)	S Whittaker (M)	S Gray (M)	N Jarram	C Blake	M Blake	G Reynold (M)	J Wardle	BEST RACE LAPS (3	JUNIOR	JJ Hughes-Dowd	JT Hughes-Dowd	L Whittaker	J Woodhouse	M Blake
RAC 5 -	N ME	B	POS	-	2	e	4	2	9	7	8	6	10	11	12	13	14	15	16	17	18	19	20	8	POS	-	2	e	4	ŝ
NSHIP 202	IM = NC		MPH	12.660	12.373	12.350	11.227	11.227	10.946	10.085	10.070	10.070	9.887	9.626	8.869	8.845	8.739	8.413	8.381	8.213	7.877	7.867	7.673		MPH	9.828	9.324	8.612	8.213	8.051
MPIOI Iary	BLE (N	S	TIME	5.17	5.29	5.30	5.83	5.83	5.98	6.49	6.50	6.50	6.62	6.80	7.38	7.40	7.49	7.78	7.81	7.97	8.31	8.32	8.53	S	TIME	6.66	7.02	7.60	7.97	8.13
DERBY H:O RACING CLUB CHAMPIONSHIP RACE 724 ell Park GC - 18 February 2025 - Rou	MASTER POINTS TABLE (NM = NON MEMBER)	FASTEST LAP	ADULT	L Pateman	A Smith (M)	C Bowles	R Litherland	N Sismey (M)	L Blacker	D Turnbull	D Latham	A Stevenson		D Hughes-Dowd			FK Spink (M)	S Gray (M)	M Blake	C Blake	N Jarram) J Wardle) G Reynold (M)	FASTEST LAP		JJ Hughes-Dowd	JT Hughes-Dowd		L Whittaker	M Blake
NH NH			SOA S.	5	8 2	4	1 4	9 4	8	7 7	6 8	2	4 10	3 11	2 12	1 13	0 14	9 15	8 16	7 17	6 18	5 19	4 20		S POS	5 1	8 2	4 3	1 4	9 0
RBY F		SNC	PTS	45	38	34	31	29	28	27	26	25	24	23	22	21	20	19	18	17	16) 15	d 14	SNC	PTS	vd 45	vd 38	34	31	29
DERBY H:O RACIN Cadwell Park GC -		FINAL POSITIONS	ADULT	C Bowles	A Smith (M)	L Pateman	R Litherland	L Blacker	D Turnbull	N Sismey (M)	P Rees (M)	D Latham	A Stevenson	S Gray (M)	N Jarram	K Spink (M)	C Blake	G Reynold (M)	M Blake	J Wardle	A Woodhouse	S Whittaker (M)	D Hughes-Dowd	FINAL POSITION	JUNIOR	JJ Hughes-Dowd	JT Hughes-Dowd	J Woodhouse	L Whittaker	M Blake
			POS	-	2	e	4	2	9	7	8	6	10	11	12	13	14	15	16	17	18	19	20		POS	-	2	3	4	s
			LAPS	57.1	53.4	52.5	51.8	49.4	47.4	45.0	44.4	44.1	41.9	41.7	40.8	37.9	36.7	35.8	34.3	33.8	31.2	30.2	28.7		LAPS	40.3	37.6	36.6	33.8	31.7
30 C	Home of HO Le Mans	QUALIFYING	POS ADULT	1 L Pateman	2 C Bowles	3 A Smith (M)	4 R Litherland	5 N Sismey (M)	6 L Blacker	7 D Turnbull	8 P Rees (M)	9 D Latham	10 A Stevenson	11 A Woodhouse	12 D Hughes-Dowd	13 S Whittaker (M)	14 S Gray (M)	15 N Jarram	16 K Spink (M)	17 M Blake	18 C Blake	19 G Reynold (M)	20 J Wardle	QUALIFYING	POS JUNIOR	1 JJ Hughes-Dowd	2 J Woodhouse	3 JT Hughes-Dowd	4 M Blake	5 L Whittaker

Page 27



'Early Parents' – Steve Whittaker (19th) and winner Andrew Woodhouse (18th)

Junior 'B' – winner Luca and Max Blake (5th)



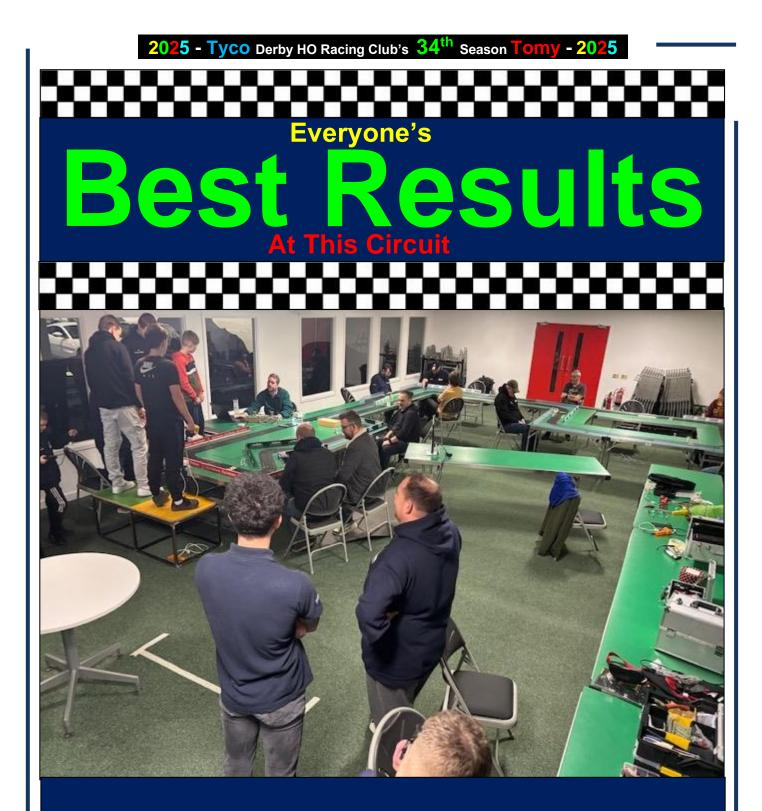
ing Club 🚹	Ŧ	TOWN ARK	TOTAL	LAPS	85.2	84.9	82.8	108.2	71.4	73.4	94.5	69.7	68.8	87.5	63.8	40.8	57.5	55.8	53.9	71.9	14.1	49.3	61.8	43.2	63.4	56.9	57.4	51.3	62.9	1,633.4
Derby HO Rac		Home of HO Le Mans	ST	TIME	5.17	5.30	5.29	5.83	5.83	5.98	6.49	6.62	6.50	6.50	7.38	6.80	7.40	7.78	8.31	7.49	7.81	7.97	8.53	8.32	6.66	7.60	7.02	8.13	7.97	TOTAL LAPS
å	+-	Home o	BEST	LAPS	29.3	31.5	30.3	28.7	25.6	26.0	25.4	25.3	24.7	23.8	22.1	22.5	20.1	19.3	18.9	20.7	17.2	18.1	16.8	14.5	23.1	19.3	20.8	17.5	19.7	TOTAL
	nd 05		FINAL 3	LAPS TIME																										156,806.4
RACE 724	Round		. 2	TIME				5.83			6.54			6.50						8.07			9.53						90.6	
	18 February 2025 -	RESULTS	FINAL	LAPS				27.7			24.1			21.8						16.9			15.8						14.5	TOTAL FEET
ACING CLUB CHAMPIONSHIP	ry 20	CE RES	\L 1	TIME	5.17	5.30	5.29	5.83	5.83	5.98	6.49	6.62	6.50	7.19	7.42		7.40	7.78	8.34	7.49	7.81	7.97	8.53	8.32	6.66	7.60	7.11	8.24	7.97	
HAMP	orual	FINAL RACE	FINAL 1	LAPS	28.1	31.5	30.3	28.7	22.0	26.0	25.4	25.3	24.7	23.8	22.1		19.6	19.1	18.1	20.7	14.1	18.1	15.8	14.5	23.1	19.3	20.8	17.5	19.7	
JB 0	Fek	FIN	FIN	PTS	1.0	2.0	1.5	2.5	0.5	1.5	3.0	1.5	1.0	2.5	2.0		1.5	1.5	1.0	2.5	0.5	1.5	3.0	1.5	2.0	1.0	1.5	1.5	2.5	
CLI	18	AND	FIN	POS	A3	A1	A2	A4	B4	B2	B3	ទ	ប្រ	5	G	H	G2	D2	D3	4	E4	E2	E3	F2	Ъ	A3	A2	B2	8	
ACING	- 0	DNIA:	QUAL	LAPS	57.1	53.4	52.5	51.8	49.4	47.4	45.0	44.4	44.1	41.9	41.7	40.8	37.9	36.7	35.8	34.3	33.8	31.2	30.2	28.7	40.3	37.6	36.6	33.8	31.7	
₽ ₽	9 y .	QUALIF	BLUE	TIME	5.61	5.30	5.79	5.86	6.53	6.47	7.54	7.05	7.07	8.10	7.68	8.05	7.71	8.80	9.64	8.67	8.15	10.36	10.59	9.32	7.14	7.73	7.26	8.15	90'6	
DERBY H:O	Par	a	B	LAPS	27.8	25.9	25.9	25.7	23.8	23.1	20.9	22.8	21.3	19.3	20.0	18.3	20.1	17.4	16.9	16.5	17.2	14.4	13.4	14.2	19.8	19.2	18.1	17.2	14.4	
DEI	Cadwell Park		GREEN	TIME	5.38	5.35	5.47	5.97	6.35	6.05	6.83	7.51	6.87	7.19	7.38	6.80	7.50	7.87	8.31	7.85	8.13	8.53	8.82	8.82	7.07	7.95	7.02	8.13	8.79	
	Cad		GR	LAPS	29.3	27.5	26.6	26.1	25.6	24.3	24.1	21.6	22.8	22.6	21.7	22.5	17.8	19.3	18.9	17.8	16.6	16.8	16.8	14.5	20.5	18.4	18.5	16.6	17.3	
Derby HO Racing Club 👔		Home of HO Le Mans	NAME		L Pateman	C Bowles	A Smith (M)	R Litherland	N Sismey (M)	L Blacker	D Turnbull	P Rees (M)	D Latham	A Stevenson	A Woodhouse	D Hughes-Dowd	S Whittaker (M)	S Gray (M)	N Jarram	K Spink (M)	M Blake	C Blake	G Reynold (M)	J Wardle	JJ Hughes-Dowd	J Woodhouse	JT Hughes-Dowd	M Blake	L Whittaker	
Ľ	<u>++-</u>	Hom	د	5	4	4	4	4	۷	A	∢	4	∢ Pa	4	<	<	A	◄	∢	∢	4	4	۷	4	٦	r	٦	ר	٦	

Page 29



Junior 'A' – Luca (4th), winner JJ Hughes-Down, Jenson Woodhouse (3rd) and JT (2nd)





What are my Best Scores? Who Have I Beaten?



Adult 'F' – winner Gordon and James (17th)
Page 32

			(adwell	I P	ark Best Of	ff Cha	rt 5 -	GC (A	du	lts)			
	Qualifying			Surgers and and a surger of the surgers of the surg					Race Laps					
Post	Adult	Laps	MPH	Date	Real	Addit	Time		- Onter	Pos	Adult	Laps	MPH	Date
1	L Pateman	63.1	11.473	21-Feb-23	1	S Goodlip	4.80	13.636	08-Aug-23	1	A Smith	32.5	11.818	08-Aug-23
2	S Goodlip (M)	59.4	10.800	08-Aug-23	2	A Smith	4.97	13.170	16-Jul-19	2	L Pateman	32.3	11.745	21-Feb-23
3	A Smith (M)	57.3	10.418	08-Aug-23	3	L Pateman	5.01	13.065	21-Feb-23	3	S Goodlip	31.9	11.600	08-Aug-23
4	C Bowles	53.4	9.709	18-Feb-25	4	C Bowles	5.30	12.350	18-Feb-25	4	C Bowles	31.5	11.455	18-Feb-25
5	N Sismey (M)	53.3	9.691	08-Aug-23	5	R Litherland	5.36	12.212	21-Feb-23	5	J Sismey	29.9	10.873	23-Sep-14
6	R Litherland	52.1	9.473	08-Aug-23	6	J Sismey	5.44	12.032	23-Sep-14	6	G Peach	29.4	10.691	23-Sep-14
7	A Turnbull	51.7	9.400	08-Aug-23	7	A Turnbull	5.45	12.010	08-Aug-23	7	R Litherland	29.3	10.655	08-Aug-23
8	L Blacker	47.6	4.327	08-Aug-23	8	G Peach	5.52	11.858	23-Sep-14	8	J Lymer	28.7	10.436	23-Sep-14
9	P Rees (M)	47.5	8.636	21-Feb-23	9	N Sismey	5.55	11.794	08-Aug-23	9	P Levers	28.1	10.218	23-Sep-14
10	L Bowles	46.6	8.473	08-Aug-23	10	R Crossland	5.67	11.544	23-Sep-14	10	N Sismey	27.9	10.145	08-Aug-23
11	G Peach (M)	45.6	8.291	21-Feb-23	10	P Levers	5.67	11.544	23-Sep-14	11	P Rees	27.1	9.855	08-Aug-23
12	D Turnbull	45.0	8.182	18-Feb-25	12	P Rees	5.79	11.305	23-Sep-14	12	R Crossland	27.0	9.818	23-Sep-14
13	JJ Hughes-Dowd	44.4	8.073	08-Aug-23	13	M Allsopp	5.82	11.246	23-Sep-14	12	A Turnbull	27.0	9.818	08-Aug-23
14	D Latham	44.1	8.018	18-Feb-25	14	L Blacker	5.88	11.132	08-Aug-23	14	S Anand	26.9	9.782	23-Sep-14
15	H Smith	42.8	3.891	08-Aug-23	15	J Lymer	5.89	11.113	23-Sep-14	15	L Blacker	26.0	9.455	18-Feb-25
16	A Stevenson	41.9	3.809	18-Feb-25	16	C Roythorne	5.90	11.094	23-Sep-14	16	M Allsopp	25.8	9.382	23-Sep-14
17	A Woodhouse	41.7	3.791	18-Feb-25	17	L Smith	5.99	10.927	16-Jul-19	16	J Roythorne	25.8	9.382	23-Sep-14
18 19	D Hughes-Dowd S Smith	40.8	7.418	18-Feb-25	18 18	J Roythorne J Holmes	6.00	10.909	23-Sep-14	16 19	D Garbett J Holmes	25.8 25.7	9.382	16-Jul-19
20	J Lawson	40.3	7.309	08-Aug-23 21-Feb-23	20	J Litherland		10.909	23-Sep-14 23-Sep-14	20	D Passell	25.7	9.345	23-Sep-14 23-Sep-14
20		39.9	7.255	21-Feb-23	-	D Garbett	6.04	10.837	23-Sep-14 16-Jul-19	20	L Bowles	25.6	9.309	23-Sep-14 08-Aug-23
22	S Gray (M) R Lawson	39.9	7.000	21-Feb-23	21 22	L Bowles	6.09	10.801	21-Feb-23	20	D Turnbull	25.6	9.309	18-Feb-25
23	S Whittaker	38.5	3.445	18-Feb-25	23	JJ Hughes-Dowd	6.15	10.643	21-Feb-23	23	R Lawson	25.0	9.091	21-Feb-23
24	M Dutson	36.2	6.582	21-Feb-23	24	J Mellor	6.13	10.506	23-Sep-14	24	H Smith	25.0	8.982	08-Aug-23
25	N Jarram	35.8	3.255	18-Feb-25	25	S Anand	6.27	10.439	23-Sep-14	24	D Latham	24.7	8,982	18-Feb-25
26	K Spink	34.3	3.118	18-Feb-25	25	D Turnbull	6.27	10.439	23-Sep-14	26	C Roythorne	24.5	8.909	23-Sep-14
27	M Blake	33.8	3.073	18-Feb-25	27	D Passell	6.28	10.433	23-Sep-14	27	J Litherland	24.0	8.727	23-Sep-14
28	C Blake	31.2	2.836	18-Feb-25	28	K Alcock	6.39	10.243	23-Sep-14	28	J Mellor	23.8	8.655	23-Sep-14
29	G Reynold	30.2	2.745	18-Feb-25	29	R Lawson	6.44	10.164	21-Feb-23	28	J Lamb	23.8	8.655	23-Sep-14
30	J Wardle	28.7	2.609	18-Feb-25	30	A Stevenson	6.50	10.070	18-Feb-25	28	A Stevenson	23.8	8.655	18-Feb-25
31	A Thompson	1.000	N/A	N/A	31	D Edwards	6,53	10.024	16-Jul-19	31	L Smith	23.7	8.618	16-Jul-19
31	C Bradford	1.000	N/A	NA	32	H Smith	6.55	9.993	08-Aug-23	32	D Edwards	23.4	8.509	16-Jul-19
31	C Roythorne	1.000	N/A	N/A	33	A Thompson	6.57	9.963	23-Sep-14	33	A Thompson	23.1	8.400	23-Sep-14
31	D Edwards	1.000	N/A	NA	33	J Lawson	6.57	9.963	21-Feb-23	33	JJ Hughes-Dowd	23.1	8.400	08-Aug-23
31	D Garbett	1.000	N/A	NA	35	J Lamb	6.68	9.799	23-Sep-14	35	A Woodhouse	22.6	8.218	08-Aug-23
31	D Passell	1.000	N/A	NA	35	D Latham	6.68	9.799	08-Aug-23	36	D Hughes-Dowd	22.5	8.182	18-Feb-25
31	J Holmes	1.000	N/A	N/A	37	R Masters	6.69	9.784	16-Jul-19	37	K Alcock	22.0	8.000	23-Sep-14
31	J Lamb	1.000	N/A	N/A	38	D Hughes-Dowd	6.80	9.626	18-Feb-25	38	S Gray	21.9	7.964	21-Feb-23
31	J Litherland	1.000	N/A	N/A	39	S Smith	6.94	9.431	08-Aug-23	39	S Smith	21.5	7.818	08-Aug-23
31	J Lymer	1.000	N/A	N/A	40	A Woodhouse	7.04	9.298	08-Aug-23	40	K Spink	20.7	7.527	18-Feb-25
31	J Mellor	1.000	N/A	N/A	41	S Gray	7.19	9.104	21-Feb-23	41	J Lawson	20.4	7.418	21-Feb-23
31	J Roythorne	1.000	N/A	N/A	42	S Whittaker	7.40	8.845	18-Feb-25	42	R Masters	20.3	7.382	16-Jul-19
31	J Sismey	1.000	N/A	N/A	43	K Spink	7.49	8.739	18-Feb-25	43	S Whittaker	20.1	7.309	18-Feb-25
31	K Alcock	1.000	N/A	N/A	44	M Blake	7.81	8.381	18-Feb-25	44	M Dutson	19.8	7.200	21-Feb-23
31	L Smith	1.000	N/A	N/A	45	L Williamson	7.97	8.213	16-Jul-19	45	C Bradford	19.3	7.018	23-Sep-14
31	L Williamson	1.000	N/A	NA	45	C Blake	7.97	8.213	18-Feb-25	46	L Williamson	18.9	6.873	16-Jul-19
31	M Allsopp	1.000	N/A	NA	47	M Martinez	8.22	7.963	16-Jul-19	46	N Jarram	18.9	6.873	18-Feb-25
31	M Martinez	1.000	N/A	N/A	48	N Jarram	8.31	7.877	18-Feb-25	48	C Blake	18.1	6.582	18-Feb-25
31	P Levers	1.000	N/A	NA	49	J Wardle	8.32	7.867	18-Feb-25	49	M Martinez	18.0	6.545	16-Jul-19
31	R Crossland	1.000	N/A	N/A	50	C Bradford	8.35	7.839	23-Sep-14	50	M Blake	17.2	6.255	18-Feb-25
31	R Masters	1.000	N/A	N/A	51	G Reynold	8.53	7.673	18-Feb-25	51	G Reynold	16.8	6.109	18-Feb-25
31	S Anand	1.000	N/A	N/A	52	M Dutson	8.72	7.506	21-Feb-23	52	J Wardle	14.5	5.273	18-Feb-25





Adult 'E' – Gordon (15th) and Masters winner. Winner Kev Spink, Colin Blake (14th) and Max 16th



Cadwell Park Best Off Chart 6 - GC (Juniors)														
Qualifying						Pasia		Race Laps						
Pes	Junior	Laps	MPH	Date		Julia		MON.	1000	Pos	Junior	Laps	MPH	Date
1	L Bowles	46.6	8.473	08-Aug-23	1	L Bowles	6.01	10.891	08-Aug-23	1	L Bowles	25.9	9.418	08-Aug-23
2	JJ Hughes-Dowd	44.4	4.036	08-Aug-23	2	JJ Hughes-Dowd	6.35	10.308	08-Aug-23	2	H Smith	24.7	8.982	08-Aug-23
3	H Smith	42.8	3.891	08-Aug-23	3	A Hall	6.39	10.243	23-Sep-14	3	A Hall	23.8	8.655	23-Sep-14
4	J Lawson	40.2	3.655	21-Feb-23	4	R Litherland	6.49	10.085	23-Sep-14	3	R Litherland	23.8	8.655	16-Jul-19
5	J Woodhouse	37.6	3.418	18-Feb-25	5	H Smith	6.55	9.993	08-Aug-23	5	JJ Hughes-Dowd	23.1	8.400	08-Aug-23
6	JT Hughes-Dowd	36.6	3.327	18-Feb-25	6	J Lawson	6.71	9.755	21-Feb-23	6	F Holmes	22.6	8.218	23-Sep-14
7	M Blake	33.8	3.073	18-Feb-25	7	J Woodhouse	6.91	9.472	08-Aug-23	7	M Litherland	21.4	7.782	23-Sep-14
8	E Doyle	32.7	2.973	21-Feb-23	8	JT Hughes-Dowd	7.02	9.324	18-Feb-25	8	A Turnbull	21.3	7.745	23-Sep-14
9	T Stevenson	31.7	2.882	21-Feb-23	8	M Litherland	7.02	9.324	23-Sep-14	9	J Woodhouse	21.2	7.709	08-Aug-23
9	L Whittaker	31.7	2.882	18-Feb-25	10	J Martinez	7.10	9.219	16-Jul-19	10	JT Hughes-Dowd	20.8	7.564	18-Feb-25
11	E Woodhouse	21.9	1.991	08-Aug-23	11	L Turnbull	7.21	9.078	16-Jul-19	11	J Lawson	20.4	7.418	21-Feb-23
12	A Bradford	1.000	N/A	NA	12	A Turnbull	7.22	9.066	23-Sep-14	12	B Brooks	20.1	7.309	23-Sep-14
12	A Hall	1.000	N/A	N/A	13	F Holmes	7.37	8.881	23-Sep-14	12	L Turnbull	20.1	7.309	16-Jul-19
12	A Turnbull	1.000	N/A	N/A	14	G Reyes-England	7.42	8.821	16-Jul-19	14	G Reyes-England	19.8	7.200	16-Jul-19
12	8 Brooks	1.000	N/A	N/A	15	B Brooks	7.85	8.338	23-Sep-14	15	L Whittaker	19.7	7.164	18-Feb-25
12	Ca Holland	1.000	N/A	N/A	15	E Doyle	7.85	8.338	21-Feb-23	16	J Martinez	19.1	6.945	16-Jul-19
12	D Jackson	1.000	N/A	N/A	17	L Brooks	7.97	8.213	23-Sep-14	17	A Bradford	18.6	6.764	23-Sep-14
12	E Jackson	1.000	N/A	N/A	17	L Whittaker	7.97	8.213	18-Feb-25	18	E Doyle	18.2	6.618	21-Feb-23
12	E Stott-Zafiropoulos	1.000	N/A	N/A	19	T Stevenson	8.04	8.141	21-Feb-23	19	M Blake	17.5	6.364	18-Feb-25
12	F Holmes	1.000	N/A	N/A	20	L Stott-Zafiropoulos	8.07	8.111	23-Sep-14	20	L Brooks	17.4	6.327	23-Sep-14
12	G Reyes-England	1.000	N/A	N/A	21	M Blake	8.13	8.051	18-Feb-25	21	N Bradford	16.9	6.145	23-Sep-14
12	J Martinez	1.000	N/A	N/A	22	A Bradford	8.15	8.031	23-Sep-14	22	T Stevenson	16.8	6.109	21-Feb-23
12	J Perry	1.000	N/A	N/A	23	N Bradford	8.33	7.858	23-Sep-14	23	L Stott-Zafiropoulos	16.4	5.964	23-Sep-14
12	L Brooks	1.000	N/A	N/A	24	S Bowman	8.64	7.576	16-Jul-19	24	S Bowman	16.1	5.855	16-Jul-19
12	L Stott-Zafiropoulos	1.000	N/A	N/A	24	S Martinez	8.64	7.576	16-Jul-19	25	D Jackson	15.3	5.564	23-Sep-14
12	L Turnbull	1.000	N/A	N/A	26	E Stott-Zafiropoulos	8.80	7.438	23-Sep-14	25	Ca Holland	15.3	5.564	23-Sep-14
12	M Litherland	1.000	N/A	N/A	27	D Jackson	8.91	7.346	23-Sep-14	27	E Stott-Zafiropoulos	15.0	5.455	23-Sep-14
12	N Bradford	1.000	N/A	N/A	28	E Woodhouse	9.04	7.241	08-Aug-23	28	E Jackson	14.0	5.091	23-Sep-14
12	R Litherland	1.000	N/A	N/A	29	Ca Holland	9.82	6.665	23-Sep-14	29	J Perry	13.5	4.909	23-Sep-14
12	S Bowman	1.000	N/A	N/A	30	J Perry	****	6.417	23-Sep-14	30	E Woodhouse	12.3	4.473	08-Aug-23
12	S Martinez	1.000	N/A	N/A	31	E Jackson		6.288	23-Sep-14	31	S Martinez	10.5	3.818	16-Jul-19



Lewis taking a go at Race Control

Page 35

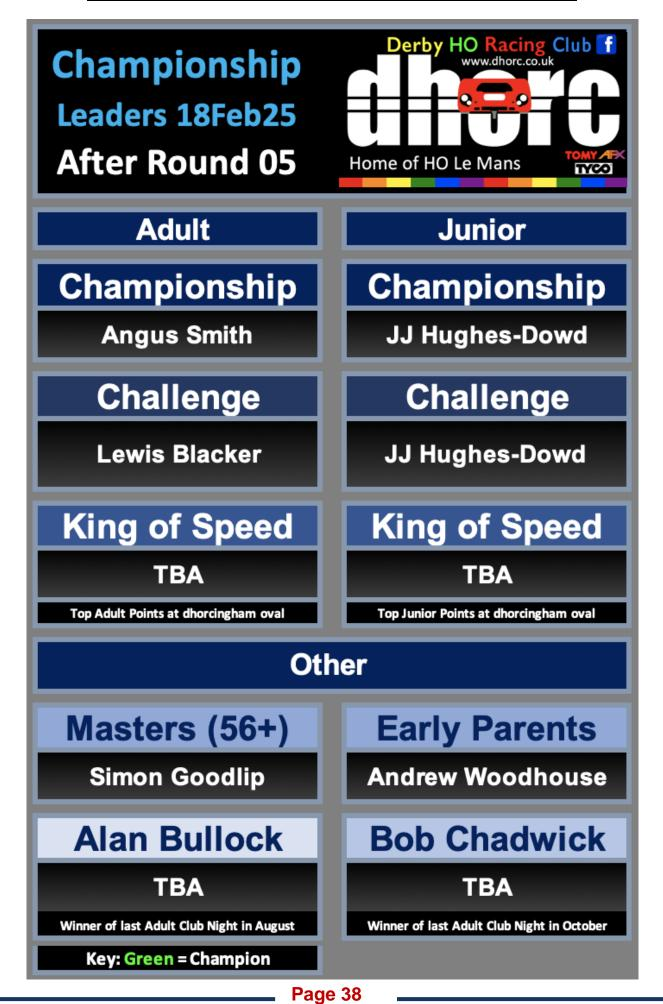


Adult 'D' – Kev (13th), Stuart Gray (11th), winner Alan and Nick (12th)



Championship Tables

Those All Important Points!





Adult 'C' – Alan (10th), Phil Rees (8th), winner Dan and Denis Latham (9th)



		DHO	RC Ch	ampio	nship	2025 F	Round	05		
	Competitor		MIA F1	MIA GC	INT F1	CAD F1	CAD GC	Total	Best (75%)	
Pos	Name	Wins	1	2	3	4	5	35	26	Diff
	(Adults)		07-Jan	Children of the second second	28-Jan	18-Feb	18-Feb	Scores	Scores	
1	A Smith (M)	1	38	50	41	39	38	206	206	
2	C Bowles	2	46	38	32	28	47	191	191	15
3	R Litherland	1	28	31	29	45	31	164	164	27
4	L Pateman		31	27	28	31	37	154	154	10
5	N Sismey (M)		27	26	34	27	27	141	141	13
6 7	L Blacker D Turnbull		26 25	29 25	27 26	22 25	29 28	133 129	133 129	8
8	P Rees (M)		25 36	25	DNS	38	28	129	129	4
9	D Latham		23	28	24	24	26	128	119	9
10	S Goodlip (M)	1	31	34	46	DNS	DNS	111	111	8
11	A Stevenson	- 1	19	17	17	26	24	103	103	8
12	C Blake		21	21	20	16	20	98	98	5
13	D Hughes-Dowd		18	19	19	20	14	90	90	8
14	A Woodhouse		20	18	16	13	16	83	83	7
15	L Smith		24	24	25	DNS	DNS	73	73	10
16	M Dutson		22	22	22	DNS	DNS	66	66	7
17	S Gray (M)		DNS	DNS	23	18	23	64	64	2
18	M Graham		17	20	18	DNS	DNS	55	55	9
19	M Blake		DNS	DNS	21	14	18	53	53	2
20	N Jarram		DNS	DNS	DNS	21	22	43	43	10
21	S Whittaker (M)		DNS	DNS	15	12	15	42	42	1
22	G Reynolds		DNS	DNS	DNS	19	19	38	38	4
22	K Spink		DNS	DNS	DNS	17	21	38	38	
24	J Wardle		DNS	DNS	DNS	15	17	32	32	6
25	JJ Hughes-Dowd		DNS	DNS	DNS	29	DNS	29	29	3
26	JT Hughes-Dowd	_	DNS	DNS	DNS	11	DNS	11	11	18
Pos	(Juniors)	Wins	720	721	722	723	724	Total	75%	Diff
1	JJ Hughes-Dowd	5	50	45	50	50	48	243	243	-
2	JT Hughes-Dowd		31	43	38	34	40	186	186	57
3	L Whittaker		28	29	27	29	31	144	144	42
3	J Woodhouse		38	34	DNS	38	34	144	144	-
5 6	J Graham T Stevenson		29 34	31 28	34 31	DNS DNS	DNS DNS	94 93	94	50 1
6 7	M Blake	_	DNS	DNS	26	31	29	86	93 86	7
8	Z Brazzel		DNS	DNS	29	DNS	DNS	29	29	57
9	E Woodhouse		DNS	DNS	28	DNS	DNS	28	28	1
Pos	(Masters)	Wine	720	721	722	723	724	Total	75%	Diff
1	S Goodlip (M)	-	2.5	3.0	4.0	DNS	DNS	9.5	9.5	- Unit
2	A Smith (M)		1.5	2.0	1.5	1.0	1.5	7.5	7.5	2.0
3	P Rees (M)	2	1.0	3.0	DNS	1.5	1.5	7.0	7.0	0.5
4	N Sismey (M)	1	2.5	1.5	1.0	0.5	0.5	6.0	6.0	1.0
5	S Whittaker (M)	1	DNS	DNS	1.5	1.5	1.5	4.5	4.5	1.5
6	K Spink (M)	1	DNS	DNS	DNS	1.5	2.5	4.0	4.0	0.5
6	G Reynolds (M)		DNS	DNS	DNS	1.0	3.0	4.0	4.0	
8	S Gray (M)		DNS	DNS	1.5	0.5	1.5	3.5	3.5	0.5
Pos	(Early Parents)	Wins		721	722	723	724	Total	75%	Diff
1	A Woodhouse	3	2.0	1.0	0.5	2.0	2.0	7.5	7.5	
2	M Graham	2	0.5	2.0	3.5	DNS	DNS	6.0	6.0	1.5
3	D Hughes-Dowd		1.0	1.5	2.0	N/A	N/A	4.5	4.5	1.5
3	S Whittaker (M)		DNS	DNS	1.5	1.5	1.5	4.5	4.5	
5	A Stevenson		1.5	0.5	1.0	N/A	N/A	3.0	3.0	2



Adult 'B' – Dan (6th), Nick Sismey (7th), winner Reuben Litherland and Lewis (5th)



2025 - Tyco Derby HO Racing Club	s 34 ^{tr}	¹ Season	Tomy	- 2025
----------------------------------	---------------------------	---------------------	------	---------------

DHORC Fina	l Challenge <mark>20</mark>	25 Round 05
------------	-----------------------------	-------------

-	Diloite			lanci	Ige L		lo uniu		
	Competitor		MIA F1	MIA GC	INT F1	CAD F1	CAD GC	Re	sults
Pos	Name	Wins	1	2	3	4	5	(35)	Turn Up
	(Adult)		07-Jan	07-Jan	28-Jan	18-Feb	18-Feb	Points	Rate
1	L Blacker	4	1.5	1.5	2.5	7.0	1.5	14.0	100.00%
2	S Goodlip (M)	4	2.5	3.0	4.0	DNS	DNS	9.5	60.00%
2	R Litherland	3	1.0	0.5	1.5	4.0	2.5	9.5	100.00%
4	C Bowles	3	2.0	1.5	0.5	3.0	2.0	9.0	100.00%
5	L Smith	3	2.5	2.5	3.0	DNS	DNS	8.0	60.00%
6	A Smith (M)	1	1.5	2.0	1.5	1.0	1.5	7.5	100.00%
6	A Woodhouse	3	2.0	1.0	0.5	2.0	2.0	7.5	100.00%
6	D Turnbull	1	1.0	1.0	1.5	1.0	3.0	7.5	100.00%
9	P Rees (M)	1	1.0	3.0	DNS	1.5	1.5	7.0	80.00%
9	D Latham	1	1.5	1.5	0.5	2.5	1.0	7.0	100.00%
9	A Stevenson	1	1.5	0.5	1.0	1.5	2.5	7.0	100.00%
12	M Graham	2	0.5	2.0	3.5	DNS	DNS	6.0	60.00%
12	N Sismey (M)	1	2.5	1.5	1.0	0.5	0.5	6.0	100.00%
12	D Hughes-Dowd	1	1.0	1.5	2.0	1.5	0.0	6.0	100.00%
15	C Blake		0.5	0.5	1.5	1.0	1.5	5.0	100.00%
16	L Pateman		1.5	0.5	1.0	0.5	1.0	4.5	100.00%
16	M Blake	1	DNS	DNS	2.5	1.5	0.5	4.5	60.00%
16	S Whittaker		DNS	DNS	1.5	1.5	1.5	4.5	100.00%
19	K Spink	1	DNS	DNS	DNS	1.5	2.5	4.0	66.67%
19	G Reynolds	1	DNS	DNS	DNS	1.0	3.0	4.0	66.67%
21	S Gray (M)	.1	DNS	DNS	1.5	0.5	1.5	3.5	150.00%
22	M Dutson		1.0	1.0	1.0	DNS	DNS	3.0	150.00%
23	J Wardle		DNS	DNS	DNS	0.5	1.5	2.0	100.00%
24	N Jarram		DNS	DNS	DNS	0.5	1.0	1.5	100.00%
24	JJ Hughes-Dowd		DNS	DNS	DNS	1.5	DNS	1.5	50.00%
24	JT Hughes-Dowd		DNS	DNS	DNS	1.5	DNS	1.5	50.00%
Pos	(Junior)	Wins	720	721	722	723	724	Points	Rate
1	JJ Hughes-Dowd	5	2.0	2.0	2.0	2.0	2.0	10.0	100.00%
2	L Whittaker	2	1.0	1.5	2.5	1.5	2.5	9.0	100.00%
3	JT Hughes-Dowd	1	2.5	1.5	1.5	1.0	1.5	8.0	100.00%
4	M Blake	1	DNS	DNS	1.5	2.5	1.5	5.5	60.00%
5	J Graham	1	1.5	2.5	1.0	DNS	DNS	5.0	60.00%
5	J Woodhouse		1.5	1.0	DNS	1.5	1.0	5.0	80.00%
7	T Stevenson	1	1.0	1.0	2.5	DNS	DNS	4.5	100.00%
8	Z Brazell		DNS	DNS	1.5	DNS	DNS	1.5	33.33%
9	E Woodhouse		DNS	DNS	1.0	DNS	DNS	1.0	33.33%
	Turn Up Rates		100%	100%	93.10%	81.82%	75.76%	AVE	88.65%



Adult 'A' – Reuben (4th), Lee (3rd), winner Chris and Angus (2nd)



CADWELL PARK Y PREES YN SISMEY Y A SMITH G SGRAY G L BLACTICO & R LITHERLAND R D HOGHES DOWN R C BLARE R C BOWLES B D LATHAM B D TURUBUL B L PATEMAN Y N JARRAM GJ WARDLE GS WHITTANE G M BLAKE Y J Warries Y JT HUGHES-Dow G J WARDLE R G REYNOLOS R A WOODHOUSE R JJ HOGHES-DOWD R G REINDIDS K II WILL K US MUMBERS REE! Person 57 1 33 2 307 ROSCIOL

The Pack of two dozen racers and The Podium places.

Members' Statistics

	ADUL	T S	iT/	ATISTICS 1	992-2	20	25 - AFTER	DHOR	RC	724		
	Shee	t 1 of I	5 (No	te: Highlighted Names a	re Curren	1 202	5 Members, CS = Best (Consecutive R	sult	·		
	MEETINGS (Junior & Adult)			RACES (Junior & Adu	ilt)		DRIVER			FINALS		
	ATTENDED			COMPLETED			RANKING			WON		
Pos	ADULT (1st Race)	No	Pos	ADULT	No	Pos	ADULT	SCORE	Pos	ADULT	No	CS
1	P REES (07Jul92)	706	1	P REES	3,956	1	* S GOODLIP	2.538	1	L PATEMAN	288	(5)
2	N SISMEY (07Jul92)	671	2	N SISMEY	3,646	2	* J SISMEY	2.750	2	P REES	255	(3)
3	L PATEMAN (01Sep92)	622	3	L PATEMAN	3,443	3	* W LANDER	2.838	3	S GOODLIP	197	
4	G PEACH (07Jan97)	457	4	G PEACH	2,548	4	* A SMITH	3.088	4	N SISMEY	182	
5	S GOODLIP (01Jun93)	417	5	S GOODUP	2,162		* M CHADWICK	3.813	5	M CHADWICK	117	
6	P BARBER	363	6	P BARBER	2,102		• J TAGUE	4.538	6	J SISMEY	103	
7	A McPEAKE	299	7	A BULLOCK	1,802		L PATEMAN	4.575	7	G PEACH	102	
8	A BULLOCK	292		A McPEAKE	1,658		* P REES	4.950		A SMITH	100	
9	M CHADWICK	287	9	R MASTERS	1,598		TMEASHAM	5.113		LSMITH	95	(3)
10	R MASTERS	280		M CHADWICK	1,537	-	* J NEALE	5.200		D McPEAKE	77	(2)
11	N LAMBERT	269		C ROYTHORNE	1,513		* C BOWLES	5.213	11	A McPEAKE	66	(2)
12	C ROYTHORNE	249	-	N LAMBERT	1,479		* R LITHERLAND	5.500	-	A BULLOCK	66	(2)
13	D McPEAKE	245		L SMITH (1,721) D McPEAKE	1,369		* A TURNBULL * N SISMEY	5.725	13	J TAGUE N LAMBERT	64 61	(2)
-	D TURNBULL (07Nov13)	_			1,366							(2)
15	R SEAMAN L SMITH (29May07) (286)	235 233	and the second second	R SEAMAN J SISMEY (1,957)	1,313	-	* K LYE * C ROYTHORNE	6.063 6.350	and the second	M ALLSOPP R SEAMAN	61 60	(3) (2)
17	A SMITH (07Jul92)	233		M ALLSOPP	1,303		* G PEACH	6.438		W LANDER	56	(2)
18	J SISMEY (331)	211		D TURNBULL	1,219		* D GARBETT	6.450		C ROYTHORNE	55	(2)
19	M ALLSOPP	203		J LAMB	1,048	and the second	* A McPEAKE	6,488	1000	R MASTERS	54	(2)
20	J LAMB	179		A SMITH	1,009		* R SEAMAN	6.550	-	S ANAND	53	(3)
21	P LEVERS	166	-	S ANAND	976		* R BLAKE	7.125		L BLACKER	53	(3)
22	J TAGUE	165		P LEVERS	957		* T CHADWICK	7.250	1.00	J LAMB	49	(3)
23	S ANAND	154		J LYMER	948		* S ANAND	7.250	1000	P LEVERS	48	(2)
24	C BOWLES (28Mar95) (224)	148		J TAGUE	858	1000	* A BULLOCK	7,438	24	and the second se	43	(3)
25	J LYMER	146		K ALCOCK	848	1000	* M ALLSOPP	7.488		I BRENTNALL	41	(3)
26	DEDWARDS	139		D EDWARDS	801		* R CROSSLAND	8.175		P BARBER	41	(2)
27	S GRAY (10Apr18)	138		G WESTON	682	and so its second	* L BLACKER	8.200	1000	C BOWLES	41	(3)
28	K ALCOCK	131		A HOLLIDAY	679	-	" L SMITH	8.325		J LYMER	38	(2)
29	A HOLLIDAY	123		C BOWLES (1,079)	677		* D McPEAKE	8,563	29	D TURNBULL	36	(3)
30	B JOHNSON (29Mar94)	121	30	W LANDER	661	30	* D BRENTNALL	8.838	30	JJ HUGHES-DOWD	35	(4)
31	L BLACKER (30Apr19)	118	31	L EDWARDS	654	31	* K PAYNE	8.850	31	G WESTON	33	(2)
32	L EDWARDS	116	32	J HOLMES	639	32	* J ROYTHORNE	8.938	32	B JOHNSON	31	(3)
33	S SMITH	115	33	B JOHNSON	583	33	• J LEVERS	9.063	33	K ALCOCK	30	(3)
33	R LAWSON (03Mar15)	115	34	S SMITH	581	34	* A DAVIES	9.138	34	D EDWARDS	29	(2)
35	G WESTON	113	35	R LAWSON	577	35	P LEVERS	9.188	34	D GARBETT	29	(2)
36	C HENRY	109		S GRAY	567		* J LYMER	9.288		A TURNBULL	29	(2)
36	D GARBETT	109	37	C HENRY	552	37	D TURNBULL	9.325	37	R BLAKE	26	(2)
38	WLANDER	104		D GARBETT	523	-	 JJ HUGHES-DOWD 	9,400	38	D BRENTNALL	25	(5)
39	J HOLMES	98		I BRENTNALL	511	-	* S PANK	9.775	1.00	M ROGERS	25	(3)
40	I BRENTNALL	94		L BLACKER	486		* D PASSELL	9.850		J HOLMES	25	-
41	T DINGLEY	87		R CROSSLAND	456	-	* J LAMB	10.063	41	J NEALE	24	(2)
42	A TURNBULL (238)	86		T DINGLEY	455		* T DINGLEY	10.125	41	R LITHERLAND	24	(2)
43	R CROSSLAND	81		J ROYTHORNE	432		* I BRENTNALL	10.325		J LEVERS	22	(3)
44	A STAMPER	76		R BLAKE	383		* M KNIGHTON	10.363		R CROSSLAND	22	(2)
45	R LITHERLAND (21May13) (229)	77		A TURNBULL (1,287)	382		* G WESTON	10.375		S MINNIS	21	(3)
46	S PANK	69		A STAMPER	366		* B JOHNSON	10.425		S PANK	21	(2)
46	J ROYTHORNE	69	and the owner where	S PANK	364	and the second second	* D EDWARDS	10.438	and the second second	T DINGLEY	21	100
48	S MINNIS	67		J LITHERLAND	362		* M ROGERS	10.463	48	J ROYTHORNE	20	(2)
48	D HUGHES-DOWD (18Oct22)	67		S MINNIS	356		* D LATHAM	11.313		C HENRY	19 18	(2)
30	JJ HUGHES-DOWD (18Oct22) (136	A COLUMN TWO IS NOT	And other Designation of the local division of the local divisione	J LEVERS	322	and shares the	* JT HUGHES-DOWD	11.338	50	A FEARN	18	(2)
	(Driver Ranking = Average Positio			ring, rinal Position, Fas	rear cub e	- Naic	e caps over cast 20 ciu	in an Aure)				

ADULT STATISTICS 1992-2025 - AFTER DHORC 724

	MEETINGS (Junior & Adult)			te: Highlighted Names are RACES (Junior & Adult)	Contraction of the Owner of the	T	DRIVER			FINALS		
	ATTENDED			COMPLETED			RANKING			WON		
Pos	ADULT (1st Race)	No	Pos	ADULT	No	Pos	ADULT	SCORE	Pos	ADULT	No	CS
51	R BLAKE	62	51	A FEARN (380)	319	51	* S MINNIS	11.400	51	S GRAY	16	
51	JUTHERLAND	62	52	JNEALE	318		* D HUGHES-DOWD	11.425	52	S LANDER	14	(2)
53	A WOODHOUSE (09Aug22)	61	53	M ROGERS	308	53	* J HOLMES	12.350	53	T CHADWICK	13	(2)
54	JNEALE	60		M MARTINEZ	289	54	* A WOODHOUSE	12.413	54	J HITCHCOCK	12	(2)
55	M ROGERS	57	55	R LITHERLAND (1,192)	275	55	* A HOLLIDAY	12.463	54	P FOXLEY	12	(2)
56	A STEVENSON (18Oct22)	56		K LYE	263		* K ALCOCK	12.613	54	R LAWSON	12	
57	J LEVERS	53		G SCHULE	258		* A FEARN	12.625	57		11	
58	G SCHULE	52	58	C BULLOCK (639)	248		• M STURGESS	12.675	57	S SMITH	11	
59	D LATHAM (21Feb23)	50	-	D BRENTNALL	225		* N LAMBERT	12.950	57	H SMITH	11	
60	A FEARN	49	59	T CHADWICK (999)	225	60	* P FOXLEY	12.963	57	J LAWSON	11	(3)
60	M MARTINEZ	49	61	D HUGHES-DOWD	224		* H SMITH	13,138		D HUGHES-DOWD	11	
62	DOLIVER	45	62	D OLIVER	216	62	* S GRAY	13.213	62	D WALKER	10	
62	M DUTSON (15Mar22)	45	63	D WALKER	212	63	* G SCHULE	13.238	62	D PASSELL	10	(2)
64	D WALKER	42	64	A DAVIES	211	64	• J TETLEY	13.313	62	L EDWARDS	10	
64	K LYE	42		T MEASHAM (758)	208	1.00	* J LAWSON	13.488	65	S DUNN		(2)
66	D BRENTNALL	41		M KNIGHTON	206		* C HENRY	13.763	65	K LYE	9	
67	A THOMPSON	39	67	J CHELL	202	67	* D GREEN	13.850	67	G LAMBERT	8	(4)
68	M KNIGHTON	36	68	D PASSELL	191	68	* R LAWSON	13.950	67	J LITHERLAND	8	
68	T CHADWICK (183)	36	68	A WOODHOUSE	191	68	* A STEVENSON	13.950	67	C COOPER	8	
68	C BULLOCK (102)	36	70	A STEVENSON	185	68	* S SMITH	13.950	67	JT HUGHES-DOWD	8	(2)
71	S DUNN	35	71	S DUNN	183	71	* J LITHERLAND	14.125	67	DLATHAM	8	
72	D PASSELL	34	72	A THOMPSON	179	72	* A STAMPER	14.300	72	R CHADWICK	7	(2)
72	A DAVIES	34	73	P FOXLEY	172	73	* R MASTERS	14.325	72	A DAVIES	7	
74	T MEASHAM (126)	33	74	G LAMBERT	168	73	* M GRAHAM	14.325	74	M JUBB	6	
75	G LAMBERT	32	75	D LATHAM	166	75	* M HOLLAND	14.375	74	A STAMPER	6	
75	P FOXLEY	32	76	M STURGESS	163	76	* N CHATTLE	14.488	74	C BULLOCK	6	
77	M GRAHAM (20Feb24)	31	77	S SUMNER	157	π	* B BRUCE	14.563	74	K PAYNE	6	
78	J CHELL	30	78	B BRUCE	148	78	* L EDWARDS	14.800	74	J TETLEY	6	(2)
79	M STURGESS	29	79	R CHADWICK	146	79	* M DUTSON	14,938	74	T BALDOCK	6	
79	JT HUGHES-DOWD (20Feb24) (62)	29	80	J TETLEY	143	80	* C BULLOCK	15.138	80	C SCHOFIELD	5	(2)
81	R HITCHCOCK	27	81	K PAYNE	140	81	D OLIVER	15.688	80	AJ MCPEAKE	5	(2)
81	R CHADWICK	27	82	R HITCHCOCK	138	82	* S DUNN	15.963	80	I HOLLAND	5	
83	S SUMNER	26	83	M HOLLAND	129	83	* A THOMPSON	16.063	80	M TANSLEY	5	
84	B BRUCE	25	84	J HITCHCOCK	127	84	. G LAMBERT	16,175	80	D OLIVER	5	
85	C STANNARD	24	84	M DUTSON	127	85	* S SUMNER	16.425	80	D GREEN	5	
85	H SMITH (137)	24	86	C SCHOFIELD	124	86	* M MARTINEZ	16.763	80	J CHELL	5	
85	J LAWSON (18Aug15) (108)	24	87	I HOLLAND	120	87	· J CHELL	17.138	80	R JAMES	5	
88	I HOLLAND	23	87	D GREEN	120	88	* C STANNARD	17.325	80	A WOODHOUSE	5	
88	J HITCHCOCK	23	89	N CHATTLE	119	89	* R HITCHCOCK	18.063	89	S REVITT	4	(2)
88	C SCHOFIELD	23	90	S LANDER	118	90	* C SCHOFIELD	18,113	89	R HITCHCOCK	4	
88	D GREEN	23	90	C STANNARD	118	91	D WALKER	18,163	89	M KNIGHTON	4	
88	M HOLLAND	23		T HAGUES	111		* P BARBER	18.938	89	M STURGESS	4	
88	K PAYNE	23	100	R JAMES	105		* J HITCHCOCK	21.388	89	M BLOOD	4	
94	J TETLEY	21		C CARRINGTON	100		* R CHADWICK	22.013	94	S PATCHING	3	
95	N CHATTLE	20		M JUBB	99		* I HOLLAND	22.288	1000	C NORRIS	3	
96	M JUBB	19	1.1	C BRADFORD	97	N/A		2.583	94	J HENRY	3	
97	C CARRINGTON	18	100	M GRAHAM	96	NA	S REVITT	3.792	94	C CARRINGTON	3	
97	THAGUES	18		JJ HUGHES-DOWD (333)	96	NA		4.485		A HUGHES	3	
99	N MAFFIN	17		P MELLOR	93	NA	AJ MCPEAKE	6.659		M HOLLAND	3	
99	S LANDER	110000		N MAFFIN	_	NA				C STANNARD	3	

	ADULT S	iΤ/	ATISTICS 19	92-	202	5 - AFTER	DHOR	۲C	724		
		5 (No	te: Highlighted Names are		t 2025		Consecutive Re	sult		_	
	(Junior & Adult)		RACES (Junior & Adult)		DRIVER			FINALS		
	TENDED		COMPLETED		_	RANKING		_	WON		_
In the local distance	T (1st Race) No	Pos	STATISTICS AND AN ANALYSIS AND	No	Pos	ADULT	SCORE		And the state of t	No	CS
99 P MELLOR	17		P COCKBILL	81	N/A	S WHITE	8.000		H VD HEUVEL	2	(2)
99 C BRADFORD	17		D LEVERTON	75	N/A	C SLATER	9.250	1.1.1	J KELLY	2	
99 C COOPER	17		M TANSLEY	73	N/A	L BOWLES	10.357		C SLATER	2	(2)
104 P COCKBILL	16		YAN SHEN	68	N/A	S SIDDANS	10.417		YAN SHEN	2	
105 R JAMES	15		J KELLY	67	N/A	J KELLY	10.500		I HALL	2	
106 M TANSLEY	14		S REVITT	63	N/A	J GRAHAM	10.625		S SUMNER	2	_
106 L BOWLES (92			M WATTS (130)	61	N/A	J HENRY	11.000		B BRUCE	2	
108 J KELLY	13		C COOPER	61	N/A	F HOLMES	11.194	1000	C BRADFORD	2	
108 D LEVERTON	13		J McDONALD (98)	60	N/A	C COOPER	11.500	and the second second	M MARTINEZ	2	
110 S REVITT	12		M BLOOD	58	N/A	M BLOOD	11.639		L BOWLES	2	
110 P PURKIS	12		W BLURTON	58	N/A	C ATKINSON	12.125		M GRAHAM	2	
110 M WATTS (25)	12		F HOLMES (827)	58	N/A	J MELLOR	12.650	STATISTICS.	R GILLARD	- 1	
110 T STACEY	12		I HALL	57	N/A	A DOBBINS	12.925		DROYTHORNE	- 1	
114 AJ MCPEAKE			T STACEY	57	N/A	P WRIGHT	13.250		P COCKBILL	- 1	-
114 YAN SHEN	11		T CASH	54	N/A	T STACEY	13.271		J JOHNSON	- 1	-
116 R GILLARD	10		N WRIGHT	52 50	N/A	P ZIMMERMAN	13.500	and the owner where the	G SCHULE	1	
116 A DOBBINS	10		AJ McPEAKE (376)		N/A	M TANSLEY	13.500		M WATTS		
116 I HALL	10		T BALDOCK	50	N/A	L COPLEY	13.500		B GEBAUERS	_	
116 J McDONALD			R GILLARD A DOBBINS	49 49	N/A N/A	N WRIGHT C WILKINSON	13.556 14.083	the second second	G CLARK	- 1	-
120 N WRIGHT	2		All she will be be the set of the			and the second			Sector Se	- 1	
120 M BLOOD	2		D KENNING	49	N/A	C CARRINGTON	14.111	-	A DOBBINS		-
120 T BALDOCK 120 T CASH	9		P PURKIS A LEE	47	N/A N/A	K JEFFRIES Da BUCKLEY	14.688	the second s	C WILKINSON		
and the second se			Z MIDDLETON	40	N/A	S ALLDREAD	14.844 14.917		R HILL N CHATTLE	- 1	
120 F HOLMES (13 125 C NORRIS	(a) a 8	1000	Da BUCKLEY	40	N/A	B COOK	14.917	STATISTICS.	and the second	- 1	
125 Da BUCKLEY	i	1000	J LAWSON (459)	43	NA	N JARRAM	15,000	1000	C ATKINSON A THOMPSON	-	
125 W BLURTON	8		A HUGHES (414)	42	N/A	J FLETCHER	15.125	1.10	ALEE		
125 D KENNING	8	and the second	H SMITH (637)	42	N/A	W BLURTON	15.438	and the local division of the local division	DILLOYD	1	
129 S PATCHING	* 7		P WRIGHT	40	NA	RHEATON	15,500	1000	Z MIDDLETON	1	
129 G CLARK	÷		G CLARK	39	NA	KSPINK	15.500		T STACEY	1	
129 J HENRY (134			S PATCHING	38	N/A	R GILLARD	15.575	1000	FHOLMES	1	
129 R HILL	' ' '		C NORRIS	38	NA	S WHITTACKER	15.607	1000	J McDONALD	- 1	
129 L ELMORE	7		J HENRY (695)	37	N/A	R JAMES	15.617		J GRAHAM	1	
129 S WHITTACKE	AN ADD D TO THE REAL PROPERTY OF THE REAL PROPERTY		JT HUGHES-DOWD (144)	37	N/A	G CLARK	15.750		MBLAKE		
135 D HARROP	3	and the second second	C WILKINSON	35	NA	L HENDERSON	15.750		G REYNOLD		
135 D HART	6		YUAN ZHI	35	N/A	ALEE	15.833	and the second second	A STEVENSON		
135 P WRIGHT			L ELMORE	35	NA	D LEVERTON	15.846	and the second second	KSPINK	1	
135 C WILKINSON	6		D BUCKLEY	33	NA	R SPENCER	15.850				
135 A HUGHES (6)	ter an		RHILL	32	N/A	YUAN ZHI	15.875				
135 Ch HOLLAND	6		D HART	30	N/A	RHILL	16.071				
135 D BUCKLEY	6		D HARROP	30	N/A	S KERR	16.083				
135 YUAN ZHI	6	140	Ch HOLLAND	30	N/A	P COCKBILL	16,156				
135 A LEE	6		St BOWMAN	29	N/A	D LLOYD	16.167				
135 Z MIDDLETON	- D2+		C BLURTON	29	N/A	S PATCHING	16.179				
135 S KERR	6	145	R SPENCER	28	N/A	Z MIDDLETON	16.250				
146 R SPENCER	5	146	C ATKINSON	27	N/A	J McDONALD	16.375				
146 J MELLOR (87) 5	147	K JEFFRIES	26	N/A	D KENNING	16.469				
146 C BLURTON	5	148	L COPLEY	25	N/A	L HAYMES	16.500				
146 C BLAKE (07J	an25) 5	148	D LLOYD	25	N/A	M WATTS	16.625				
150 B GEBAUERS		150	S SIDDONS	23	N/A	C NORRIS	16.714				

ADULT STATISTICS 1992-2025 - AFTER DHORC 724

MEETINGS (Junior & Ad	ult)	RACES (Junior & A	dult)		DRIVER		-	FINALS	
ATTENDED		COMPLETED	a de la competition de		RANKING			WON	
Pos ADULT (1st Race)	No	Pos ADULT	No	Pos	ADULT	SCORE	Pos	ADULT	No C
150 C ROBINSON	4	150 S WHITTACKER	23	N/A	T CASH	16.889			
150 S HENDRY	4	152 S KERR	22	N/A	G HADDON	17.000			
150 CATKINSON	- 4	153 B GEBAUERS	21	N/A	G REYNOLD	17.375			
150 K JEFFRIES	4	154 C ROBINSON	20	N/A	C BLAKE	17.400			
150 W PARKIN	4	154 S HENDRY	20	N/A	D HARROP	17.500			
150 St BOWMAN	4	156 L BOWLES (372)	19	N/A	St BOWMAN	17.500			
157 H VD HEUVEL	3	157 W PARKIN	17	N/A	YAN SHEN	17.636			
157 J JOHNSON	3	157 C BLAKE	17	N/A	I HALL	17.650			
157 S ALLDREAD	3	159 J JOHNSON	16	N/A	L ZHOU	17.750			
157 L COPLEY	3	159 J MELLOR (497)	16	N/A	C ROBINSON	18.000			
157 S SIDDONS	3	161 S ALLDREAD	15	N/A	N MAFFIN	18.103			
157 D LLOYD	3	161 S BENNETT	15	N/A	D HART	18.208			
157 S BENNETT	3	163 H VD HEUVEL	14	N/A	T HAGUES	18.236			
57 M BLAKE (28Jan25) (6)	3	163 P ZIMMERMANN	14	N/A	C BRADFORD	18.279			
65 D ROYTHORNE	2	163 L HENDERSON	14	N/A	M BLAKE	18.333			
65 J ASHCROFT	2	166 D ROYTHORNE	11	N/A	D BUCKLEY	18.333			
165 A CARTER	2	167 J ASHCROFT	10	N/A	J ASHCROFT	18.375			
165 B FAHRNER	2	167 A CARTER	10	N/A	B FAHRNER	18.750			
165 L ZHOU	2	167 B FAHRNER	10	N/A	Ch HOLLAND	18,792			
165 B COOK	2	167 B COOK	10	N/A	C BLURTON	18.800			
65 J FLETCHER	2	167 J FLETCHER	10	N/A	B GEBAUERS	18.875			
165 L HAYMES	2	167 L HAYMES	10	N/A	J WARDLE	18.875			
65 J GRAHAM (31)	2	173 L ZHOU	9	N/A	S HENDRY	19,188			
65 G REYNOLD (18Feb25)	2	174 C SLATER	7	N/A	D ROYTHORNE	19,375			
65 J WARDLE (18Feb25)	2	174 G REYNOLD	7	N/A	M JUBB	19,408			
65 K SPINK (18Feb25)	2	174 K SPINK	7	NA	S BENNETT	19.417			
65 N JARRAM (18Feb25)		177 T MAKUNI	6	N/A	J JOHNSON	19.500			
178 S WHITE		177 J WARDLE	6	N/A	A HARTLEY	19.750			
78 P DUNNE	1	177 N JARRAM		N/A	W PARKIN	19.813			
78 A HARTLEY		180 S WHITE	5	NA	T MAKUNI	20.000			
78 C SLATER	-	180 R HEATON	5	NA	P DUNNE	20.750			
78 P ZIMMERMANN		180 A HARTLEY	5	NA	P MELLOR	20.882			
178 L HENDERSON		180 G HADDON (143)	5	NA	A CARTER	21.625			
178 G HADDON (26)	-	184 P DUNNE		NA	LELMORE	21.786			
178 T MAKUNI		185 J GRAHAM (97)	3	NA	P PURKIS	22.667			
178 R HEATON		186 M BLAKE (7)	4		H VD HEUVEL	22.917			

ADULT STATISTICS 1992-2025, AFTER DHORC 724

		_	Shee	t 5 of 1	1(N0	let Hi	ghlighted Names are	Current	2025	Mer	ibers, CS = Best Con	secutiv	e Re	sults					
POLES			IQR's				WINS				FASTESTLAP	8			BEST RACE LA	PS		CHA	MPIONSHIPS
Pes ADULT	No CS	Pes	ADULT	No	CS	Pes	ADULT	No	CS	Pes	ADULT	No	CS	Pos	ADULT	No	GS	YEAR	ADULT
1 L PATEMAN	132 (7)	1	L PATEMAN	516	(19)	1	L PATEMAN	124	(4)	1	L PATEMAN	291	14	1	L PATEMAN	192	(6)	1982	N SISMEY
2 \$ GOOOLP	103 (7)	2	N SISMEY	400	15	2	S GOOOLIP	100	(5)	2	A SMITH	81	10	2	N SISMEY	91	(5)	1993	JTAGUE
3 M CHADWICK	101 (9)	3	S GOOOLIP	364	(6)	3	N SISMEY	86	(4)	3	S GOODLIP	73	(5)		A SMITH	86	(1)	1994	JTAGUE
4 N SISMEY	86 (3)	4	M CHADWICK	304	(10)	4	M CHADWICK	83	(D)	4	N SISMEY	51	14	4	S GOODLIP	- 84	(5)	1995	J TAGUE (3)
5 A SMITH	81 (4)	5	J SISMEY	210	(8)		ASMITH		(3)	5	JTAGUE	48	(5)	5	M CHADWICK	66.	(3)	1996	M CHADWICK
6 J SISMEY	50 (4)		A SMITH	205	(5)		J SISMEY	59	(3)	6	J SISMEY	38	(4)	6	J SISMEY	39	(3)	1997	M CHADWICK
7 W LANDER	42 (11)	7	W LANDER	183	(16)	7	WLANDER	41	(9)	7	W LANDER	28	(5)	7	W LANDER	37	(11)	1998	N SISMEY
8 JTAGUE	26 (4)	8	JTAGUE	128	(5)		P REES	34	(2)	8	M CHADWICK	22	(2)	8	JTAGUE	28	(3)	1999	N SISMEY
9 PREES	21 (2)		PREES	109	(3)	9	JTAGUE	28	(4)		P REES	14	(4)		P REES	28	(2)	2000	M CHADWICK
10 A MCPEAKE	16		A MCPEAKE	101	(4)		A MCPEAKE	16	(2)		A McPEAKE	13	(2)		A MOPEAKE	13			M CHADWICK
11 JLYMER	14	11	JNEALE	45	(6)		JLYMER	13	(2)		JNEALE		(2)		LSMITH		(2)		S GOODLIP
12 JNEALE	9 (3)		L SMITH	- 39	(#)		JNEALE	9	(2)		LISMITH	7			D GARBETT	7	-		L PATEMAN
13 L SMITH	7		JLYMER	36	(3)		SANAND	5			C ROYTHORNE				JNEALE	6			LPATEMAN
14 T BALDOCK	5 (2)		D GARBETT	30	(3)		M ALLSOPP	5			D GARBETT	5			M ALLSOPP	6			M CHADWICK (5)
14 D GARBETT	5		SANAND	25	(2)		TBALDOCK	5			CBOWLES	- 5	(2)		JLYMER	5	(WLANDER
16 SANAND	- 1		MALLSOPP	21	(2)		C ROYTHORNE	4			TBALDOCK	4			TCHADWICK	- 4			WLANDER
16 SREVITT	3 (2)		TBALDOCK	19	(8)		L SMITH		(2)		T CHADWICK	_			T BALDOCK	- 1	(2)		W LANDER (3)
16 PLEVERS	3		G PEACH	18	(3)		D GARBETT				ABULLOCK	4			JU HUGHES-DOWD				J SISMEY
16 JLAMB	3		A TURNBULL	15	(2)		A TURNBULL				DBRENTNALL	3			SANAND				L PATEMAN
16 C BOWLES	3	and the owner where	C ROYTHORNE	12	(2)		C BOWLES				G PEACH	3			C BOWLES				L PATEMAN
21 SLANDER	2		SLANDER	12	(2)		SLANDER	3	_		JLYMER	3	-		S REVITT		(2)		L PATEMAN (5)
21 D McPEAKE	2		D McPEAKE	11	-		GPEACH	3	_		JLAMB	3			D BRENTNALL	2			J SISMEY
21 A BULLOCK	2		SREVITT	10	(5)		JJ HUGHES-DOWD		_		SREVITT	2	1.000		D McPEAKE	2	-		J SISMEY (3)
21 C ROYTHORNE	2		T CHADWICK	10	-		RLITHERLAND	3			A DAVIES	2	(2)		R BLAKE	2	_		N SISMEY (4)
21 G PEACH	2 (2)		A BULLOCK	10	(3)		SREVITT	2	_		ATURNBULL	2			KLYE	2	-		SGOODLIP
21 A TURNBULL	2	1000	TMEASHAM	-1-			AJMOPEAKE	2	_		M ROGERS	-1			PLEVERS	2	_		S GOODLIP
21 R LITHERLAND	- 8		PLEVERS	-			R SEAMAN	2	_		BRENTNALL	_1			JLAMB	2	-		S GOODLIP
28 T MEASHAM	1	-	JLAMB	-	(3)		D McPEAKE	2	-		AJMOPEAKE	_1			C ROYTHORNE	2	-		A SMITH
28 KLYE	-1		RLITHERLAND	-			TCHADWICK	2	-		D MOPEAKE	-1	-		G PEACH	2	-	2020	and the second se
28 A DAVIES			C BOWLES	7	(2)		JLAMB	2	-		B JOHNSON S LANDER	-	-		A TURNBULL M ROGERS	2	-	and the second se	A SMITH
28 JJ HUGHES-DOWD			N LAMBERT				KLYE	- 1	-			-				-1		the second second	A SMITH
28 D HUGHES-DOWD	1		T DINGLEY AJ MCPEAKE	-	144		R HILL R BLAKE		-		R SEAMAN G WESTON	-	-		S MINNIS I BRENTNALL	-		a second second	S GOODLIP (S)
			R SEAMAN	÷	12		PLEVERS	- 1	-		TMEASHAM				SPANK	- 1		2000	A SMITH (4)
			JLEVERS	ŝ	1.4		JROYTHORNE	- 1			JLEVERS	-			T DINGLEY	-		_	
			M ROGERS	-1			SSMITH	- i			RBLAKE	-			SLANDER	- 1			
			SMINNIS	- 1			o cannon				SANAND	-			G WESTON	- 1			
		and the second second	KLYE	- 2				_			PLEVERS	-			JLEVERS	1		-	
	-		D BRENTNALL	- 7							JROYTHORNE	-			RHILL	- 1		-	
			R BLAKE	- 1							KALCOCK	1			SSUMNER	- i		-	
			R CROSSLAND	- 3							JU HUGHES-DOWD	1			R CROSSLAND	- i			
			IBRENTNALL	- 2							M GRAHAM	1			JROYTHORNE	1			
			R MASTERS	2							RUTHERLAND	- 1			S SMITH	- 1			
			PFOXLEY	- î															
			S PANK	- 1															
			G WESTON	1															
			A FEARN	1															
			K PAYNE	1															
		44	JROYTHORNE	1															
		44	K ALCOCK	1															
			A DAVIES	. 1															
		44	JJ HUGHES-DOWD	1															
		44	JCHELL	1															
		44	D HUGHES-DOWD	1															
		IQR	Means Individual Qua	lifying	Rour	nda Li	E. Yellow, Groon, Had	and Blu	Lar	ne on	a Normal Club Nigh	t							

				TATISTICS	CONTRACTOR STOCK	-				_	and the second		
		Sheet 1 of	1.1	te: Highlighted Names a	are Curren	20	25 Members		onsecutive Re	a ult			
	MEETINGS			RACES				DRIVER			FINALS		
_	ATTENDED		_	COMPLETED		_		RANKING			WON		_
Pos	Contraction of the local data and the local data an	No	-	And the second sec	No	and the second	and the second s	JUNIOR	SCORE	1000	CONTRACTOR OF THE OWNER	Contraction of the local division of the loc	CS
1	A TURNBULL	152		RLITHERLAND	917	1	* L SMITH		1.113	1	R LITHERLAND	61	
1.	RLITHERLAND	152	2	A TURNBULL	905		* A HUGH		1.175	2	J HENRY	59	(3)
3	T CHADWICK	147	3	L TURNBULL	807	3	* AJ McPE		1.275	3	A HALL	56	1.12
4	L TURNBULL	133	4	T CHADWICK	774	4	• J MELLO		1.400	3	A TURNBULL	56	(2)
5	FHOLMES	130	5	F HOLMES	769	5	. J HENRY	r	1.438	5	T CHADWICK	51	
6	G REYES-ENGLAND	128	6	G REYES-ENGLAND	766		* A HALL		1.475	6	J SISMEY	47	
7	JHENRY	127	7	J HENRY	658		* R LITHE		1.600	7	JJ HUGHES-DOWD	42	(2)
8	J SISMEY	120	8.	J SISMEY	654	8	• L BOWL		1.613	8	LBOWLES	40	1000
9	H SMITH	113		Z ROYTHORNE	602		" T MEAS		1.638	9	HSMITH	37	(2)
10	R REES	103		H SMITH	595		* A TURNE		1.663	10	J MELLOR	36	
11	ZROYTHORNE	100		TMEASHAM	550		• JJ HUGI		1.688	11	LSMITH	33	
12	P CONNALLY	95		L BROOKS	539		* T CHAD		1.825	-	P CONNALLY	32	
13	C BRENTNALL	94		B ROYTHORNE	504		• J SISME		1.838	13	M MINNIS	31	(2)
14	TMEASHAM	93	1.00	P CONNALLY	500		* M MINN		2.000	13	A HUGHES	31	
15	B ROYTHORNE	84	1.0	A HALL	490		• J PATEN		2.025	15	AJ MCPEAKE	30	
15	J LAWSON (18Aug15)	84		C BRENTNALL	486		* P CONN		2.175	15	C BRENTNALL	30	(2)
17	L BROOKS	83		J MELLOR	481	and the second second	* C BREN		2.275	15	J PATEMAN	30	
18	J MELLOR	82		R REES	467		* C BULLO		2.300	15	G REYES-ENGLAND	30	
19	A HALL	80	100	J PATEMAN	428		* C BOWL		2.313	19	C BOWLES	28	
20	C BOWLES	78	20	J LAWSON	416	the second se	* K ASHW		2.613	19	L TURNBULL	28	(2)
20	L BOWLES	78	21	C BOWLES	402		• JT HUG	HES-DOWD	2.625	21	F HOLMES	26	
22	TPANK	74		C BULLOCK	391		* N GULL	and the second	2.763	22	B ROYTHORNE	25	
23	JJ HUGHES-DOWD (18Oct22)	72	1.00	K LEVERS	381	and the second	• 1 WOOD	HOUSE	2.800	22	Z ROYTHORNE	25	(3)
24	J PATEMAN	71		T PANK	378		" T PANK		2.800	24	R REES	24	
25	M MINNIS	68		A HUGHES	372		. J LAWS		2.813	25	J STEVENSON	23	
26	C BULLOCK	66		Ca HOLLAND	372		* H SMITH		2.975	25	T MEASHAM	23	
26	K LEVERS	66		J MARTINEZ	369		* Z ROYT		3.038	25	J LAWSON	23	(2)
28	AJ McPEAKE	65	28	L BOWLES	353		* K LEVER	RS	3.125	28	L BROOKS	21	(2)
29	A HUGHES	61		LSMITH	352		* K ALI		3.188	29	T PANK	20	
29	Ca HOLLAND	61		M LITHERLAND	352		* L TURNE		3.238	30	K LEVERS	15	
31	J WOODHOUSE (09Aug22)	60	31	M MINNIS	343		* B ROYT		3.250	31	D BARKER	14	
32	J MARTINEZ	59	32	AJ MCPEAKE	326		• P WALK		3.325	31	M LITHERLAND	14	
33	T STEVENSON (18Oct22)	56		B BROOKS	325		• J THOM		3.400	33	J MARTINEZ	13	
34	LSMITH	55		D PAUL	308		. J LISTER		3.700	34	C DAVENPORT	12	
35	J STEVENSON	54		L CHADWICK	277		* T GREE		3.725	34	K ALI	12	
36	M LITHERLAND	53	1.000	J STEVENSON	276		* P MART		3.763		D PAUL	12	(2)
37	D BARKER	51		D BARKER	266		* R COOK		3.763	34	J WOODHOUSE	12	
37	B BROOKS	51		P MARTIN	263	1000	* C DAVE		3.775	38	M MCNULTY	10	
39	D PAUL	49		S BOWMAN	244		* S SLATE		3.813	38	P MARTIN	10	
40	S SCHULE	47		JJ HUGHES-DOWD	237		* K SCHO		3.888	38	S BOWMAN	10	
40	L CHADWICK	47		P WALKER	236		. K COOK		4.050	41	G HADDON	9	
42	P WALKER	46		S SCHULE	234		• T STEVE		4,175		T GREEN	9	
43	P MARTIN	45		J LISTER	234		+ J GRAH		4.225	41	N GULL	9	
44	JUSTER	41		J HAGUES	221		* F HOLM		4.250	41	M BRADLEY	9	
44	S BOWMAN	41	10.00	J WOODHOUSE	199	1000	" G HADD		4.500	41	J THOMPSON	9	
46	E WOODHOUSE (31Jan23)	39		R COOK	197		* E WOOD		4.638	41	JT HUGHES-DOWD	9	
47	J HAGUES	38		M BRADLEY	194		* E HENR		4.650	41		9	
48	JT HUGHES-DOWD (20Feb24)	33	48	T STEVENSON	192			S-ENGLAND	4.738	48	K SCHOFIELD	8	
49	KALI	30	1000	D JACKSON	190	49		RING	4.750	48	L CHADWICK	8	
50	M MCNULTY	29	Character 1	I BRADLEY	189		* R REES		4.800	48	C BULLOCK	8	
	(Driver Ranking = Average Po	sition in Q		ying, Final Position, Fas	stest Lap I	Rat	e Laps Ove	r Last 20 club	nights)				

JUNIOR STATISTICS 1992-2025 - AFTER DHORC 724

	MEETINGS			RACES			DRIVER			FINALS		
_	ATTENDED	_		COMPLETED		-	RANKING			WON		
Pos		No	ALC: NOT THE OWNER.	171-141 (MC)	COLOR MONTH	Pos	A CONTRACTOR OF	SCORE	ACCORDING NO.	CONTRACTOR AND A DESCRIPTION OF A DESCRI	No	
50	J BULLOCK	29		K ALI	185		* M BRADLEY	4.900	and the second	B BROOKS		(2
50	R COOK	29		E JACKSON	185		D BARKER	5.038	48	Ca HOLLAND		
50	A OXSPRING	29		N BRADFORD	172		• J STEVENSON	5.125	48	H TAYLOR	8	
50	I BRADLEY	29		A BRADFORD	169		• R HUGHES	5.275	54	RLEY	7	
50	M BRADLEY	29		M SEO	163		• J ELMORE	5.600		A CHATTLE	7	
50	D JACKSON	29		KCOOK	163		• J MARTINEZ	5.600	54		7	
50	J GRAHAM (20Feb24)	29	and the second second	A OXSPRING	163		• M SEO	5.675		S SLATER	6	Ģ
58	C DAVENPORT	28	1000	SROYTHORNE	163	-	• A CHATTLE	5.863		P WALKER	6	(
58	E HENRY	28		N GULL	156		* L CHADWICK	6.025		G CONNALLY	6	
58	E JACKSON	28		M MCNULTY	154		• J WATSON	6.063		E HENRY	6	
61	K SCHOFIELD	27		J PERRY	154		• M LITHERLAND	6.250		R COOK	6	
62	N GULL	26		R HUGHES	151		* M McNULTY	6.288		E JACKSON	6	
52	N BRADFORD	26		J BULLOCK	150		· J BULLOCK	6.300	and the second second	D JACKSON		Ģ
64	G HADDON	25	1000	C DAVENPORT	149		* B BROOKS	6.488	-	T JAMES	6	ſ
4	A BRADFORD	25		K SCHOFIELD	144		* D PAUL	6.550		J HAGUES	6	6
64	SROYTHORNE	25		E HENRY	143		D JACKSON	7.088		L HAWLEY	5	
67	K COOK	24		G HADDON	138		. H TAYLOR	7.513	66	J BULLOCK	5	
57	J PERRY	24		A CHATTLE	136		• S SCHULE	7.825		A HARTLEY	5	6
67	J THOMPSON	24	and the second	L STOTT-ZAFIROPOULOS	135		* S BOWMAN	8.050	66	B CARRINGTON	5	
70	A CHATTLE	23		H TAYLOR	134		· E STOTT-ZAFIROPOULO		66	K ASHWORTH	5	
0	L STOTT-ZAFIROPOULOS	23		K ASHWORTH	132		• S MAFFIN	8.275	66	M WARREN	5	
70	JELMORE	23	1.0	JELMORE	132		* L BROOKS	8.475	66	ксоок	5	
73	J WATSON	22		TJAMES	131		* S MARTINEZ	8.600	66	N BRADFORD	5	
73	R MAFFIN	22		E STOTT-ZAFIROPOULOS	130		• T SHARP	8.663	66	I PAUL	5	(
73	T GREEN	22		B RILEY	124		 L STOTT-ZAFIROPOULOS 		66	J GRAHAM	5	
73	R HUGHES	22	76	E WOODHOUSE	122		* Ca HOLLAND	8.913	76	A REES	4	
73	E STOTT-ZAFIROPOULOS	22		T GREEN	119		* R MAFFIN	8.988	76	J WATSON	4	
78	K ASHWORTH	21	78	S MARTINEZ	117		 N BRADFORD 	9.550	76	T SHARP	4	
8	H TAYLOR	21		J WATSON	113		* I BRADLEY	9.688	76	M WATTS	4	
8	S MARTINEZ	21		R MAFFIN	109		• J HAGUES	9.800		J LISTER	4	
И	S SLATER	20	81	S SLATER	108	81	 S ROYTHORNE 	10.000	76	B JEFFRIES	4	
31	T SHARP	20	81	B CARRINGTON	108		* A BRADFORD	10.775	76	E STOTT-ZAFIROPOULOS	4	
н_	S MAFFIN	20	83	JT HUGHES-DOWD	107	83	• T JAMES	10.863	76	L STOTT-ZAFIROPOULOS	4	
11	T JAMES	20	84	T SHARP	103	84	* E JACKSON	12.500	76	J ELMORE	4	
15	B RILEY	19		J GRATTON	103		• J PERRY	13.813	76	S ROYTHORNE	4	
15	E DOYLE	19	86	S MAFFIN	99	N/A	L CAPEWELL	2.438	76	E DOYLE	4	
17	B CARRINGTON	18	87	M WARREN	98	N/A	S GILLARD	2.725	87	A PANK	3	
38	R LEY	17		F McCANDLESS	96	N/A	M WARREN	2.817	87	C CLARK	3	
18	G CONNALLY	17	89	J GRAHAM	94	N/A	A WATHEY	3.545	87	R HUGHES	3	
8	J GRATTON	17	90	RLEY	92	N/A	K JACKSON	3.563	87	J PERRY	3	
И	A HARTLEY	15	90	J THOMPSON	92	N/A	T REES	3.667	87	J BLURTON	3	
н	J MOSEDALE	15	92	G CONNALLY	91	N/A	S TAGUE	3.813	92	C WOODCOCK	2	
И	M WARREN	15	93	A HARTLEY	83	N/A	A FEARN	3.850	92	Mat McNULTY	2	
4	C KAVANAGH	13	94	A WATHEY	72	N/A	E DOYLE	3.895		J MOSEDALE	2	
14	M WATTS	13	94	J MOSEDALE	72	N/A	N ZIMMERMANN	3.969	92	D SPENCER	2	
6	J DOBBINS	12	94	B JEFFRIES	72	N/A	R LEY	4.103	92	N ZIMMERMANN	2	
16	F McCANDLESS	12	97	M WATTS	69	N/A	C CLARK	4.179	92	A OXSPRING	2	
98	A PANK	11	98	I PAUL	68	N/A	D SPENCER	4.375	92	L BLAKE	2	
98	A WATHEY	11	99	C KAVANAGH	65	N/A	N BLACK	4.375	92	D JEFFRIES	2	(
98	N McDONALD	11	99	E DOYLE	65	N/A	M BUCKLEY	4.417	92	J GRATTON	2	

	JU						25 - AFTER			124		
	MEETINGS	Sheet 3 of	4 (N	ote: Highlighted Names RACES	are Curren	2025	Members, CS = Best Co DRIVER	nsecutive Res	its)	FINALS		
	ATTENDED			COMPLETED			RANKING	_		WON		
Pos		No	Pos	COMPANY OF THE OWNER WATER OF THE OWNER OF THE OWNER WATER OF THE OWNER		Pos	The second s	SCORE			No	17
-	S GILLARD	10	and the second second	D JEFFRIES	62	NA	M WESTON	4.438		F McCANDLESS	and the second s	1.5
						the state of the local diversion of the local		The second second			2	-
	A FEARN I MATTHEWS	10		A FEARN I MATTHEWS	61 61	N/A N/A	T KERR L BLAKE	4.458	92	I BRADLEY E PAUL	2	R
-	L HAWLEY	10			60		M YEOMANS	4,563	92			
				J DOBBINS		N/A N/A		and the second se	1000		2	
	D NEALE C WOODCOCK			A PANK N McDONALD	58 57	NA	I MATTHEWS J DOBBINS	5.075 5.083	92 92		2	
-	Mat McNULTY	, i		J BLURTON	56	N/A	N McDONALD	5.063	92	E WOODHOUSE	2	
	BJEFFRIES			Ca BLURTON	55	NA	A HARTLEY	5.212	92	L WHITTAKER	2	
	DJEFFRIES	- i		E PAUL	54	NA	BREES	5.350	109		1	
	I PAUL			N ZIMMERMANN	51	N/A	J MOSEDALE	5.462	109		1	
	E PAUL			S GILLARD	50	NA	Z BRAZELL	5.500	109			
	L WHITTAKER (26Nov24)	6		L HAWLEY	50	NA	L WHITTACKER	5,500	109		- 1	
13	M SEO			S LIVESEY	49	NA	MBLAKE	5.500	109	TREES		F.
	TI REES	ŝ		C BARTLETT	48	N/A	M WILLIS	5,750	109	R MAFFIN		F,
	C BARTLETT	ŝ		Mat McNULTY	47	NA	B CARRINGTON	5.847	109	TALLDREAD	-	
	Ca BLURTON			C WOODCOCK	46	NA	J McDONALD	6.458	109	and the second se	1	
13	J BLURTON		1000	DNEALE	44	NA	B JEFFRIES	6,472	109		- 1	
	A MILNER	7		C CLARK	41	NA	L BELL	6.550	109	the state of the s	- 1	
	A REES	ż		TI REES	40	N/A	D GEBAUERS	6.750	109		- 1	
	C CLARK	7		A REES	38	NA	DNEALE	7.083	109	A CONTRACTOR OF	- 1	ŀ
	N ZIMMERMANN	÷		J McDONALD	38	NA	L HAWLEY	7.083	109		1	
-	M BUCKLEY	7	1000	A MILNER	36	NA	D JEFFRIES	7,111	109		1	
	MHART	6		B REES	35	N/A	Mat MCNULTY	7,167	109		1	
	S LIVESEY	6		M BUCKLEY	33	N/A	C BARTLETT	7.344	109		- 1	
-	SM BLURTON	6		M HART	31	NA	J GRATTON	7.426	109	and the second state of th	1	l
	J McDONALD	6		A PARKIN	31	N/A	M WATTS	7.519	109		1	ł
	TKERR	6		SM BLURTON	31	N/A	C WOODCOCK	8.056	109		1	ľ
28	L BELL	5		L WHITTAKER	31	N/A	R FREEMAN	8.417	109	And the second	1	ľ
28	B REES	5	and the second	L PARKIN	30	N/A	H MOHAMMED	8.500	109	NUMBER OF STREET, N	1	ľ
28	L BLAKE	5		K JACKSON	29	N/A	G CONNALLY	8.588	109		1	ľ
28	A PARKIN	5		M WESTON	29	N/A	B RILEY	8.697	109		1	ľ
28	L PARKIN	5	130	R FREEMAN	29	N/A	A STOTT	8,750	109	S MARTINEZ	1	ľ
33	D SPENCER	4	133	L BELL	26	N/A	A MILNER	8.786	109	E DOYLE	1	l
33	M YEOMANS	4	133	M YEOMANS	26	N/A	M HART	9.417	109	M BLAKE	1	
33	M WILLIS	4	135	S TAGUE	24	N/A	Ca BLURTON	9.594				
33	S TAGUE	4	135	TKERR	24	N/A	J BLURTON	9.781				
33	K JACKSON	4	137	D SPENCER	23	N/A	A PANK	10.114				
33	L CAPEWELL	4	138	M WILLIS	20	N/A	T ALLOREAD	10.167				
33	M WESTON	4	138	L CAPEWELL	20	N/A	E GIBBS	10.417				
40	T REES	3	140	T REES	16	N/A	F McCANDLESS	10.558				
40	D ALLDREAD	3	140	T ALLOREAD	16	N/A	C KAVANAGH	10.692				
40	TALLOREAD	3	140	D GEBAUERS	16	N/A	TI REES	10.719				
40	D GEBAUERS	3	143	D ALLOREAD	15	N/A	D ALLOREAD	10.750				
40	E GIBBS	3	143	E GIBBS	15	N/A	A REES	10.786				
40	R FREEMAN	3	145	H MOHAMMED	14	N/A	SM BLURTON	10.833				
40	M BLAKE	3	146	L BLAKE	13	N/A	A PARKIN	11.300				
47	N BLACK	2	147	M BLAKE	12	N/A	E PAUL	11.806				
48	H MOHAMMED	1	148	N BLACK	10	N/A	L PARKIN	12.900				
48	Z BRAZELL (28Jan25)	4	149	Z BRAZELL	5	N/A	S LIVESEY	13.083				
48	A STOTT	1	149	A STOTT	5	N/A	I PAUL	13.667				

OR No CS Pos OR No CS 1 NND 61 1 2 NND 61 1 2 NND 61 1 2 NND 61 1 3 LL 4.6 (11) 5 ALL 2.3 (13) 1 N 2.3 (14) 1 N 2.3 (13) 1 N 2.3 (14) 1 N 2.3 (15) 1 N 2.3 (13) 1 N 2.3 (14) 1 N 2.3 (15) 1 ML 2.3 (11) 1 ML 2.3 1 1 M 2.3 1 1	JUNICR J SISMEY R LTHERLAND A TURNBULL	No CS								BL 5 MALL LAPS			
D B C <thc< th=""> <thc< th=""> <thc< th=""> <thc< th=""></thc<></thc<></thc<></thc<>	J SISMEY R LTHER A TURNB	3			L							12	
No CS 1 61 63 1 3 1 86 (11) 3 1 3 1 3 46 (10) 4 (10) 4 1 3 1 1 3 1 1 3 1 1 3 1	J SISMEY R LTTHERLAND A TURNBULL		Pos JUNIOR	NO CS	NUNUL SOL		2		ē.	1			NOININ
0 2 2 2 2 2 2 2 2 2 2 2 2 2 2 2 2 2 2 2	R LITHERLAND A TURNBULL	215 (14)		2	1 AHALL	49 (13)	-		-	9	63 (7)		1992 S SLATER
1 2 2 2 2 2 2 2 2 2 2 2 2 2	A TURNBULL		56 M WESTON	2	2 R LITHERLAND	46 (5)	2 R LITHERLAND	58 (8	WICK		1993	SINNIM W
000 000 000 000 000 000 000 000		100	M LITHER	2	3 J SISMEY	45 (6)	3 AHALL	45 (15	•		0 (16)	1994	W MINNIS (2)
5 5 5 5 5 5 5 5 5 5 5 5 5 5 5 5 5 5 5	J MELLOR			2		45 (5)	4 T CHADWICK		۲	J SISMEY 45		1995	AJ MCPEAKE
2000 42 (1) 2000 42 (1) 21 (1) 21 (1) 21 (1) 22 (1) 23 (1)	A HALL			2	5 T CHADWICK	44 (5)	5 A HUGHES		•			1996	AJ MCPEAKE (2)
2000 24 (12) 24 (12) 25 (12) 25 (12) 26 (12) 2	T CHADWICK	10.0		2	6 11 HUGHES-DOWD		6 AJ MCPEAKE	-	•			1661	C BRENTNALL
¥ ::	LOWITH	-	56 J THOMPSON	-		(d) 51	6 LSMITH	33 (18	•		1	1993	T PANK
8 8 6 6 8 8 1 8 8 8 8 8 8 8 8 8 8 8 8 8	SINNIN W			2			8 JU NUGHES-DOME	0 22 0	•	L BOWLES 33	E .	1988	C BOWLES
22 25 25 25 25 25 25 25 25 25 25 25 25 2	AJ MCPEAKE			-		(e) 14		30 (6)	•	DOWD			J HENRY
1 2 2 2 3 3 3 3 3 3 3 3 3 3 3 3 3 3 3 3	A HUGHES			-				3	2	A HUGHES 32			J HENRY (2)
22 23 33 28 33 28 33 29 33 29 33 29 33 29 33 20 30 20 30 20 20 20 20 20 20 20 20 20 20 20 20 20	J HENRY	110 (12)	69 R.LEY	-	11 AJ MCPEAKE	29 (6)	10 LBOWLES	29 (5	F	J PATEMAN 3'		2002	T CHADWICK
35 (8) 28 (1) 24 (1) 26 (3) 26 (3) 27 (3)	J PATEMAN	104 (6)	69 A HARTLEY	-	12 J HENRY	23 (4)	12 A TURNBULL	26 (4	F	A TURNBULL 31	1 (4)	2003	J SISMEY
29 (8) 28 (11) 24 (8) 20 (5) 16 (2)	T MEASHAM	(11) 26	69 J MOSEDALE	-	12 J PATEMAN	28 (4)	13 J HENRY	25 (5	=	M MINNIS 27		2004	J SISMEY (2)
28 (1) 24 (8) 16 (5)	C BRENTNALL	87 (5)		-		22 (6)		25 0	2		1	2005	T CHADWICK (2)
12 37 12 32 12 32 12 12 12 12 12 12 12 12 12 12 12 12 12	UNDURSERIES TOWN	The state		-		10 11		10 02	÷			2006	WARASHIN T
20 21 20 22	I BOWLES	1011 22				P.		100	t		Ľ		A HIGHES
16 (2)			3		8 F	31			1		P		
16 (2)	C BUTLES	8		-	23	а.		1	-				LIMIN
	F HOLMES	92 (S)		-		(e) 61		15 (0)	1			2003	L SMITH (2)
12 (4)	TPANK	51 (4)	J GRATTO	-				4	2				K LEVERS
C BOWLES 11 (3) 20	P CONNALLY	44 (3)			20 T PANK	12 (2)	19 Z ROYTHORNE	14 0(8	P CONNALLY 12		2011	J MELLOR
H SMITH 11 (4) 21	K LEVERS	42 (4)	69 S ROYTHORNE	-	21 FHOLMES	10	21 JLAWSON	13 (3)	8	T MEASHAM 12	2 (3)	2012	J MELLOR (2)
N GULL 9 (3) 22	Z ROYTHORNE	40 [2]		-	21 Z ROYTHORNE	10 (2)	22 P CONNALLY	10 1	2	H SMITH 1	2 (4)	2013	J PATEMAN
IN 2 ATM	NUXWOR	10 10		-		1.0		E	5	N GULL 10	6		AHAIL
	N GILL		so pulches		10	-			5				VALUE AND
					з.								
		(a) av	22 I DIEVENOUN		100	-			8				
Z ROYTHORNE 7 (2) 26	B ROY THORNE	24 (4)			26 J WOOHOUSE		25 JT HUGHES-DOME			WOODHOUSE			R LITHERLAND (2)
W000H0U9E 7 (2) 27	R REES	23 [2]			24 UT HUGHES-DOWD		27 P MARTIN	9		K ASHWORTH 5	3		A TURNBULL
HUGHESTOOND 7 28	K ASHWORTH	21 (5)			28 J STEVENSON	5 (2)	28 K ASHWORTH	5 (2)	27	B ROYTHORNE 5		2019	A TURNBULL (2)
B ROYTHORNE 6 29	L TURNBULL	15 (2)			28 RREES	5	28 J LISTER	. 9	29 M	M WARREN 4		2020	VIN
5 (2)	KAU	16 (5)				(2) 5	28 FHOLMES	5		J USTER 4		2021	2021 H SMITH
	1116750	10 11			1.00		28 E WOOHOHSE	6 To	2	C UAVENPORT		6606	I ROWLES
10	CRULOCK				8 10	100. 5	8		-	S SLATER	ē		L BOWLES (2)
	M WASSEN				e -		1		1				
								3	;		l		the summer of the
C BULLOCK 3 34	S GILLARD	12 (5)			100	4		14 N 8	\$	KAU 2	E)		
M WARREN 3 3	J WOODHOUSE	12 41						3		C BULLOCK 2			
J USTER 3 (2) 34	JT HUGHES-DOWD :	12 21			33 B ROYTHORNE		35 M WARREN	8		L BLAKE 2			
LTURNBULL 3 37	C DAVENPORT	10			37 S SLATER	3 (2)	35 M BUCKLEY	\$		P MARTIN 2			
J STEVENSON 2 37	G HADDON	9			37 K SCHOFIELD	:	38 S SLATER	2		F HOLMES 2			
RREES 2 37	P MARTIN	10 (2)			37 LTURNBULL	3 (2)		2		G REYES-ENGLAND 2			
AMD 2	S SIATER	141 B				- 6		6		STEVENBOW S			l
				Ī	8 0		112.4	101	(l	l	
								*	(l	
2	K COOK	8 (0)		Ì		2		2		S GILLARD 1		ļ	
C DAVENPORT 1 43	J STEVENSON	•			40 P MARTIN	2		-		K SCHOFIELD			
KAU 1 43	Ca HOLLAND				40 GREYES-ENGLAND	2	43 J BULLOCK		42 G	6 HADDON 1			
	D RARKER			Ī	2	0. 6		•		I STEVENSON	L		
												l	
												l	
-	R NUGHES					-				UNITARY A			
P MARTIN 1 45	B BROOKS				45 J BULLOCK	(1) (1)	43 K JACKSON	-		C CLARK 1		ļ	
B JEFFRIES 1 49	K SCHOFIELD	3 (2)			45 STAGUE	1	43 M BRADLEY	•	42 R	R REES 1			
M LITHERLAND 1 49	M MCNILTY				45 LCAPEWELL	-	43 J ELMORE	•	42 K	K COOK			
-	K JACKSON	-						-	42 8	S TAGUE			
NS MORN	A WATHEY			Ī				-	× 24	K JACKSON			
	A CHATTLE							•		VINTRA V			
						-					l	l	
				I								l	
	UTAUL	1				-						l	
8	J WATSON	~			48-1 STEVENSON	1			× 24	42 A CHATTLE 1		ļ	
99	S SCHULE	2							42 M	42 M BRADLEY 1			
95	E HENRY	2							42 N	M LITHERLAND 1			
	A BUILDOCK	•		Ī					1 67	42 I TURNEULL 4			
	ES O TACILE	P		Ī					1		l		
8	20 3 IMUUE	2 10			Provension of the second s				2				

			Ad	ults			
	Manua	Qualifying	F1	GC	F1	GC	Tota
Pos	Name	Qualifying	Fastest Laps	Fastest Laps	Race Laps	Race Laps	Tota
1	L Pateman	35	46	60	28	48	217
2	S Goodlip	27	43	10	35	19	134
3	A Smith	45	10	34	13	31	133
4	N Sismey	16	7	12	15	16	66
5	J Sismey	15	7	8	13	12	55
6	M Chadwick	12			8	9	29
7	P Rees	4	3		11	3	21
8	W Lander	8	5	3	6		22
9	A McPeake	4	3	5	7		19
10	J Tague	4	3	2	2	5	16
11	J Lymer	4	2	1	2	1	10
12	T Baldock	3	1	1	1	2	8
13	D Garbett	1	1	1	3	1	7
14	L Smith	2	1	3			6
15	A Turnbull		2		3		5
15	C Roythorne		2	2		1	5
17	J Neale				2	1	3
17	S Anand	1	-	-	1	1	3
17	T Chadwick		1		2		3
17	J Lamb	1		1	1		3
17	C Bowles	2	1				3
22	M Allsopp				2		2
22	S Lander			1	1		2
24	JJ Hughes-Dowd	1		-	1		1
24	G Peach		1				1
24	D McPeake		1	·			1
24	J Roythorne				1		1
24	S Smith				1		i
24	S Pank	-		-	1		i
24	D Hughes-Dowd	1		-	The subscription of the local division of the local division of the local division of the local division of the		1
24	M Graham						1
	Total	184	140	144	160	150	778

	Outr	ight Track	Record H	lolders Aft	er DHORO	724	
			Jun	iors			
Pos	Name	Qualifying	F1	GC	F1	GC	Total
				Fastest Laps		Race Laps	
1	A Turnbull	31	21	16	33	17	118
2	R Litherland	24	20	26	13	28	111
3	J Sismey	15	15	12	11	17	70
4	A Hall	12	8	6	13	11	50
5	T Chadwick	7	6	10	7	19	49
6	JJ Hughes-Dowd	20	11	4	11	2	48
7	AJ McPeake	10	9	4	9	4	36
8	L Bowles	11	3	5	2	8	29
9	T Measham	6	4	1	13	3	27
9	J Henry	2	9	5	9	2	27
11	J Mellor	10	4	4	2	4	24
11	H Smith	7	5	5	3	4	24
13	M Minnis	6	2	4	2	5	19
14	Z Roythorne	2	2	6		8	18
15	J Pateman	4	4	5	1	3	17
16	B Roythorne	1	1	6		2	10
17	F Holmes	1	3	2	3		9
17	C Brentnall		2	3		4	9
19	A Hughes	2	1	5			8
19	L Smith		4		4		8
21	J Woodhouse	4	1	1			7
21	J Lawson	2		1	2	2	7
21	JT Hughes-Dowd	3		2		2	7
24	T Pank		1	3	2		6
24	C Bowles	2	1		1	2	6
24	E Woodhouse	2	1	2	1		6
27	P Connally		1	3			4
27	R Rees	1	1	1		1	4
27	K Ashworth	1	1	1		1	4
27	L Turnbull	1	1		2		4
31	K Levers		1		1	1	3
32	P Martin		1		1		2
32	N Gull		1		1		2
34	Ca Holland			1			1
34	E Henry		1				1
34	C Clark					1	1
34	K Ali				1		1
34	B Brooks				1		1
34	J Elmore		1				1
34	S Roythorne	· · · · · · · · · · · · · · · · · · ·		1			1
34	A Hartley			1			1
	Total	187	147	146	150	151	781
	Note: Some Rec	ords Can Be Hel	d By More Than	One Member - H	ighlighted Name	s 2025 Members	

DHORC Statistics 2025

					Concernance of the second			
Poles	Adı	-	يا حد م	Jun	-		Poles	
Records	Name	Total	2025	Name	Total	2025		
All Time	L Pateman	132	1	JJ Hughes-Dowd	35	4	All Time	
L Pateman 132		103		J Woodhouse	7		R Litherland	61
Season	N Sismey	86		JT Hughes-Dowd	7	1	Season	
A Smith 18	A Smith	81	3	E Woodhouse	2		L Smith	21
	P Rees	21		T Stevenson	1		JJ Hughes-Dowd	21
	L Smith	7		Contrast Disconstructures.				
	C Bowles	3	1					
	R Litherland	2						_
	D Hughes-Dowd	1			_			
Race Wins	Adı	ult		Jun	ior		Race Wins	
Records	Name	Total	2025	Name	Total	2025	Records	
All Time	L Pateman	124		JJ Hughes-Dowd	38	5	All Time	
L Pateman 124		100	1	J Woodhouse	6		A Hall	49
Season	N Sismey	86		JT Hughes-Dowd	6		Season	
W Lander 16	A Smith	69	1	E Woodhouse	2		JJ Hughes-Dowd	23
	P Rees	34		T Stevenson	1			
	L Smith	4						
	C Bowles	4	2					
a second a s	R Litherland		1					
Fast Laps	Adı	ult		Jun	ior		Fast Laps	
Records	Name	Total	2025	Name	Total	20 5	Records	
All Time	L Pateman	291	2	JJ Hughes-Dowd	32	4	All Time	
L Pateman 291	A Smith	81	2	JT Hughes-Dowd	7	1	J Sismey	59
Season	S Goodlip	73		E Woodhouse	5		Season	
L Pateman 19	N Sismey	51		J Woodhouse	4		JJ Hughes-Dowd	22
A Smith 19	P Rees	14		T Stevenson	1			
	L Smith	7						_
	C Bowles	5	1					
	M Graham	1						
	R Litherland	1						
Race Laps	Adı	ult		Jun			Race Laps	
Records	Name	Total	2025	Name	Total	2025	Records	
All Time	L Pateman	192		JJ Hughes-Dowd	33	4	All Time	
L Pateman 192		91		JT Hughes-Dowd	7	1	R Litherland	63
Season	A Smith	86	3	J Woodhouse	6		Season	
A Smith 17	S Goodlip	84	1	T Stevenson	2		A Hall	22
	P Rees	28		E Woodhouse	2			
	L Smith	10						
	C Bowles	3	1					

			S	rrent N	le	Current Members Be	est Ev	/er	- Posit	i	est Ever Position Records after DHORC 724	s a	ftei	r DHG	R	C 724			
	•	Qualifying				Final	Positior				Faste	st La				Race	e Laps		
Pos	Adult	DHORC	Gap	Date	Pos	Adult	DHORC	Gap	Date	8	Adult	DHORC	Gap	Date	Po	Addit	DHORC	Gap	Date
-	L Pateman	724	•	18-Feb-25	۲	C Bowles	724	0	18-Feb-25	-	L Pateman	724	•	18-Feb-2	-	C Bowles	724	•	18-Feb-25
۲	A Smith	723	-	18-Feb-25	۲	R Litherland	723	٢	18-Feb-25	÷	A Smith	723	٢	18-Feb-2	1	A Smith	723	-	18-Feb-25
۲	C Bowles	720	4	07-Jan-25	-	S Goodlip	722	2	28-Jan-25	F	C Bowles	722	2	28-Jan-25	1	S Goodlip	720	4	07-Jan-24
۲	S Goodlip	719	9	10-Dec-24	-	A Smith	721	3	07-Jan-25	-	S Goodlip	212	7	26-Nov-24	-	P Rees	314	8	26-Nov-24
٠	L Smith	718	9	10-Dec-24	-	P Rees	716		26-Nov-24	-	R Litherland	604	15	24-Sep-24	-	L Pateman	703	21	23-Jul-24
-	P Rees	708	16	24-Sep-24	-	L Pateman	703	21	23-Jul-24	-	M Graham	703	21	23-Jul-24	-	JJ Hughes-Dowd	702	22	23-Jul-24
۲	R Litherland	705	19	23-Jul-24	-	JJ Hughes-Dowd		22	23-Jul-24	-	P Rees	694	30	14-May-24	-	N Sismey	673	51	25-Jul-23
1	D Hughes-Dowd	703	21	23-Jul-24	۲	N Sismey		51	25-Jul-23	F	N Sismey	672	52	25-Jul-23	-	L Smith	579	145	04-Sep-18
-	JJ Hughes-Dowd	969	28	04-Jun-24	۲	L Smith		158	24-Feb-18	÷	L Smith	165	133	23-Feb-19	9 2	R Litherland	624	100	28-Sep-21
F	N Sismey	672	52	25-Jul-23	3	D Latham	704	20	23-Jul-24	2	D Hughes-Dowd	702	22	23-Jul-24	3	D Latham	704	20	23-Jul-24
2	A Woodhouse	674	50	25-Jul-23	3	JT Hughes-Dowd		22	23-Jul-24		L Blacker	691	33	09-Apr-24	3	JT Hughes-Dowd	702	22	23-Jul-24
3	D Latham	704	20	23-Jul-24	3	L Blacker		51	25-Jul-23	4	S Gray	705	19	23-Jul-24	3	L Blacker	674	50	25-Jul-23
4	S Gray	202	19	23-Jul-24	3	A Woodhouse		52	25-Jul-23	4	M Dutson	702	22	23-Jul-24	3	A Woodhouse	672	52	25-Jul-23
4	A Stevenson	703	21	23-Jul-24	3	D Tumbull		197	13-Sep-16	4	D Latham	200	24	16-Jul-24	4	M Graham	702	22	23-Jul-24
4	JT Hughes-Dowd	702	22	23-Jul-24	4	M Graham		22	23-Jul-24	4	D Tumbull	564	160	24-Feb-18	4	S Gray	672	52	25-Jul-23
4	D Tumbull	658	99	13-Dec-22	4	S Gray		52	25-Jul-23	5	JT Hughes-Dowd	569	29	14-May-24	2	D Tumbull	965	128	09-Apr-19
4	L Blacker	650	74	27-Sep-22	9	D Hughes-Dowd	602	15	24-Sep-24	9	A Woodhouse	674	20	25-Jul-23	8	D Hughes-Dowd	60.4	15	24-Sep-24
9	M Dutson	669	25	25-Jun-24	9	M Dutson	669	25	25-Jun-24	9	A Stevenson	703	21	23-Jul-24	1	A Stevenson	702	22	23-Jul-24
80	M Graham	069	34	09-Apr-24	7	A Stevenson	702	22	23-Jul-24	9	JJ Hughes-Dowd	670	z	18-Jul-23	80	M Dutson	647	11	09-Aug-22
10	S Whiitaker	212	1	26-Nov-24	12	N Јаггаш	724	0	18-Feb-25	12	S Whiitaker	111	1	10-Dec-24	4 13	K Spink	724	0	18-Feb-25
12	N Jarram	723	ł	18-Feb-25	13	K Spink	724	0	18-Feb-25	14	K Spink	724	•	18-Feb-25	14	I S Whiitaker	2112	1	26-Nov-24
16	K Spink	724	•	18-Feb-25	13	M Blake	722	2	28-Jan-25	16	M Blake	722	2	28-Jan-25	5 15	5 N Jarram	723	-	18-Feb-25
17	M Blake	724	0	18-Feb-25	13	C Blake	720	4	07-Jan-25	17	J Wardle	723	Ŧ	18-Feb-25	5 16	G Reynold	723	F	18-Feb-25
17	G Reynold	723	-	18-Feb-25	15	G Reynold	723	1	18-Feb-25	17	C Blake	721	e	07-Jan-25	17	C Blake	721	9	07-Jan-25
17	C Blake	721	3	07-Jan-25	16	S Whiitaker	716	80	26-Nov-24	18	N Jarram	724	•	18-Feb-25	5 18	3 M Blake	724	•	28-Jan-25
19	J Wardle	723	-	18-Feb-25	17	J Wardle	724	•	18-Feb-25	18	G Reynold	723	-	18-Feb-2	5 20) J Wardle	723	-	18-Feb-25
8	Junior	DHORC	Gap	Dete	Pos	Junior	DHORC	Gap	Date	a.	Junior	DHORC	Gap	Date	å	Junior	DHORC	Gap	Date
-	JJ Hughes-Dowd		•	18-Feb-25	-	JJ Hughes-Dowd	724	•	18-Feb-25	-	JJ Hughes-Dowd	724	•	18-Feb-25	5 1	JJ Hughes-Dowd	724	•	18-Feb-25
۲	JT Hughes-Dowd		3	07-Jan-24	۲	JT Hughes-Dowd	717	7	26-Nov-24	-	JT Hughes-Dowd	721	3	07-Jan-25	1	JT Hughes-Dowd	721	3	07-Jan-25
F.	J Woodhouse	716	8	26-Nov-24	۲	J Woodhouse	707	17	06-Aug-24	Ŧ	J Woodhouse	707	17	06-Aug-2	1	J Woodhouse	707	17	06-Aug-24
-	T Stevenson	669	25	25-Jun-24	٢	E Woodhouse	705	19	23-Jul-24	-	E Woodhouse	705	19	23-Jul-24	-	E Woodhouse	705	19	23-Jul-24
F	E Woodhouse	674	50	25-Jul-23	۲	T Stevenson	703	21	23-Jul-24	F	T Stevenson	703	21	23-Jul-24	-	T Stevenson	703	21	23-Jul-24
2	J Graham	969	28	04-Jun-24	2	J Graham	697	27	04-Jun-24	2	J Graham	969	28	04-Jun-2	4 3	L Whittaker	724	•	18-Feb-25
3	L Whittaker	716	8	26-Nov-24	4	M Blake	723	-	18-Feb-25	4	M Blake	722	2	28-Jan-25	5 4	J Graham	969	28	04-Jun-24
4	M Blake	724	•	18-Feb-25	4	L Whittaker	716	8	26-Nov-24	5	L Whittaker	61.2	5	10-Dec-2-	s 1	M Blake	723	-	18-Feb-25

6 Z Braz

Z Braz

	Distance Cove	red In	DHOR	Club Ch	ampionshi	ip <mark>202</mark>	5
Pos	Competitor	Class	Laps	Feet	Feet / Race	Miles	Races
1	R Litherland	Α	437.9	44,424	2,338	8.4	19
2	C Bowles	Α	428.6	43,684	2,427	8.3	18
3	A Smith	Α	421.0	43,056	2,533	8.2	17
4	L Blacker	Α	401.0	40,858	1,946	7.7	21
5	N Sismey	Α	388.1	39,700	2,206	7.5	18
6	D Turnbull	Α	363.5	36,985	2,055	7.0	18
7	L Pateman	Α	355.9	36,406	2,142	6.9	17
8	D Latham	Α	347.1	35,276	1,960	6.7	18
9	JJ Hughes-Dowd	J	343.9	35,203	2,071	6.7	17
10	A Stevenson	Α	332.6	33,799	1,878	6.4	18
11	S Goodlip	Α	318.2	33,454	2,390	6.3	14
12	JT Hughes-Dowd	J	312.6	31,914	1,773	6.0	18
13	A Woodhouse	Α	300.9	30,571	1,911	5.8	16
14	D Hughes-Dowd	Α	289.1	29,753	1,860	5.6	16
15	P Rees	Α	288.9	28,256	2,174	5.4	13
16	L Smith	Α	254.8	26,831	1,917	5.1	14
17	L Whittaker	J	247.2	25,241	1,328	4.8	19
18	C Blake	Α	233.9	23,873	1,404	4.5	17
19	M Graham	Α	203.6	21,637	1,803	4.1	12
20	J Woodhouse	J	214.9	20,983	1,749	4.0	12
21	J Graham	J	183.2	19,321	1,610	3.7	12
22	T Stevenson	J	178.5	18,969	1,581	3.6	12
23	S Whittaker	Α	182.5	18,928	1,721	3.6	11
24	S Gray	Α	181.5	18,862	1,715	3.6	11
25	M Dutson	Α	168.0	17,753	1,614	3.4	11
26	M Blake	J	154.1	15,839	1,320	3.0	12
27	K Spink	Α	117.4	11,270	1,610	2.1	7
28	G Reynold	Α	109.7	10,531	1,504	2.0	7
29	N Jarram	Α	99.1	9,514	1,586	1.8	6
30	Z Brazell	J	71.3	8,128	1,626	1.5	5
31	E Woodhouse	J	70.3	8,014	1,603	1.5	5
32	J Wardle	Α	79.3	7,613	1,269	1.4	6
33	M Blake	Α	51.1	5,341	1,335	1.0	4
34	JJ Hughes-Dowd	Α	22.7	2,179	2,179	0.4	1
35	JT Hughes-Dowd	Α	19.4	1,862	1,862	0.4	1
Pos	Competitor	Class	8,171.8	836,029.2	1,828.4	158.3	443



Where Do We Race Next? What Are The Records? Who Has Been On The Podium?

Circuit History

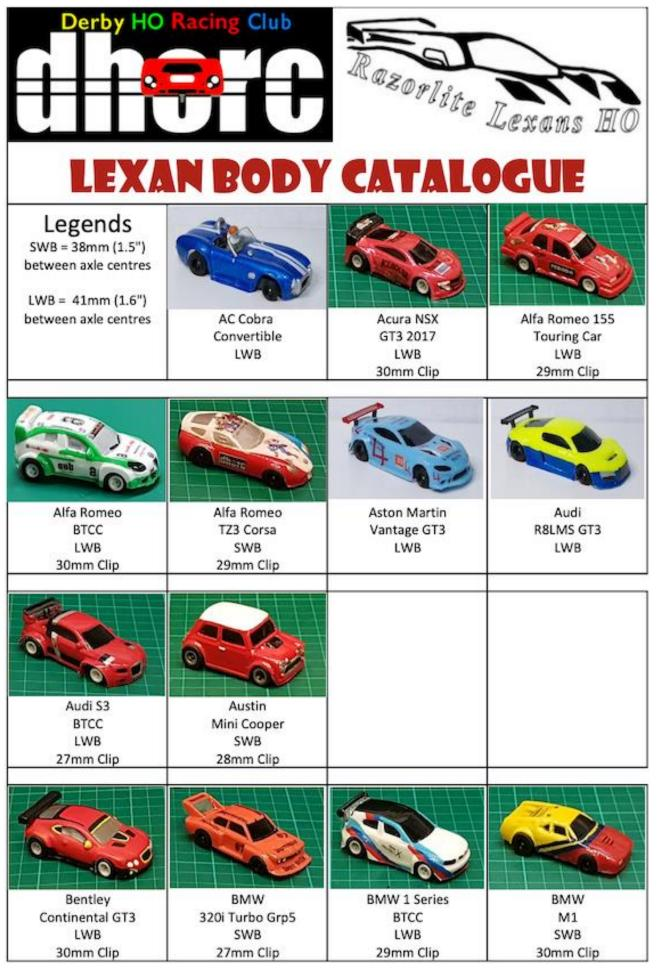
Circuit de Monaco is a 3.337 km (2.074 mi) street circuit laid out on the city streets of Monte Carlo and La Condamine around the harbour of the Principality of Monaco. It is commonly, and even officially, referred to as "Monte Carlo" because it is largely inside the Monte Carlo neighbourhood of Monaco.

The circuit is annually used on three weekends in April–May for Formula One Monaco Grand Prix, Formula E Monaco ePrix and Historic Grand Prix of Monaco. Formula One's respective feeder series over the years – Formula 3000, GP2 Series and today the Formula 2 championship and Porsche Supercup – also visit the circuit concurrently with Formula One. The Monaco Grand Prix is one of the three events victories in which count towards the Triple Crown of Motorsport.

Round 6				ico (Monte C	arioj	Round
				Previous Results		
	Adul			1st	2nd	3rd
DHORC 11	30-Mar	1993	111'2"	S Revitt	J Neale	P Foxley
DHORC 12	20-Apr	1993	111'2"	N Sismey	J Neale	S Revitt
DHORC 13	11-May	1993	111'2"	N Sismey	J Neale	A Smith
DHORC 14	01-Jun	1993	111'2"	N Sismey	J Neale	J Tague
DHORC 75	28-Jan	1997	111'2"	S Goodlip	N Sismey	M Chadwick
DHORC 95	27-Jan	1998	111'2"	N Sismey	J Tague	M Chadwick
DHORC 115	26-Jan	1999	111'2"	N Sismey	M Chadwick	S Goodlip
DHORC 135	25-Jan	2000	111'2"	M Chadwick	A McPeake	T Dingley
DHORC 242	11-Jan	2005	111'2"	M Chadwick	L Pateman	N Sismey
DHORC 303	09-Oct	2007	104'10"	W Lander	N Sismey	P Rees
DHORC 338 DHORC 390	12-May	2009	104'10"	N Sismey	J Sismey	A McPeake
DHORC 390	10-May	2011	93'4"	M Allsopp	S Anand	P Rees
DHORC 442	07-May	2013	93'4"	N Sismey	J Sismey	L Pateman
DHORC 530	18-Oct	2016	106'3"	P Rees	S Goodlip	A Davies
DHORC 597 DHORC 663	30-Apr	2019	106'3"	A Smith	N Sismey	D Garbett
DHURC 663	14-Mar	2023	106'3"	S Goodlip	N Sismey	A Smith
DHORC 677	12-Sep	2023	106'3"	S Goodlip	N Sismey	L Pateman
DHORC 725 F1		2025	108'8"			
DHORC 726 GI	The second second	2025	108'8"			
	Junio			1st	2nd	3rd
DHORC 11	30-Mar	1993	111'2"	M Minnis	AJ McPeake	S Slater
DHORC 12	20-Apr	1993	111'2"	M Minnis	AJ McPeake	K Schofield
DHORC 13	11-May	1993	111'2"	M Minnis	AJ McPeake	K Schofield
DHORC 14	01-Jun	1993	111'2"	M Minnis	AJ McPeake	S Slater
DHORC 75	28-Jan	1997	111'2"	C Bowles	T Pank	C Brentnall
DHORC 95	27-Jan	1998	111'2"	T Pank	T Sharp	C Bowles
DHORC 115	26-Jan	1999	111'2"	C Bowles	C Brentnall	T Pank
DHORC 135	25-Jan	2000	111'2"	E Henry	M McNulty	J Henry
DHORC 242	11-Jan	2005	111'2"	T Chadwick	J Sismey	K Ali
DHORC 303	09-Oct	2007	104'10"	A Hughes	C Bullock	L Smith
DHORC 338	12-May	2009	104'10"	L Smith	K Levers	L Capewell
DHORC 390	10-May	2011	93'4"	J Mellor	K Levers	
DHORC 442	07-May	2013	93'4"	J Pateman	J Lister	A Hall
DHORC 530	18-Oct	2016	106'3"	F Holmes	R Litherland	G Reyes-England
DHORC 597 DHORC 663	30-Apr	2019	106'3"	A Turnbull	L Turnbull	J Martinez
DHORC 663	14-Mar	2023	106'3"	JJ Hughes-Dowd	J Lawson	L Bowles
DHORC 677	12-Sep	2023	106'3"	JJ Hughes-Dowd	L Bowles	J Lawson
DHORC 725 F1	11-Mar	2025	108'8"			
DHORC 726 G	11-Mar	2025	108'8"			
	ircuit R	ecords			ap Length 108' 8"	
Qualifying		TBA				
	Pastest	Laps		C D		
F1		TBA	<u> </u>	9 6		
GC		TBA		0	GRANDPRIX	100
	Recel	105			0 ^{108'8"}	
F1		TBA				0,0
GC	-	TBA		O Power Inputs	V	
	Final P					
5.0 Points	J Levers		10May1		0.0	
			DH	ORC 725 & 7	20	
				Page 60		



https://dhorc.co.uk/wp-content/uploads/2025/01/DHORC-Rules-Regs-2025.pdf



BMW M3 GT2 LWB 27mm Clip	BMW Z4 GT3 LWB	BMW Z8 Convertible LWB 30mm Clip	Bugatti EB110 SWB 32mm Clip
Bugatti Veyron LWB 31mm Clip			
Chevrolet Nastruck LWB 30mm Clip	Chevron B19 SWB or LWB 29mm Clip	Corvette C5r GT SWB 30mm Clip	Corvette C7r GT 2017 LWB 31mm Clip
Corvette C8r GT3 LWB	Corvette Daytona Prototype SWB 30mm Clip	Corvette 1969 Stingray SWB 30mm Clip	
Datsun 240Z SWB 27mm Clip	Datsun Fairlady 2000 LWB 26mm Clip	Dodge Challenger LWB 31mm Clip	

Ferrari 250 gt Berlinetta Lusso	Ferrari 250 GTO	Ferrari 308 GTb	Ferrari 365 GTb Daytona
SWB	LWB	LWB	SWB
30mm Clip	29mm Clip	28mm Clip	28mm Clip
Ferrari	Ferrari	Ferrari	Ferrari
488 Gte LWB	512 LM SWB or LWB	575 GTc LWB	612 Can-Am SWB
29mm Clip	29mm Clip	30mm Clip	32mm Clip
Ferrari F40 SWB 32mm Clip	Ferrari Testarossa SWB 32mm Clip	Ford Capri SWB 30mm Clip	Ford Escort SWB 29mm Clip
Ford Custom Van LWB 30mm Clip	Ford Focus RS BTCC LWB 29mm Clip	Ford 2006 GT LWB 29mm Clip	Ford 2016 GT LWB Body Pins Only
Ford GT40 SWB 29mm Clip	Ford 2005 Mustang LWB 27mm Clip		

Honda Civic BTCC LWB 28mm Clip	Honda Integra LWB 28mm Clip	Honda S2000 SWB 26mm Clip	
Jaguar	Jaguar	Jaguar	Jaguar
D Type LWB 30mm Clip	XJ 220 LWB 32mm Clip	XJR 5 (Grp 44) SWB 32mm Clip	XJR 9 (Grp C) SWB or LWB 33mm Clip
Jaguar XKR GT3 LWB 30mm Clip			Koenigsegg CCX LWB 30mm Clip
Lamborghini Contach SWB 29mm Clip	Lamborghini Huracan GT3 LWB 32mm Clip	Lamborghini Miura Concept LWB 30mm Clip	Lamborghini Miura Jota SWB 28mm Clip
Lancia LC2 SWB 31mm Clip	Lotus Elise LWB 27mm Clip Page	Lotus Espirit LWB	Lotus Europa LWB 31mm Clip

Matchbox Hi-Tailer LWB 33mm Clip	Mazda 787b (Grp C) LWB 30mm Clip	Mazda RX7 SWB 27mm Clip	McLaren F1 GTr LWB
McLaren MP4 12C GT3	Mercedes Gullwing 300SL	Mercedes 300SLR	Mercedes CLK GTB
LWB 28mm Clip	SWB	LWB	LWB 30mm Clip
Mercedes DTM Car LWB 30mm Clip	MG 6GT BTCC LWB 28mm Clip	Mini Mini Cooper LWB 27mm Clip	Morris Minor LWB 27mm Clip
Mustang 1967 GT 500 SWB 30mm Clip	Mustang Mach 1 SWB 30mm Clip		
Nascar SWB 32mm Clip	Nissan 300ZX SWB 31mm Clip Page	Nissan March 86G Gtp SWB or LWB 30mm Clip	Nissan R390 GT LWB 32mm Clip

10 10 10 m			6.2
	1 Tox	17-03	
Nissan 1989 R89C	Nissan 1977 Skyline GT-R	Nissan R32 Skyline	Nissan Grp C
LWB	LWB	SWB	SWB
32mm Clip	27mm Clip	30mm Clip	32mm Clip
0 30		and the	
0.		ALL ON	
Pagini	Pagini	Panoz	Peugeot
Huayra LWB	Zonda C12 LWB	1999 LMP-1 LWB	905 Grp C SWB or LWB
29mm Clip	30mm Clip	32mm Clip	31mm Clip
25mm cup	- Senim cup	92mm enp	o znimi city
	RALI		
	In SUIS N		
Pontiac 1977 Firebird	Porsche 908	Porsche 910	Porsche 911 GT3
LWB	SWB	LWB	SWB
30mm Clip	29mm Clip	32mm Clip	27mm Clip
A TA SOL	0.4		
March 1			21 (1)
Porsche	Porsche	Porsche	Porsche
911 Turbo RSR GT3	917	934 Turbo RSR	935 Turbo
LWB	SWB or LWB	SWB	SWB
28mm Clip	31mm Clip	26mm Clip	28mm Clip
		61.10	
	No		
Porsche	Porsche	Porsche	
956 Grp C SWB	959 SWB	962 Grp C LWB	
31mm Clip	29mm Clip	32mm Clip	
		4	

			and a
Renault Clio Cup Car LWB	Renault Clio V6 LWB	Renault Megane Trophy LWB	Renault RS01 GT LWB
30mm Clip	29mm Clip	30mm Clip	28mm Clip
Saleen	Sauber Mercedes	Shadow	Shelby
S7 LWB	C11 Grp C SWB or LWB	MK 11a LWB	Cobra Daytona Coupe SWB
	32mm Clip	31mm Clip	31mm Clip
Subaru Levorg BTCC LWB 28mm Clip		1 .	
Toyota 88C-V Grp C	Toyota GT-One	Triumph TR7	TVR Sagaris
SWB or LWB	LWB	LWB	LWB
32mm Clip		28mm Clip	
			States of the second se
Wiesmann			Zakspeed
GT MF5 SWB or LWB			Grp 5 Capri SWB or LWB
			SVVD OF LVVD



Great Northern Classics 274 – 278 Osmaston Road Derby DE24 8AE Nick Sismey <u>sismey@hotmail.co.uk</u> 07984339192